



2013 Edition Larry Neily



Published by Rolling Cloud Editions, Box 293, 483 Main Street, Lawrencetown, Annapolis County, NS BOS 1M0

> Copyright © Larry Neily July 2013

CANADIAN LISTERS' CORNER

2013 Edition (lists to Dec. 31, 2012)

Table of Contents

| Introduction | 1 |
|---------------------------|----|
| Compiler | 2 |
| Cover Photo | 2 |
| Milestones | 3 |
| Lifelists | 5 |
| Year Lists | 22 |
| Day Lists | 31 |
| Winter Lifelists | 33 |
| Single Winter Lists | 39 |
| Local Lifelists | 42 |
| Local Year Lists | 61 |
| Local Day Lists | 68 |
| Local Winter Lifelists | 69 |
| Local Single Winter Lists | 72 |
| Yearly Summary | 73 |
| News & Views | 74 |
| In Memoriam | 81 |



Harlequin Duck flock in the nearshore at Port George, NS on Dec. 20, 2012 (zoom of flock below)



CANADIAN LISTERS' CORNER

2013 Edition (lists to Dec. 31, 2012)

The 2013 edition of *Canadian Listers' Corner* (CLC) is now complete. Again this year it is delivered as a PDF format file. As with last year's issue you will be able to print your own copy, as some may; or just view it on screen, as most will. Though not as late as last year's, it is still later than one could hope. My apologies again to all.

After driving down the east coast to south Florida, and through northern Texas to Arizona, we spent three months this winter in Arizona, enjoying the warm weather and sunshine and beginning to get our house there in order. This year, part of the lateness of this report can be attributed to our prolonged drive from Arizona back to Nova Scotia. From Apr. 19 to May 26, we visited Yuma, the Salton Sea, San Diego, Ventura, Santa Cruz Island, Yosemite National Park, San Francisco, Big Sur, the redwood forest, Mount Rainier, the Olympic Peninsula, Victoria, Vancouver, Okanagan Valley, the Rockies, the southern Prairies and Ottawa.

As in past years, I spent a great deal of time trying to get everyone's totals included. It is never possible, of course, and at some point the Law of Diminishing Returns sets in. Usually well after that point I begin the time-consuming process of compiling. This year that did not happen until well after our return to Nova Scotia. Many things inevitably have had a higher priority.

Again I thank all of you who took the time to articulate your appreciation of my efforts in producing this publication. Though it is done out of love, I am grateful for your support, however it is expressed.

There were five new listers (Brian Elder, Calgary AB; Steve Knight, St. Albert AB; David Seeler, Charlottetown PE; Joshua Vandermeulen, Guelph ON; and Ray Woods, Calgary AB). Welcome to all our new folk. It is especially gratifying to finally have a resident PEI birder on the rolls again.

And welcome back to returned members! Returnees include: Jim Burk, Keith Burk, Carlo Giovanella, Burke Korol, Harv Lane, Benoit Lanteigne, Rosita Lanteigne, Jude Larocque, Fulton Lavender, Mike Newey, Sylvie Newey, Juliette Pellerin, Bernie Spitman, Prue Spitman, Guy Zenaitis and John Zoch. Some were absent only a year, while Harv Lane was lost to us since 2006.

We have 90 (+12) current listers submitting and we are also carrying forward totals from 49 past listers. These are those who've not updated their totals: for last year (8), the last two years (7), the last three years (8), the last 4 years (5), the last five years (3), and older (14). A few significant lists from deceased CLCers are also kept. While a few of our lost members are still readers who haven't caught up with their data entry or had little to report; many are past members who we still hope will rejoin (especially the more recent departees). All told, there are lists from 139 (+1) birders in this issue. For more details see the Yearly Summary on page 73.

There were eight 2011 listers who did not make submissions in 2012. They were Mabel McIntosh, Ron Rideout, Brent Schmor, Carolynn Schmor, Robert Tymstra, Rick Tyson, Wayne Weber and Allen Woodliffe. Though I do get brief notes from some of you, which I always

appreciate, I do not often hear when people move, have health issues or some other life changing event which prevents them from submitting lists or influences them not to do so; or if they have simply moved on to other things. So if you know of CLCers who have lost touch, but still may be interested, let me know or encourage them to contact me.

I value any suggestions for improvement to either the publication or the website. It is important to note here that any shortcomings related to this issue or in the website are totally my responsibility. So please, if you see errors or omissions, let me know. Thanks to everyone who helped to spread the word about CLC! Please continue to tell any of your listing friends about it and show them the publication and website. Word-of-mouth is still probably the best way to interest new listers to take part. Share the joy!

About the Compiler

A brief bit about the compiler may be "interesting" to new members. If you really want details, visit my website <u>www.neilyworld.com</u>, and click on the tiny "CV" under my photo and read the Acknowledgements page for the Birding Ottawa Guide.

Briefly, I recently retired from Statistics Canada as a Remote Sensing and Geomatics Specialist. I was chairman from 2000-09, and on the board from 1994-2010, of Tabitha Foundation (Canada), a charity doing work among the devastated people of Cambodia. Another hat is that of webmaster at *NeilyWorld*. The main part of this website is an online *Birding Ottawa Guide*. There is a birding links section with 4,000 websites listed, and, of course, the pages for the *Canadian Listers' Corner*. And yes, I still find time to go birding occasionally.

From NS originally, I lived in BC (1977-79) and in Ottawa (1984-2012). We have a winter home in Arizona and since my retirement we will be able to enjoy it much more. I have had 45+ years of birding experience, pursuing the hobby extensively in North America. I was married in April 2009 to Antoinette Richmond of West Springfield, Virginia. Your compiler has recently moved from Ottawa, to a century home in Lawrencetown, NS. The new address is: Box 293, 483 Main Street, Lawrencetown, Annapolis County, NS BOS 1M0.

Cover Photo

I have chosen as this year's cover photo the Thick-billed Kingbird seen in Presqu'ile Provincial Park August 28-31, 2012. This photo was taken by your compiler on Aug. 29. This was one of very few rarities I had a chance to chase last summer. Moving and house-hunting do take their toll. The uncredited bird photos in this issue were taken by the compiler. The others as credited. Thank you for the submissions and permissions.

I would love to have more contributions from others who wish to share their good shots of rare or hard to get birds. Needless to say I can provide no remuneration, but will give the photographer credit under the shot, or in the text – as in the case of the cover. Accurate details appreciated (species, place, date, photographer and anything else you feel might be interesting).

Significant lifelist milestones reached or passed in 2012

| Name | Milestone | Reporting Area |
|-------------------|-----------|-------------------------|
| Murray Brown | 450 | Canada |
| Mike Mulligan | 450 | Canada |
| Bill Crins | 450 | Canada |
| Phillip Cram | 400 | Canada |
| Thor Manson | 400 | British Columbia |
| Mike Mulligan | 300 | British Columbia |
| Mike Mulligan | 350 | Alberta |
| Bill Wilson | 350 | Alberta |
| Ryan Dudragne | 300 | Saskatchewan |
| Alfred Adamo | 400 | Ontario |
| John Luce | 300 | Quebec |
| Juliette Pellerin | 350 | New Brunswick |
| Peter Mitchell | 200 | Newfoundland & Labrador |
| Peter Mitchell | 2700 | ATPAT |
| John Luce | 2600 | ATPAT |
| Jo Ann MacKenzie | 2200 | ATPAT |
| Olivier Barden | 1800 | ATPAT |
| Rudolf Koes | 1700 | ATPAT |
| Rolph Davis | 8800 | Total Ticks |
| Paul Mackenzie | 6800 | Total Ticks |
| Bill Crins | 4900 | Total Ticks |
| Hugh Currie | 700 | ABA |
| Gillian Horgan | 650 | ABA |
| Phillip Cram | 550 | ABA |
| Olivier Barden | 1200 | North America |
| Jo Ann MacKenzie | 1200 | North America |
| Phillip Cram | 1000 | North America |
| Paul Mackenzie | 5500 | World |
| Roger Foxall | 4800 | World |
| Mike Toochin | 4600 | World |
| David Stirling | 4000 | World |
| Eric Tull | 3800 | World |
| Brooke Clibbon | 3700 | World |
| Sharon Toochin | 3700 | World |
| Rolph Davis | 3600 | World |
| Mike Mulligan | 3500 | World |
| Olivier Barden | 2900 | World |
| Bill Crins | 2900 | World |

Significant lifelist milestones reached or passed in 2012 (cont'd)

| Name | Milestone | Reporting Area |
|-----------------------|-----------|---------------------------------------|
| Martin Bowman | 2600 | World |
| Gillian Horgan | 2500 | World |
| Alfred Adamo | 1700 | World |
| Guy Zenaitis | 1700 | World |
| Daniel Sawatzky | 100 | Saskatchewan Winter |
| Rosita Lanteigne | 150 | New Brunswick Winter |
| Larry Neily | 150 | Nova Scotia Winter |
| Alex Gray | 950 | ATPAT Winter |
| Clarence Stevens, Sr. | 200 | Canada Winter Season |
| Clarence Stevens, Sr. | 200 | Nova Scotia Winter Season |
| Mike Toochin | 300 | Vancouver Island BC |
| Daniel Sawatzky | 250 | Regina SK |
| Gavin Platt | 300 | Chatham-Kent/Essex/Lambton ON |
| Hugh Currie | 300 | Hamilton Checklist Circle ON |
| Jolande St-Pierre | 300 | Acadian Peninsula NB |
| Wayne Neily | 200 | Kings County NS |
| Clarence Stevens, Sr. | 200 | Kings County NS |
| Clarence Stevens, Sr. | 3300 | All NS Counties Added Together |
| Clarence Stevens II | 400 | Central Nova Scotia |
| Clarence Stevens, Sr. | 200 | Eastern Shore NS |
| Danny Tyson | 3200 | AMAT Canada |
| Bill Wilson | 2800 | AMAT Canada |
| Danny Tyson | 3200 | AMAT British Columbia |
| Larry Neily | 1500 | AMAT Nova Scotia |
| Rolph Davis | 1500 | ABSAT |
| Eric Tull | 2500 | Commonwealth |
| Brooke Clibbon | 2300 | Commonwealth |
| Phillip Cram | 2100 | Commonwealth |
| Eric Tull | 500 | Palearctic |
| Brooke Clibbon | 250 | Middle East |
| Brooke Clibbon | 900 | Africa |
| Eric Tull | 900 | Africa |
| Rolph Davis | 700 | Africa |
| Roger Foxall | 1100 | Eurasia |
| Phillip Cram | 250 | Europe |
| Mike Toochin | 1700 | South America |
| David Stirling | 1100 | South America |
| Larry Neily | 100 | Annapolis County NS Winter |
| Clarence Stevens, Sr. | 1200 | All NS Counties Added Together Winter |

This category includes only the major Canadian Lifelist areas and some major areas that include Canada; i.e. Canada, the provinces and territories, ABA area, North America, the world and related lists. Year Lists, Day Lists, Winter Lifelists and Single Winter Lists are reviewed under those category titles later in the issue. Other lists are treated as Local Lists and follow the previously mentioned categories. Some birders keep and submit only their lifelists. The interest and competition is usually stronger in these categories. While it is self-evident to serious birders just what a lifelist is, a novice reading this may not know. A lifelist is, logically enough, the number of species seen in a given area during one's entire life (to date). There are, of course, complications. The bird must be a full species, and recognized by the listing jurisdiction(s) as a countable species. We hope by this to have comparable lists, though individual interpretation of rules can skew the numbers a bit. *Canadian Listers' Corner* does not vet lists; we simply hope and assume they are submitted according to the rules by competent observers.

Unfortunately, as stated last year, this policy has led our most prolific lister, Blake Maybank, to withhold any updates, because he is of the opinion that vetting **is** necessary. A year has passed since I suggested sending evidence of cheating and so far no one has. I hope that Blake will reconsider and update his numbers. If there are people's numbers you don't trust to be accurate, you can always ignore them.

Since the ABA has gone to online listing with no thresholds, and doesn't supply totals for areas, I am at a loss as to how to get accurate checklist totals for setting our thresholds. For this year we will use most of last year's numbers. If anyone has updated numbers for any lists or knows where I can get them, please let me know. Clements latest edition and its supplements are the authority used for world species and families. The revised number of families is currently 227, same as last year. Coerebidae (Bananaquit) lost and Bucorvidae (Ground-Hornbills) gained.

To be published, a birder needs a lifelist of 50% of the provincial/territorial total in most jurisdictions; but only 40% in PEI, NL, YT, and NT; and only 30% for Nunavut. These reduced thresholds are because of the dearth of lists from, and difficulties involved in birding in, some of our less populous and far-flung areas. If and when we get sufficient lists from these areas, the thresholds may rise. Other thresholds are as marked. Thresholds are shown after an area's total list in the table headers. Lifelists are as reported up to the end of 2012. Asterisks (*) indicates that the list may not be current as no report was received from that person for the number of years equal to the number of asterisks (up to five), and their last report has been recycled. Numbers older than five years (subject to deletion – see policy on page 58) are shown by a single asterisk with a superscript number showing the years since reporting. Figures in brackets following a birder's name are increases reported since last year, or their last report. You may notice some lists that are one or two birds short of the threshold, yet rounded off are at the cutoff percentage. Given that the thresholds are a fairly quickly moving target, these are included. The symbol (†) indicates a lister who was deceased at the end of 2012.

The sharper eyed among you may notice that some lists are less than previous year(s). Unless it is an obvious error, I have to assume the lister has discovered, either through checklist changes or outright error, that the old total he had submitted was incorrect. I have adopted the policy of not showing amounts of decreases to avoid the inevitable "Why is that?" questions, to spare any potential embarrassment, and to allow for the possibility, quite likely in retroactive error cases, that there actually was no change from the previous year.

Canada 668 spp. (threshold = 350 spp.)

Top year over year gainer was Phil Cram, who added 84, to reach 435. Jeremy Kimm's 23 additions were next best. New lists come from Carlo Giovanella, Surrey BC (461), Brian Elder, Calgary AB (459), Ray Woods, Calgary AB (442) and Steve Knight, St. Albert AB (354). Roger Foxall added two species to his healthy lead in Canada at 541. Jo Ann MacKenzie also added two, but found 4 others through better bookkeeping, to bring her 2nd place total to 524. There are 9 listers with more than 500, 42 with more than 450 and 76 over 400.

```
541 81% Roger Foxall, Surrey BC (+2)
                                               441 66% Ian Roseby, Wilmot NS ****
524 78% Jo Ann MacKenzie, Surrey BC (+2 & +4 older)
                                               440 66% Bruce Brydon, Holland Landing ON (+2)
519 78% Hue MacKenzie, Surrev BC †
                                               440 66% Robert Tymstra, Sarnia ON *
518 78% Alex Gray, Mississauga ON (+1)
                                               439 66% Olivier Barden, Québec City QC (+2)
504 75% John Luce, Surrey BC (+3)
                                               439 66% Lloyd Esralson, Surrey BC
504 75% Blake Maybank, White's Lake NS **
                                               436 65% Bill Wilson, Calgary AB (+2)
502 75% Christopher Escott, Toronto ON (+2)
                                               435 65% Russell Cannings, Burnaby BC (+13)
                                               435 65% Phillip Cram, Calgary AB (+84)
502 75% Mike Toochin, Richmond BC (+2)
                                               435 65% Craig McLauchlan, Whitby ON
501 75% George Bryant, Toronto ON *7
490 73% Danny Tyson, Langley BC (+3)
                                               435 65% Ilya Povalyaev, Calgary AB (+2)
489 73% Theo Hofmann, Thornhill ON (+2)
                                               435 65% Andrew Slater, Calgary AB
489 73% David Stirling, Victoria BC
                                               435 65% Guy Zenaitis, Montreal QC (+10 from 2008)
486 73% Hugh Currie, Toronto ON (+6)
                                               434 65% Suzanne Benoit, Ft. Saskatchewan AB **
486 73% Eric Tull, Calgary AB
                                               430 64% Jim Burk, Blenheim ON (+4)
482 72% Peter Mitchell, Westmount QC (+8)
                                               429 64% Gordon Grieef, Winnipeg MB
477 71% Sharon Toochin, Richmond BC (+3)
                                               429 64% Harv Lane, Kleefeld MB
474 71% William Lindley, London ON (+4)
                                               428 64% Don MacNeill, Halifax NS (+2)
472 71% Don Perks, Mississauga ON ***
                                               421 63% Angus MacLean, Coldbrook NS ****
471 71% Alan Wormington, Learnington ON (+2)
                                               419 63% Colleen Lindley, London ON (+2)
470 70% Rolph Davis, King City ON (+2)
                                               415 62% Robert Parsons, Winnipeg MB
470 70% Ian Platt, London ON (+5)
                                               415 62% John Zoch, Learnington ON (+4)
469 70% Wayne Weber, Delta BC *
                                               413 62% Martin Edwards, Kingston ON †
467 70% Richard Cannings, Naramata BC **
                                               413 62% Allen Woodliffe, Chatham ON *
464 69% Paul Mackenzie, Kingston ON (+1)
                                               412 62% Ken Thorpe, Cote Saint-Luc QC (+1)
461 69% Carlo Giovanella, Surrey BC (new)
                                               412 62% Rick Tyson, Surrey BC *
461 69% Mabel McIntosh, Pointe Claire QC *
                                               411 62% Fulton Lavender, Spryfield NS (+4)
461 69% Jerry Pilny, Calgary AB
                                               411 62% Clarence Stevens, Sr., Dartmouth NS (+4)
459 69% Brian Elder, Calgary AB (new)
                                               410 61% Joel Ellis, Kingston ON ***
459 69% Gavin Platt, Toronto ON (+3)
                                               410 61% Terry Osborne, Dundas ON (+1)
458 69% Brooke Clibbon, Calgary AB
                                               407 61% Juliette Pellerin, Boudreau West NB (+4)
457 68% Murray Brown, Agassiz BC (+8)
                                               404 60% Brent Schmor, Harrison Mills BC *
457 68% Joan McDonald, Calgary AB (+4)
                                               396 59% Richard Stern, Kentville NS ****
457 68% Wayne Neily, Tremont NS (+2)
                                               390 58% Rosita Lanteigne, Caraquet NB
456 68% Keith Burk, Blenheim ON (+3)
                                               386 58% Benoit Lanteigne, Caraguet NB
456 68% Thor Manson, Oliver BC (+3)
                                               385 58% Floyd Deiter, Paris ON ***
456 68% Malcolm McDonald, Calgary AB (+4)
                                               385 58% Alan Fishkin, Nanoose Bay BC (+1)
455 68% Mike Mulligan, Calgary AB (+14)
                                               385 58% Frank Pinilla, Richmond Hill ON (+8)
454 68% Margaret Bain, Cobourg ON **
                                               381 57% Carolynn Schmor, Agassiz BC 3
454 68% Larry Neily, Lawrencetown NS (+3)
                                               376 56% Barry Attridge, London ON (+1)
453 68% Burke Korol, Barrie ON (+1)
                                               375 56% Lorelie Mitchell, Glenboro MB ***
                                               373 56% Jeremy Kimm, Victoria BC (+23)
453 68% Andrew Davis, Winnipeg MB **
451 68% Bill Crins, Peterborough ON (+2)
                                               364 54% Esther Allin, Iroquois ON ****
447 67% Gordon Payne, London ON (+13)
                                               355 53% Martin Bowman, Williamstown ON
443 66% Rudolf Koes, Winnipeg MB
                                               354 53% Steve Knight, St. Albert AB (new)
442 66% Ray Woods, Calgary AB (new)
```

Some Lifelist Numbers

This year we have 746 (+38 from last year) threshold-meeting lifelists from 119 (+2) birders. Nearly half, or 367 (+16) of these are the 14 basic Canadian, provincial or territorial lists. The number of birders reaching the Canadian and ABA thresholds is now 89 (+5) and 75 (+3) respectively. The North American category now has 31 (+1), world listers 52 (+2) and world families 34 (+3). ATPAT lists increased 5 to 48, while Total Ticks (one of the ultimate depravities) now has 15 (+1) listers. The provinces (and their number of listers), in high to low order, are ON (59), BC (44), AB (32), MB & QC (24 each), SK (21), NB (18), NS (16), YT (11), PE (10), NT (8), NL (7), and NU (4).

British Columbia 506 spp. (threshold = 253 spp.)


Mike Toochin added 3 more to his leading BC list to reach 464. Fifteen (+2) CLC listers have reach the lofty 400 species level. Mike Mulligan of AB had the best gain (+28); Jeremy Kimm was 2nd with 19. This year we have 44 (+4) reporters from BC, less than half of which are residents. The top 16 spots are, however, all locals. New lists come from Carlo Giovanella, Surrey BC (418), Ray Woods, Calgary AB (299), Brian Elder, Calgary AB (297), and Phillip Cram, Calgary AB (270).

```
464 92% Mike Toochin, Richmond BC (+3)
                                                335 66% Malcolm McDonald, Calgary AB (+4)
440 86% Jo Ann MacKenzie, Surrey BC (+1)
                                                334 66% Alex Gray, Mississauga ON (+1)
433 87% Hue MacKenzie, Surrey BC †
                                                332 66% Jeremy Kimm, Victoria BC (+19)
431 85% Sharon Toochin, Richmond BC (+3)
                                                321 63% Suzanne Benoit, Ft. Saskatchewan AB **
428 85% Danny Tyson, Langley BC (+3)
                                                319 63% Laurie Rockwell, Summerland BC (+1)
426 84% Wayne Weber, Delta BC 3
                                                317 63% Bill Wilson, Calgary AB (+3)
424 84% Roger Foxall, Surrey BC (+3)
                                                315 62% Burke Korol, Barrie ON
422 83% David Stirling, Victoria BC
                                                307 61% Brooke Clibbon, Calgary AB
418 83% Carlo Giovanella, Surrey BC (new)
                                                301 59% Blake Maybank, White's Lake NS **
417 82% John Luce, Surrey BC (+2)
                                                300 59% Mike Mulligan, Calgary AB (+28)
416 82% Lloyd Esralson, Surrey BC
                                                299 59% Ray Woods, Calgary AB (new)
415 82% Murray Brown, Agassiz BC (+5)
                                                297 59% Brian Elder, Calgary AB (new)
405 80% Richard Cannings, Naramata BC **
                                                289 57% Theo Hofmann, Thornhill ON (+3)
403 80% Rick Tyson, Surrey BC *
                                                288 57% Bill Crins, Peterborough ON
402 79% Thor Manson, Oliver BC (+3)
                                                283 56% Christopher Escott, Toronto ON
395 78% Russell Cannings, Burnaby BC (+3)
                                                277 55% Wayne Neily, Tremont NS
387 76% Ilya Povalyaev, Calgary AB (+2)
                                                270 53% Phillip Cram, Calgary AB (new)
364 72% Brent Schmor, Harrison Mills BC *
                                                270 53% Alan Fishkin, Nanoose Bay BC (+3)
346 68% Jerry Pilny, Calgary AB
                                                264 52% Peter Mitchell, Westmount QC
344 68% Eric Tull, Calgary AB
                                                264 52% Larry Neily, Lawrencetown NS
336 66% Carolynn Schmor, Harrison Mills BC *
                                                263 52% Paul Mackenzie, Kingston ON
335 66% Joan McDonald, Calgary AB (+4)
                                                259 51% Rudolf Koes, Winnipeg MB
```

Alberta 417 spp. (threshold = 209 spp.)

It was a banner year for CLC in Alberta. No less than five listers joined us: Brian Elder, Calgary AB (325), Ray Woods, Calgary AB (312), Steve Knight, St. Albert AB (309), Russell Cannings, Burnaby BC (252) and Paul Mackenzie, Kingston ON (208). The largest gain reported was of 27 species by Ilya Povalyaev (297). As in BC, locals hold down 14 of the top 15 spots with 14 of 32 respondents.

```
368 88% Joan McDonald, Calgary AB (+2)
                                                266 64% Burke Korol, Barrie ON
367 88% Malcolm McDonald, Calgary AB (+2)
                                                252 60% Russell Cannings, Burnaby BC (new)
360 86% Eric Tull, Calgary AB
                                                246 59% John Luce, Surrey BC
351 84% Jerry Pilny, Calgary AB
                                                246 59% Peter Mitchell, Westmount QC
350 69% Mike Mulligan, Calgary AB (+1)
                                                241 58% Roger Foxall, Surrey BC
350 84% Bill Wilson, Calgary AB (+2)
                                                240 58% Jo Ann MacKenzie, Surrey BC
348 83% Brooke Clibbon, Calgary AB
                                                238 57% Alex Gray, Mississauga ON
343 82% Andrew Slater, Calgary AB (+1)
                                                235 56% Wayne Weber, Delta BC 3
342 82% Alan Fishkin, Nanoose Bay BC
                                                234 56% Wayne Neily, Tremont NS
330 79% Phillip Cram. Calgary AB (+1)
                                                232 56% Rvan Dudragne, Regina SK
325 78% Brian Elder, Calgary AB (new)
                                                225 54% Blake Maybank, White's Lake NS **
324 78% Suzanne Benoit, Ft. Saskatchewan AB ** 215 52% Andrew Davis, Winnipeg MB **
                                                214 51% Richard Cannings, Naramata BC **
312 75% Ray Woods, Calgary AB (new)
309 74% Steve Knight, St. Albert AB (new)
                                                212 51% Rudolf Koes, Winnipeg MB
297 71% Ilya Povalyaev, Calgary AB (+27)
                                                209 50% Harv Lane, Kleefeld MB
286 69% David Stirling, Victoria BC
                                                208 50% Paul Mackenzie, Kingston ON (new)
```



Clay-colored Sparrow at Tom Kavanaugh's feeders in Canso, NS on Dec. 12, 2012

Saskatchewan 388 spp. (threshold = 194 spp.)

Harv Lane continues to lead with 333. Ryan Dudragne has become the 5th member of the provincial 300 club. Rudolf Koes had the largest gain (+18).

| 333 86% | Harv Lane, Kleefeld MB | 237 | 61% | Joan McDonald, Calgary AB |
|---------|--|-----|-----|---------------------------------|
| 315 81% | Daniel Sawatzky, Regina SK (+1) | 237 | 61% | Malcolm McDonald, Calgary AB |
| 312 80% | Christopher Escott, Toronto ON | 235 | 61% | Roger Foxall, Surrey BC |
| 309 80% | Burke Korol, Barrie ON | 234 | 60% | Gordon Grieef, Winnipeg MB (+3) |
| 304 78% | Ryan Dudragne, Regina SK (+6) | 233 | 60% | Alex Gray, Mississauga ON |
| 259 67% | Suzanne Benoit, Ft. Saskatchewan AB ** | 232 | 60% | Rudolf Koes, Winnipeg MB (+18) |
| 252 65% | Blake Maybank, White's Lake NS ** | 218 | 56% | Peter Mitchell, Westmount QC |
| 251 65% | Jerry Pilny, Calgary AB | 217 | 56% | Brooke Clibbon, Calgary AB |
| 251 65% | Eric Tull, Calgary AB | 211 | 54% | Wayne Neily, Tremont NS |
| 240 62% | Bill Wilson, Calgary AB | 205 | 53% | David Stirling, Victoria, BC |
| 239 62% | John Luce, Surrey BC | | | - |

Manitoba 393 spp. (threshold = 197 spp.)

Rudolf Koes continues to lead in Manitoba with 362. Gordon Grieef (359) and Rob Parsons (355) are the nearest competitors. No gains were reported again this year; however there was one new member who joined the Manitoba list, Rolph Davis at 204. Two special notes regarding the MB list, only 6 of 24 listers live in MB (though others have in the past); and no fewer than three birders shown below have over 90% of the MB total.

```
362 92% Rudolf Koes, Winnipeg MB
                                                241 61% David Stirling, Victoria BC
359 91% Gordon Grieef, Winnipeg MB
                                                239 61% Peter Mitchell, Westmount QC
355 90% Robert Parsons, Winnipeg MB
                                                234 60% Alex Grav. Mississauga ON
339 86% Wayne Neily, Tremont NS
                                                224 57% Brooke Clibbon, Calgary AB
325 83% Harv Lane, Kleefeld MB
                                                218 55% Roger Foxall, Surrey BC
283 72% John Luce, Surrey BC
                                                217 55% Paul Mackenzie, Kingston ON
282 72% Angus MacLean, Coldbrook NS ****
                                                210 53% Burke Korol, Barrie ON
280 71% Blake Maybank, White's Lake NS **
                                                209 53% Bill Wilson, Calgary AB
                                                205 52% Richard Stern, Kentville NS ****
267 68% Andrew Davis, Winnipeg MB **
266 68% John Zoch, Leamington ON
                                                204 52% Rolph Davis, King City ON (new)
257 65% Eric Tull, Calgary AB
                                                204 52% Ilya Povalyaev, Calgary AB
254 65% Lorelie Mitchell, Glenboro MB ***
                                                201 51% Barry Attridge, London ON
```



Magnolia Warbler at Britannia Conservation Area in Ottawa, ON on May 6, 2012

Ontario 487 spp. (threshold = 244 spp.)

This was a good year for Ontario listers, with 26 birders making gains in their lists. Alan Wormington added 3 species to his leading total to reach an amazing 438. Don Perks (433) remains in 2nd spot, despite not reporting recently. Hugh Currie added 5 to close to within one of 2nd spot at 432. Alfred Adamo joined the 400 Club in ON, which currently has 11 members. Twenty-eight listers are above the 350 mark in Ontario and 46 are over 300. Josh Vandermeulen joins the Ontario CLC crew at 360. The largest increase overall was that of Peter Mitchell, with a +13 to reach 315. Rob Pinilla was close behind with a +12 to reach 290. All other gains were of 5 or less.

```
441 91% Alan Wormington, Leamington ON (+3)
                                                 339 70% Roger Foxall, Surrey BC
433 89% Don Perks, Mississauga ON ***
                                                 338 69% Joel Ellis, Kingston ON ***
432 89% Hugh Currie, Toronto ON (+5)
                                                 336 69% John Zoch, Leamington ON (+4)
427 88% Keith Burk, Blenheim ON (+3)
                                                 335 69% Larry Neily, Lawrencetown NS (+2)
424 87% William Lindley, London ON (+3)
                                                 333 68% Burke Korol, Barrie ON (+1)
412 85% Ian Platt, London ON (+2)
                                                 328 67% Martin Edwards, Kingston ON †
410 84% George Bryant, Toronto ON **
                                                 329 68% Jacques Bouvier, St-Isidore ON (+2)
410 84% Terry Osborne, Dundas ON (+1)
                                                 321 66% Eric Tull, Calgary AB
405 83% Jim Burk, Blenheim ON (+4)
                                                 315 65% Peter Mitchell, Westmount QC (+13)
404 83% Christopher Escott, Toronto ON (+2)
                                                 314 64% Esther Allin, Iroquois ON ****
400 82% Alfred Adamo, York ON (+2)
                                                 314 64% Martin Bowman, Williamstown ON
394 81% Margaret Bain, Cobourg ON **
                                                 306 63% Mabel McIntosh, Pointe Claire QC *
394 81% Sheldon McGregor, Ancaster ON (+2)
                                                 302 62% Blake Maybank, White's Lake NS **
391 80% Craig McLauchlan, Whitby ON
                                                 302 62% Jerry Pilny, Calgary AB
391 80% Gordon Payne, London ON (+3)
                                                 301 62% John Luce, Surrey BC
390 80% Alex Gray, Mississauga ON
                                                 301 62% Gordon Pringle, Ottawa ON
385 79% Gavin Platt. Toronto ON (+3)
                                                 292 60% Gillian Horgan, Williamstown ON
383 79% Allen Woodliffe, Chatham ON *
                                                 290 60% Robert Pinilla, Cumberland ON (+12)
380 78% Rolph Davis, King City ON
                                                 278 57% Lorelie Mitchell, Glenboro MB ***
379 78% Bill Crins, Peterborough ON (+2)
                                                 276 57% Barry Attridge, London ON
378 78% Theo Hofmann, Thornhill ON (+1)
                                                 276 57% Brooke Clibbon, Calgary AB
376 77% Bruce Brydon, Holland Landing ON (+2)
                                                 266 55% Wavne Neilv, Tremont NS
375 77% Paul Mackenzie, Kingston ON (+4)
                                                 259 53% Ian Roseby, Wilmot NS ****
371 76% Colleen Lindley, London ON (+1)
                                                 255 52% Angus MacLean, Coldbrook NS ****
369 76% Robert Tymstra, Sarnia ON '
                                                 251 52% Olivier Barden, Québec City QC (+3)
363 75% Floyd Deiter, Paris ON ***
                                                 247 51% Rudolf Koes, Winnipeg MB
360 74% Joshua Vandermeulen, Guelph ON (new)
                                                244 50% Joan McDonald, Calgary AB
358 74% Frank Pinilla, Richmond Hill ON (+2)
                                                 244 50% Malcolm McDonald, Calgary AB
344 71% Jo Ann MacKenzie, Surrey BC
                                                 243 50% Gordon Grieef, Winnipeg MB
341 70% Andrew Davis, Winnipeg MB **
```



Wood Ducks at Britannia Conservation Area in Ottawa, ON on May 5, 2012

Quebec 441 spp. (threshold = 221 spp.)

Peter Mitchell had an exceptional year, padding his lead in Quebec to ten species at 387. Guy Zenaitis added three to draw to within one of Mabel McIntosh's second place 377. The largest increase last year was +9 by John Luce (303), but the +6 by Peter Mitchell (387) was all the more impressive given he has the top list. John Luce has become the 9th CLC lister to reach the 300 mark in Quebec, and the only non-resident of the nine.

```
387 88% Peter Mitchell, Westmount QC (+6)
                                                274 62% Eric Tull, Calgary AB
377 85% Mabel McIntosh, Pointe Claire QC *
                                                266 60% Blake Maybank, White's Lake NS **
376 85% Guy Zenaitis, Montreal QC (+3)
                                                266 60% Larry Neily, Lawrencetown NS
361 82% Olivier Barden, Québec City QC (+2)
                                                260 59% Jo Ann MacKenzie, Surrey BC
318 72% Daniel St-Hilaire, Hull QC
                                                244 55% Gillian Horgan, Williamstown ON
316 72% Mark Dennis, St-Lazare QC
                                                244 55% Rosita Lanteigne, Caraquet NB
308 70% Ken Thorpe, Cote Saint-Luc QC (+1)
                                                239 54% Alex Gray, Mississauga ON
303 69% John Luce, Surrey BC (+9)
                                                239 54% Gordon Pringle, Ottawa ON
302 68% Peter Tarassoff, Beaconsfield QC *****
                                                238 54% Michel Chiasson, Caraguet NB (+2)
296 67% Ian Roseby, Wilmot NS ****
                                                236 54% Brooke Clibbon, Calgary AB
286 65% Martin Bowman, Williamstown ON (+2)
                                                236 54% Jolande St-Pierre, Alderwood NB
277 63% Roger Foxall, Surrey BC
                                                231 52% Wayne Neily, Tremont NS
                              Self-found:
                                                281 64% Mark Dennis, St-Lazare QC (+1)
```

New Brunswick 413 spp. (threshold = 207 spp.)

Juliette Pellerin broke through the 350 level in New Brunswick, adding 4 species over 2 years, to hold down top spot at 352. Rosita Lanteigne is second at 347. Jolande St-Pierre had the largest overall increase in NB (+7) to reach 323. There were no new listers for NB again this year.

```
352 85% Juliette Pellerin, Boudreau West NB (+4 - 2 yrs)
                                                 296 72% Frank Branch, Trudel NB ***
                                                 292 71% Jude Larocque, Coteau Road NB
347 84% Rosita Lanteigne, Caraquet NB (+2)
                                                 265 64% Eric Tull, Calgary AB
346 84% Hilaire Chiasson, Lamèque NB *****
                                                 239 58% Blake Maybank, White's Lake NS **
341 83% Benoit Lanteigne, Caraquet NB (+2)
323 78% Jolande St-Pierre, Alderwood NB (+7)
                                                  232 56% Peter Mitchell, Westmount QC
313 76% Richard Leger, Shediac NB ***
                                                  221 54% Alex Gray, Mississauga ON
313 76% Angus MacLean, Coldbrook NS ****
                                                  215 52% Larry Neily, Lawrencetown NS
307 74% Michel Chiasson, Caraquet NB (+1)
                                                  209 51% Roger Foxall, Surrey BC
                                                  209 51% Wayne Neily, Tremont NS
297 72% Denise Godin, Bertrand NB (+4)
```



Yellow-rumped Warbler at Britannia Conservation Area in Ottawa, ON on April 22, 2012

Nova Scotia 473 spp. (threshold = 237 spp.)

Clarence Stevens II added 2 species to bring his leading total to 418. Fulton Lavender and Clarence Stevens, Sr. each added 4 to have the largest increases in NS. No new listers for our NS group in 2012.

```
418 88% Clarence Stevens II. Beaver Bank NS (+2)
                                                 363 77% Roger Foxall, Surrey BC
411 87% Fulton Lavender, Spryfield NS (+4)
                                                 359 76% Richard Stern, Kentville NS ****
                                                 335 71% Mike King, Eastern Passage NS ***
401 85% Blake Maybank, White's Lake NS **
397 84% Clarence Stevens, Sr., Dartmouth NS (+4)
                                                 311 66% Wayne Neily, Tremont NS (+3)
                                                 306 65% Suzanne Borkowski, Halifax NS **
370 78% Don MacNeill, Halifax NS (+2)
368 78% John Nickerson, Clark's Harbour NS *****
                                                 298 63% Ian Roseby, Wilmot NS ****
364 77% Joan Czapalay, Halifax NS (+2)
                                                 284 60% Larry Neily, Lawrencetown NS (+3)
364 77% Angus MacLean, Coldbrook NS ****
                                                 251 53% Alex Gray, Mississauga ON
```

Self-found: 335 72% Blake Maybank, White's Lake NS *

Prince Edward Island 358 spp. (threshold = 143 spp.)

A PEI resident has finally answered our plea for submissions. David Seeler, from Charlottetown, has entered the lists at a leading total of 305 or a stellar 85% of the province's total. We extend a hearty Maritime welcome to Mr. Seeler to the ranks of the CLC listers. Peter Mitchell of Montreal also joins the PEI list, with 154 species. John Luce recorded the only gain by past listers, a +16 to reach 159.

```
305 85% David Seeler, Charlottetown PE (new)
211 59% Angus MacLean, Coldbrook NS ****
163 46% Roger Foxall, Surrey BC
163 46% Wayne Neily, Tremont NS
159 44% John Luce, Surrey BC (+16)
150 44% Hilaire Chiasson, Lamèque NB *****
151 43% Peter Mitchell, Westmount QC (new)
```

Newfoundland and Labrador 406 spp. (threshold = 162 spp.)

Peter Mitchell had a whooping gain of 55 species for Newfoundland & Labrador in 2012. This moves him up to 3rd spot on the list. The only resident, Doug Phelan, also owner of the highest reported NL list at 304, has not sent an update for nine years now (note the *9 next to his entry). Now that PEI has a resident reporter, NL is the only province left with no current resident lister. Please remember, or remind people, that it is no longer necessary to subscribe to update your/their numbers.

```
304 75% Doug Phelan, St. John's NL *9
268 66% Blake Maybank, White's Lake NS **
231 57% Peter Mitchell, Westmount QC (+55)
229 56% Roger Foxall, Surrey BC
208 51% Alex Gray, Mississauga ON
165 41% Eric Tull, Calgary AB
163 40% Ian Roseby, Wilmot NS ****
```

Yukon Territory 312 spp. (threshold = 125 spp.)

Richard Cannings still holds the lead at 172. No activity in 2012.

| 172 55% Richard Cannings, Naramata BC ** | 146 47% Blake Maybank, White's Lake NS ** |
|--|---|
| 161 52% Alex Gray, Mississauga ON | 145 46% Theo Hofmann, Thornhill ON |
| 155 50% Eric Tull, Calgary AB | 142 46% Roger Foxall, Surrey BC |
| 152 49% Peter Mitchell, Westmount QC | 136 44% John Luce, Surrey BC |
| 150 48% Wayne Neily, Tremont NS | 130 42% Bill Wilson, Calgary AB |
| 150 48% David Stirling, Victoria BC | |

Northwest Territories 323 spp. (threshold = 129 spp.)

This year Alex Gray gained 5 species to tie Eric Tull's leading total of 180.

| 180 | 56% | Alex Gray, Mississauga ON (+5) | 156 | 48% | Wayne Neily, Tremont NS |
|-----|-----|---------------------------------|-----|-----|------------------------------|
| 180 | 56% | Eric Tull, Calgary AB | 148 | 46% | David Stirling, Victoria BC |
| 160 | 50% | Andrew Davis, Winnipeg MB ** | 138 | 43% | Brooke Clibbon, Calgary AB |
| 157 | 49% | Alan Wormington, Learnington ON | 133 | 41% | Peter Mitchell, Westmount QC |

Nunavut 270 spp. (threshold = 81 spp.)

Robert Tymstra leads at 148 in Nunavut. No activity in 2012.

| 148 55% Robert Tymstra, Sarnia ON * | 105 39% Burke Korol, Barrie ON |
|-------------------------------------|--|
| 141 52% Alex Gray, Mississauga ON | 80 30% Blake Maybank, White's Lake NS ** |

Total Ticks (All Canadian Provinces and Territories, US States (except Hawaii), DC and St. Pierre & Miquelon Added Together) 28105 spp. (threshold = 4000 spp.)

Rolph Davis appears to be taking whole-heartedly to this disease of the devoted, adding an impressive 365 to his leading total, reaching 8854. This was, of course, also the largest gain (by far). Second largest was a "mere" 78 by Bill Crins. Gordon Grieef joins the list at 4437. The "Total Ticks" list incorporates the same basic principle as the ATPAT list.

| 8854 32% | Rolph Davis, King City ON (+365) | 6121 | 22% | Wayne Neily, Tremont NS (+3) |
|----------|------------------------------------|------|-----|--------------------------------------|
| 7916 28% | Eric Tull, Calgary AB | 5304 | 19% | Andrew Davis, Winnipeg MB ** |
| 7077 25% | Larry Neily, Lawrencetown NS (+14) | 4953 | 18% | Bill Crins, Peterborough ON (+78) |
| 6850 24% | Paul Mackenzie, Kingston ON (+61) | 4773 | 17% | David Stirling, Victoria BC |
| 6736 24% | Roger Foxall, Surrey BC (+5) | 4477 | 16% | Robert Parsons, Winnipeg MB (+8) |
| 6640 24% | Brooke Clibbon, Calgary AB | 4437 | 16% | Gordon Grieef, Winnipeg MB (new) |
| 6538 23% | Wayne Weber, Delta BC * | 4091 | 15% | Martin Bowman, Williamstown ON (+69) |
| 6474 23% | Blake Maybank, White's Lake NS ** | | | |

<u>All Territories and Provinces Added Together (ATPAT)</u> 5187 spp. (threshold = 1000 spp.)

Blake Maybank remains the top ATPAT lister even with a two year out-of-date total. His 3073 total is nearly 60% of the potential. Alex Gray added 6 but is still 56 behind in second place. Eric Tull remains in third with 2995, but he and Brooke will be returning from Qatar soon. Alex and Eric both have 58% of the possible.

John Luce (+165), Peter Mitchell (+149) and Olivier Barden (+105) were the top ATPAT gainers this year. New to the ATPAT list this year are Ray Woods, Calgary AB (1861), Phil Cram, Calgary AB (1669) & Ryan Dudragne, Regina SK (1010). There are now 48 CLC ATPATers.

| 3073 | 59% | Blake Maybank, White's Lake NS ** | 1832 | 35% | Ian Roseby, Wilmot NS **** |
|------|-----|--|------|-----|--|
| 3017 | 58% | Alex Gray, Mississauga ON (+6) | 1830 | 35% | Gordon Grieef, Winnipeg MB (+3) |
| 2995 | 58% | Eric Tull, Calgary AB | 1821 | 35% | Joan McDonald, Calgary AB (+6) |
| 2948 | 57% | Roger Foxall, Surrey BC (+4) | 1819 | 35% | Malcolm McDonald, Calgary AB (+6) |
| 2751 | 53% | Peter Mitchell, Westmount QC (+149) | 1708 | 33% | Rudolf Koes, Winnipeg MB (+16) |
| 2700 | 53% | Wayne Neily, Tremont NS | | | Bill Crins, Peterborough ON (+2) |
| 2617 | 50% | John Luce, Surrey BC (+165) | 1691 | 33% | Wayne Weber, Delta BC * |
| 2390 | 46% | Brooke Clibbon, Calgary AB | 1669 | 32% | Phillip Cram, Calgary AB (new) |
| 2360 | 45% | Jerry Pilny, Calgary AB | 1580 | 30% | Suzanne Benoit, Ft. Saskatchewan AB ** |
| 2208 | 43% | Jo Ann MacKenzie, Surrey BC (+16) | 1509 | 29% | Harv Lane, Kleefeld MB |
| 2173 | 42% | Andrew Davis, Winnipeg MB ** | 1484 | 29% | Ken Thorpe, Cote Saint-Luc QC (+1) |
| 2166 | 42% | Paul Mackenzie, Kingston ON (+61) | 1480 | 29% | Lorelie Mitchell, Glenboro MB *** |
| 2154 | 42% | David Stirling, Victoria BC | 1457 | 28% | Christopher Escott, Toronto ON (+2) |
| 2109 | 41% | Angus MacLean, Coldbrook NS **** | 1423 | 27% | John Zoch, Leamington ON (+4) |
| 2046 | 39% | Larry Neily, Lawrencetown NS (+5) | 1410 | 27% | Don Perks, Mississauga ON *** |
| 2033 | 39% | Bill Wilson, Calgary AB (+5) | 1408 | 27% | Danny Tyson, Langley BC (+6) |
| | | Burke Korol, Barrie ON (+1) | | | Andrew Slater, Calgary AB (+12) |
| | | Theo Hofmann, Thornhill ON (+48) | | | Don MacNeill, Halifax NS (+2) |
| | | Brian Elder, Calgary AB (new) | | | Margaret Bain, Cobourg ON ** |
| | | Rolph Davis, King City ON (+4) | 1232 | 24% | Rosita Lanteigne, Caraquet NB (+3) |
| | | Ray Woods, Calgary AB (new) | 1232 | 24% | Robert Parsons, Winnipeg MB |
| | | Juliette Pellerin, Boudreau West NB (+4) | | | Ilya Povalyaev, Calgary AB (+45) |
| | | Olivier Barden, Québec City QC (+105) | | | Martin Bowman, Williamstown ON (+2) |
| 1854 | 36% | Richard Cannings, Naramata BC ** | 1010 | 19% | Ryan Dudragne, Regina SK (new) |

| | Total | ВС | AB | SK | MB | ON | QC | NB | NS | PE | NL | YT | NT | NU | Х |
|-------------|-------|-----|-----|-----|-----|-----|-----|-----|-----|-----|-----|-----|-----|-----|-----|
| B. Maybank | 3073 | 301 | 225 | 252 | 280 | 302 | 266 | 239 | 401 | 191 | 268 | 146 | 122 | 80 | n/a |
| A. Gray | 3017 | 334 | 238 | 233 | 234 | 390 | 239 | 221 | 251 | 187 | 208 | 161 | 180 | 141 | n/a |
| E. Tull | 2995 | 344 | 360 | 251 | 257 | 321 | 274 | 265 | 228 | 173 | 165 | 155 | 180 | 22 | n/a |
| R. Foxall | 2948 | 424 | 241 | 235 | 218 | 339 | 277 | 209 | 363 | 165 | 229 | 142 | Х | Х | 106 |
| P. Mitchell | 2751 | 264 | 246 | 218 | 239 | 315 | 387 | 232 | Х | 154 | 231 | 152 | 133 | Х | 180 |
| W. Neily | 2700 | 277 | 234 | 211 | 339 | 266 | 231 | 209 | 311 | 163 | 153 | 150 | 156 | 0 | n/a |
| J. Luce | 2617 | 417 | 246 | 239 | 283 | 301 | 303 | 193 | 192 | 159 | 96 | 136 | 52 | 0 | n/a |

This table compares the leaders in the ATPAT category, showing in which provinces and territories their various strengths and weaknesses lie. Lists reaching thresholds are bolded. While some totals not reaching thresholds have not been reported, others have; and still others can be deduced from the other data. Those unreported totals that cannot be deduced are shown by an "x". The "X" column gives the combined total for those unknown areas. This is just good clean fun for the truly diseased among us, and, just maybe, instructive to the serious ATPATers out there.

ABA Area 976 spp. (threshold = 500 spp.)

Mike Austin still tops out our ABA list at 820, despite not having reported for six years. William Lindley passed Roger Foxall to move into 2nd place, while Mike Toochin is 4th and Mike Mulligan 5th. We now have 11 listers who have made it to 700, 33 to 650 and 55 to 600. Ken Thorpe had the largest one year gain (+20) to reach 622. Peter Mitchell was next with +16 to get to 533. Third, but none-the-less most impressive, was a +15 for William Lindley, who jumped into 2nd spot with 787. It gets a lot harder to add species when you've already got that many. Brian Elder of Calgary AB joins this list with an impressive 692. Also joining this year are Carlo Giovanella, Surrey BC (609) and Ray Woods, Calgary AB (590). We now have 75 ABA listers.

```
820 84% Mike Austin, Friendswood TX *6
                                               635 65% Rudolf Koes, Winnipeg MB
787 81% William Lindley, London ON (+15)
                                               633 65% Andrew Slater, Calgary AB
776 80% Roger Foxall, Surrey BC (+3)
                                               629 64% Andrew Davis, Winnipeg MB **
772 79% Mike Toochin, Richmond BC (+1)
                                               626 64% Theo Hofmann, Thornhill ON
                                               624 64% Margaret Bain, Cobourg ON **
766 78% Mike Mulligan, Calgary AB (+2)
737 76% Thor Manson, Oliver BC (+7)
                                               622 64% Martin Edwards, Kingston ON †
731 75% Gordon Payne, London ON (+6)
                                               622 64% Alex Gray, Mississauga ON
713 73% Rolph Davis, King City ON (+2)
                                               622 64% Burke Korol, Barrie ON (+1)
709 73% Jo Ann MacKenzie, Surrey BC (+3)
                                               622 64% Ken Thorpe, Cote Saint-Luc QC (+20)
706 72% Paul Mackenzie, Kingston ON (+3)
                                               618 63% Juliette Pellerin, Boudreau West NB (+4)
700 72% Hugh Currie, Toronto ON (+2)
                                               611 63% Wavne Neily, Tremont NS (+1)
695 71% Christopher Escott, Toronto ON
                                               611 63% Terry Osborne, Dundas ON
694 71% Jerry Pilny, Calgary AB
                                               609 62% Bill Crins, Peterborough ON (+8)
693 71% Blake Maybank, White's Lake NS **
                                               609 62% Carlo Giovanella, Surrey BC (new)
692 71% Brian Elder, Calgary AB (new)
                                               606 62% Richard Stern, Kentville NS *
691 71% Ian Platt, London ON (+2)
                                               602 62% Olivier Barden, Québec City QC (+2)
686 70% Don Perks, Mississauga ON ***
                                               602 62% Robert Tymstra, Sarnia ON 3
680 70% Joan McDonald, Calgary AB (+8)
                                               598 61% Lloyd Esralson, Surrey BC
679 70% Malcolm McDonald, Calgary AB (+8)
                                               592 61% Gordon Grieef, Winnipeg MB (+2)
679 70% David Stirling, Victoria BC
                                               590 60% Ray Woods, Calgary AB (new)
676 69% Wayne Weber, Delta BC *
                                               584 60% Bill Wilson, Calgary AB
673 69% Robert Parsons, Winnipeg MB
                                               582 60% Guy Zenaitis, Montreal QC (+9)
673 69% Danny Tyson, Langley BC (+2)
                                               580 59% Phillip Cram, Calgary AB (+43)
671 69% John Luce, Surrey BC (+2)
                                               576 59% Russell Cannings, Burnaby BC (+9)
671 69% Sharon Toochin, Richmond BC (+2)
                                               572 59% Lorelie Mitchell, Glenboro MB '
667 68% Eric Tull, Calgary AB
                                               563 58% Allen Woodliffe, Chatham ON *
661 68% Larry Neily, Lawrencetown NS (+2)
                                               560 57% Ian Roseby, Wilmot NS ****
660 68% Barry Attridge, London ON
                                               558 57% Mark Dennis, St-Lazare QC (+8)
659 68% Harv Lane, Kleefeld MB
                                               557 57% Brent Schmor, Harrison Mills BC *
658 67% Martin Bowman, Williamstown ON (+6)
                                               553 57% Bruce Brydon, Holland Landing ON (+3)
658 67% Gavin Platt, Toronto ON (+1)
                                               533 55% Jacques Bouvier, St-Isidore ON (+6)
652 67% Gillian Horgan, Williamstown ON (+5)
                                               533 55% Peter Mitchell, Westmount QC (+16)
650 67% Joan Czapalav, Halifax NS
                                               531 54% Carolynn Schmor, Harrison Mills BC *
648 66% Brooke Clibbon, Calgary AB
                                               529 54% Murray Brown, Agassiz BC (+2)
644 66% Joel Ellis, Kingston ON ***
                                               524 54% Frank Pinilla, Richmond Hill ON
643 66% Suzanne Benoit, Ft. Saskatchewan AB **
                                               522 53% Rick Tyson, Surrey BC '
640 66% Mabel McIntosh, Pointe Claire QC *
                                               519 53% Don MacNeill, Halifax NS (+1)
637 65% Richard Cannings, Naramata BC **
```

ABA Area Wheelchair List 976 spp. (threshold = 400 spp.)

413 42% Gordon Pringle, Ottawa ON

Photographed in the ABA area 976 spp. (threshold = 250 spp.)

Since so few made the threshold on this list, we reduced it from 400 to 250. But it did not get any takers between 250 and 400. We did get two new photographer/birders to take part though. Brian Elder of Calgary AB joins in top spot with 561 species and Mark Dennis at 436. Barry Attridge drops to 2nd and Larry Neily, who had largest increase (+7), to 3rd place.

```
561 57% Brian Elder, Calgary AB (new) 439 45% Richard Stern, Kentville NS **** 521 53% Barry Attridge, London ON (+1) 436 45% Mark Dennis, St-Lazare QC (new) 517 53% Larry Neily, Lawrencetown NS (+7)
```

North America 1995 spp. (threshold = 800 spp.)

The late Martin Edwards list still tops this category, but Mike Mulligan gained 8 to pull within 3 species in 2nd spot. Top one year gainer was Jo Ann MacKenzie with 82 new species. Brian Elder of Calgary joins the North American list at 821.

```
1583 79% Martin Edwards, Kingston ON †
                                                  1013 51% Harv Lane, Kleefeld MB
1580 79% Mike Mulligan, Calgary AB (+8)
                                                  1001 50% Phillip Cram, Calgary AB (+40)
1375 69% Paul Mackenzie, Kingston ON
                                                  1000 50% Juliette Pellerin, Boudreau West NB
                                                  977 49% Mark Dennis, St-Lazare QC
1353 68% Hugh Currie, Toronto ON (+48)
1304 65% Mike Toochin, Richmond BC (+3)
                                                  968 49% Theo Hofmann, Thornhill ON (+35)
1274 64% Jo Ann MacKenzie, Surrey BC (+82)
                                                  943 47% Eric Tull, Calgary AB
1237 62% Margaret Bain, Cobourg ON **
                                                  933 47% Gordon Grieef, Winnipeg MB (+3)
1236 62% Roger Foxall, Surrey BC (+20)
                                                   916 46% Jerry Pilny, Calgary AB
1229 62% Lorelie Mitchell, Glenboro MB ***
                                                  915 46% Mabel McIntosh, Pointe Claire QC *
1219 61% Ian Platt, London ON (+2)
                                                   902 45% Burke Korol, Barrie ON (+2)
1209 61% Olivier Barden, Québec City QC (+55)
                                                   899 45% Brooke Clibbon, Calgary AB
1209 61% Blake Maybank, White's Lake NS **
                                                   859 43% Don MacNeill, Halifax NS
1188 60% David Stirling, Victoria BC (+37)
                                                   842 42% Andrew Davis, Winnipeg MB **
1187 59% Barry Attridge, London ON (+3)
                                                   821 41% Brian Elder, Calgary AB (new)
1168 59% Richard Cannings, Naramata BC **
                                                   814 41% Larry Neily, Lawrencetown NS
1146 57% Robert Tymstra, Sarnia ON '
```



White-winged Crossbill at Lawrencetown, Annapolis County, NS on Dec. 14, 2012

World 10157 spp. (threshold = 1000 spp.)

Martin Edwards, died on Feb. 16, 2012 at age 85 on a birding trip with his son in the Amazon of Brazil, but not before he added a final seven species to his World Lifelist to reach an amazing total of 8456. It will likely be number one in this category for some time to come.

In second is Paul Mackenzie, who gained 187 species last year to reach 5530, while Hugh Currie at 5261 (+18) remained in 3rd spot and Robert Tymstra at 5166 stays at 4th. Ten now have over 4000, 20 have more than 3000, and 30 have over 2500.

The largest reported increases in 2012 came from Alfred Adamo (+270), Mike Mulligan (+244), Roger Foxall (+236) and Rolph Davis (+225), all with gains over 200. There were 12 triple digit gainers, those adding more than 100 species to their World Lifelists, up from last year's 10.

Brian Elder of Calgary AB joined the ranks of World listers last year with 3752 species, while Ray Woods of Calgary AB joined at 1987. There are now 52 names on our World list.

```
8456 83% Martin Edwards, Kingston ON †
                                                  2671 26% Theo Hofmann, Thornhill ON (+26)
5530 54% Paul Mackenzie, Kingston ON (+183)
                                                  2631 26% Mark Dennis, St-Lazare QC (+17)
                                                  2578 25% Gillian Horgan, Williamstown ON (+188)
5261 52% Hugh Currie, Toronto ON (+18)
5166 51% Robert Tymstra, Sarnia ON *
                                                  2507 25% Christopher Escott, Toronto ON
4870 48% Roger Foxall, Surrey BC (+236)
                                                  2286 23% Blake Maybank, White's Lake NS **
4629 46% Mike Toochin, Richmond BC (+144)
                                                  2266 22% Andrew Davis, Winnipeg MB **
4578 45% Jo Ann MacKenzie, Surrey BC (+28)
                                                  2102 21% Mabel McIntosh, Pointe Claire QC *
4281 42% Margaret Bain, Cobourg ON **
                                                  1987 20% Ray Woods, Calgary AB (new)
                                                  1878 18% Andrew Slater, Calgary AB (+16)
4141 41% Barry Attridge, London ON (+7)
4026 40% David Stirling, Victoria BC (+39)
                                                  1795 18% Alfred Adamo, York ON (+270)
3885 38% Eric Tull, Calgary AB (+115)
                                                  1702 17% Guy Zenaitis, Montreal QC (+409 from 2008)
3788 37% Phillip Cram, Calgary AB (+36)
                                                  1650 16% Gavin Platt, Toronto ON (+8)
3782 37% Sharon Toochin, Richmond BC (+136)
                                                  1613 16% Gordon Grieef, Winnipeg MB (+5)
3752 37% Brian Elder, Calgary AB (new)
                                                  1595 16% John Fowles, West Bolton QC (+1)
3750 37% Brooke Clibbon, Calgary AB (+115)
                                                  1537 15% Malcolm McDonald, Calgary AB (+6)
3698 36% Rolph Davis, King City ON (+225)
                                                  1523 15% Harv Lane, Kleefeld MB
3581 35% Lorelie Mitchell, Glenboro MB ***
                                                  1456 14% Joan McDonald, Calgary AB (+6)
3544 35% Mike Mulligan, Calgary AB (+244)
                                                  1453 14% Suzanne Benoit, Ft. Saskatchewan AB **
3188 31% Juliette Pellerin, Boudreau West NB (+57) 1435 14% Alex Gray, Mississauga ON
3046 30% Richard Cannings, Naramata BC **
                                                  1370 13% Peter Mitchell, Westmount QC (+39)
2913 29% Bill Crins, Peterborough ON (+125)
                                                  1363 13% Kathleen LePoer, West Bolton QC (+1)
2912 29% Olivier Barden, Québec City QC (+49)
                                                  1264 12% Don MacNeill, Halifax NS (+1)
                                                  1228 12% Don Perks, Mississauga ON ***
2792 27% Ian Platt, London ON (+77)
2768 27% Burke Korol, Barrie ON (+18)
                                                  1175 12% Frank Pinilla, Richmond Hill ON
2750 27% Rudolf Koes, Winnipeg MB (+27)
                                                  1113 11% Richard Stern, Kentville NS ****
2677 26% Martin Bowman, Williamstown ON (+187) 1043 10% Brent Schmor, Harrison Mills BC *
```

World Families 227 families (Clements) (threshold = 100 families)

The Clements Checklist of Birds of the World, 6th Edition (published by Cornell University Press, June 2007) and its updates online at http://www.birds.cornell.edu/clementschecklist are used by the CLC to find the latest information in this quickly changing field. You can download V6.7 (September 28, 2012) for free from http://www.birds.cornell.edu/clementschecklist/downloadable-clements-checklist at the Cornell website. This will allow all our members to submit current totals if they can find the time.

This year, the number of families remains at 228, but since one of these is now on the extinct list (Mohoidae), we have used the 227 figure. One family was lost and one gained; Coerebidae (Bananaquit) lost and Bucorvidae (Ground-Hornbills) gained.

While it is virtually certain that Martin Edwards had seen Ground-Hornbills and would remain at 227, there is no way for me to confirm that short of have a list of his 8456 species to check for what appear to be yearly changes in family number and structure. Because of the fluid nature of this particular list numbers that are not updated cease to be accurate very quickly. So for this category only, any listers with no updates for more than one year will be removed.

Paul MacKenzie, we **are** sure has the maximum 227 families, so he is listed first. Martin, with 226 or 227 is second, while Hugh Currie is in 3rd and Roger Foxall moves into 4th. Eric Tull moves into a tie for 5th with Mike Toochin.

The most improved totals were those of Martin Bowman and Gillian Horgan (both +8). Guy Zenaitis added 30 since his last report in 2008. We now have 10 listers above 200 and 22 over 150. New to the list this time around are Brian Elder (198) and Ray Woods (155) both of Calgary AB. We now have 30 members posting here.

```
227 100% Paul Mackenzie, Kingston ON
                                               178 78% Martin Bowman, Williamstown ON (+8)
227 100% Martin Edwards, Kingston ON †
                                                178 78% Gillian Horgan, Williamstown ON (+8)
218 96% Hugh Currie, Toronto ON
                                                171 75% Burke Korol, Barrie ON
207 91% Roger Foxall, Surrey BC (+3)
                                                161 71% Andrew Slater, Calgary AB
206 91% Mike Toochin, Richmond BC
                                                160 70% Bill Crins, Peterborough ON (+3)
206 91% Eric Tull, Calgary AB (+1)
                                                158 70% Olivier Barden, Québec City QC
204 90% Brooke Clibbon, Calgary AB (+2)
                                                155 68% Ray Woods, Calgary AB (new)
203 89% Barry Attridge, London ON
                                                139 61% Malcolm McDonald, Calgary AB
203 89% David Stirling, Victoria BC (+1)
                                                137 60% Guy Zenaitis, Montreal QC (+30 from 2008)
202 89% Phillip Cram, Calgary AB
                                                136 60% Mark Dennis, St-Lazare QC
198 87% Brian Elder, Calgary AB (new)
                                                128 56% Joan McDonald, Calgary AB
198 87% Sharon Toochin, Richmond BC
                                                120 53% Peter Mitchell, Westmount QC (+2)
193 85% Jo Ann MacKenzie, Surrey BC
                                                111 49% Gavin Platt, Toronto ON
189 83% Theo Hofmann, Thornhill ON (+1)
                                                109 48% Don MacNeill, Halifax NS
184 81% Robert Tymstra, Sarnia ON *
                                                108 48% Hary Lane, Kleefeld MB
```

***** INTERPROVINCIAL LIFELISTS *****

Interprovincial lists cover all or parts of two or more provinces or territories. The areas included here are meant to be treated as a single unit, rather than lists formed by adding provincial lists together as in the ATPAT-type lists.

I am still hoping someone will provide CLC with more accurate figures for the checklists for any of the areas that follow. Please let me know if you have any. These are approximate figures for some provincial or territorial combinations, using Denis LePage's Avibase a few years ago.

***** INTERPROVINCIAL LIFELISTS *****

Prairie Provinces (AB, MB, SK) 445 spp. - source Avibase (threshold = 250 spp.)

Rudolf Koes continues to lead this category with 379 species. The McDonald's, Joan (376) & Malcolm (375), have both overtaken Eric Tull, who drops to 4th spot. Phillip Cram, with +5, had the largest increase. New to this category are Brian Elder (338) and Theo Hofmann (250).

| 376 8 375 8 374 8 371 8 368 8 367 8 363 8 362 8 | Rudolf Koes, Winnipeg MB Joan McDonald, Calgary AB (+3) Malcolm McDonald, Calgary AB (+3) Eric Tull, Calgary AB Gordon Grieef, Winnipeg MB Harv Lane, Kleefeld MB Robert Parsons, Winnipeg MB Bill Wilson, Calgary AB (+3) Brooke Clibbon, Calgary AB | 334 326 320 319 318 305 300 294 | 75% 73% 72% 72% 71% 69% 67% 66% | Suzanne Benoit, Ft. Saskatchewan AB ** Phillip Cram, Calgary AB (+5) Burke Korol, Barrie ON Blake Maybank, White's Lake NS ** Ryan Dudragne, Regina SK (+4) Daniel Sawatzky, Regina SK (+1) Alex Gray, Mississauga ON Andrew Davis, Winnipeg MB ** Roger Foxall, Surrey BC |
|--|---|--|--|--|
| | , , , | | | |
| | · · | | | • |
| | | | | |
| 363 8 | 32% Bill Wilson, Calgary AB (+3) | 300 | 67% | Andrew Davis, Winnipeg MB ** |
| 362 8 | B1% Brooke Clibbon, Calgary AB | 294 | 66% | Roger Foxall, Surrey BC |
| 357 8 | 30% Jerry Pilny, Calgary AB | 294 | 66% | Angus MacLean, Coldbrook NS **** |
| 355 8 | 30% Wayne Neily, Tremont NS | 279 | 63% | John Zoch, Leamington ON |
| 353 7 | 79% Andrew Slater, Calgary AB | 259 | 58% | Wayne Weber, Delta BC * |
| 338 7 | 76% Brian Elder, Calgary AB (new) | 250 | 56% | Theo Hofmann, Thornhill ON (new) |
| | 76% David Stirling, Victoria BC | | | , |

All National Parks in Canada (threshold = 150 spp.)

Theo Hofmann had top gain with +10. Eric Tull continues in top spot with 372.

| 372 | Eric Tull, Calgary AB | 278 | Malcolm McDonald, Calgary AB |
|-----|-----------------------------------|-----|----------------------------------|
| 357 | Blake Maybank, White's Lake NS ** | 225 | Theo Hofmann, Thornhill ON (+10) |
| 338 | Jerry Pilny, Calgary AB | 219 | Alan Fishkin, Nanoose Bay BC |
| 307 | Angus MacLean, Coldbrook NS **** | 212 | Ryan Dudragne, Regina SK |
| 301 | Bill Wilson, Calgary AB | 209 | Larry Neily, Lawrencetown NS |
| 297 | Burke Korol, Barrie ON | 163 | Michel Chiasson, Caraquet NB |
| 297 | Wayne Neily, Tremont NS | 160 | Jolande St-Pierre, Alderwood NB |
| 278 | Joan McDonald, Calgary AB | | |

***** INTERPROVINCIAL LIFELISTS *****

Atlantic Canada (NB, NL, NS, PE) 475 spp. - source Avibase (threshold = 250 spp.)

Clarence Stevens II has the highest total here, with an impressive 426. New to the list is Fulton Lavender from Spryfield NS, joining in 2nd spot with 411. The biggest gain was by Jolande St-Pierre with +8.

```
426 90% Clarence Stevens II. Beaver Bank NS (+2)
                                                  335 71% Mike King, Eastern Passage NS ***
411 87% Fulton Lavender, Spryfield NS (new)
                                                  324 68% Jolande St-Pierre, Alderwood NB (+8)
404 85% Blake Maybank, White's Lake NS **
                                                  317 67% Wayne Neily, Tremont NS (+3)
397 84% Clarence Stevens, Sr., Dartmouth NS (+4) 316 67% Richard Leger, Shediac NB ***
372 78% Roger Foxall, Surrey BC
                                                  315 66% Michel Chiasson, Caraquet NB (+1)
372 78% Angus MacLean, Coldbrook NS ****
                                                  311 65% Ian Roseby, Wilmot NS ****
                                                  310 65% Richard Stern, Kentville NS ****
370 78% Don MacNeill, Halifax NS (+2)
366 77% Joan Czapalay, Halifax NS (+2)
                                                  299 63% Alex Gray, Mississauga ON
355 75% Hilaire Chiasson, Lamèque NB *****
                                                  295 62% Larry Neily, Lawrencetown NS (+4)
355 75% Rosita Lanteigne, Caraquet NB (+3)
                                                  288 61% Eric Tull, Calgary AB
350 74% Juliette Pellerin, Boudreau West NB
```

The Maritimes (NB, NS, PE) 462 spp. - source Avibase (threshold = 250 spp.)

As is usually the case, what is said about the previous list applies equally well to this one. The totals are somewhat lower and the order has minor differences.

```
423 92% Clarence Stevens II, Beaver Bank NS (+4)
                                                    349 73% Juliette Pellerin, Boudreau West NB
411 89% Fulton Lavender, Sprvfield NS (new)
                                                    335 73% Mike King, Eastern Passage NS ***
401 87% Blake Maybank, White's Lake NS **
                                                    324 70% Jolande St-Pierre, Alderwood NB (+8)
397 86% Clarence Stevens, Sr., Dartmouth NS (+4)
                                                   314 66% Richard Leger, Shediac NB ***
372 81% Angus MacLean, Coldbrook NS ****
                                                    314 68% Wayne Neily, Tremont NS (+3)
370 80% Don MacNeill, Halifax NS (+2)
                                                    309 67% Michel Chiasson, Caraguet NB (+1)
                                                    300 65% Ian Roseby, Wilmot NS ****
364 79% Joan Czapalay, Halifax NS (+2)
363 79% Roger Foxall, Surrey BC
                                                   292 63% Larry Neily, Lawrencetown NS (+4)
                                             279 60% Alex Gray, IVIII3300000
279 60% Eric Tull, Calgary AB
352 76% Hilaire Chiasson, Lamèque NB *****
                                                   279 60% Alex Gray, Mississauga ON
349 76% Rosita Lanteigne, Caraquet NB (+1)
```

Northern Canada (YT, NT, NU) 363 spp. - source Avibase (threshold = 130 spp.)

Alex Gray continues to lead here with 227. No activity in this category.

```
227 63% Alex Gray, Mississauga ON
209 58% Eric Tull, Calgary AB
201 55% Blake Maybank, White's Lake NS **
197 54% David Stirling, Victoria BC
194 53% Wayne Neily, Tremont NS
193 53% Andrew Davis, Winnipeg MB **

173 48% Richard Cannings, Naramata BC **
174 48% Brooke Clibbon, Calgary AB
175 48% Rolph Davis, King City ON
176 47% Theo Hofmann, Thornhill ON
177 47% Theo Hofmann, Thornhill ON
178 48% Richard Cannings, Naramata BC **
179 48% Brooke Clibbon, Calgary AB
179 48% Brooke Clibbon, Calgary AB
170 48% Brooke Clibbon, Calgary AB
171 47% Theo Hofmann, Thornhill ON
170 39% Jerry Pilny, Calgary AB
171 47% Bill Wilson, Calgary AB
```

***** INTERPROVINCIAL LIFELISTS *****

Canada North of the Arctic Circle (threshold = 80 spp.)

Alex Gray had a gain of three in 2012 to increase his lead in top spot over Theo Hofmann.

| 142 | Alex Gray, Mississauga ON (+3) | 112 | Richard Cannings, Naramata BC ** |
|-----|--------------------------------|-----|-----------------------------------|
| 138 | Theo Hofmann, Thornhill ON | 107 | Eric Tull, Calgary AB |
| 117 | Olivier Barden, Québec City QC | 95 | Blake Maybank, White's Lake NS ** |
| 117 | David Stirling, Victoria BC | 86 | Jerry Pilny, Calgary AB |

A quick word here about the "Seen in All" categories below: These are neither single regions combining provinces or territories, nor ATPAT-type lists adding together the totals from different provinces or territories within a larger region; but lists of species seen in each of the provinces or territories within a given region. For example, to add a bird to your "Seen in All 3 Territories" list, you must see it in each of the Yukon, the Northwest Territories and Nunavut. While this may seem self-evident to many, each year a few listers exhibit a bit of quite justifiable confusion over this.

Seen in All 3 Territories (threshold = 15 spp.)

Alex Gray added one species to his top list in this category.

| 95 | Alex Gray, Mississauga ON (+1) | 22 | Eric Tull, Calgary AB |
|----|-----------------------------------|----|------------------------------|
| 49 | Theo Hofmann, Thornhill ON | 18 | Andrew Davis, Winnipeg MB ** |
| 30 | Blake Mavbank, White's Lake NS ** | | |

Seen in All 10 Provinces (threshold = 50 spp.)

No change from last time, with Blake Maybank having a slim lead over Alex Gray.

| 103 | Blake Maybank, White's Lake NS ** | 95 | Eric Tull, Calgary AB |
|-----|-----------------------------------|----|-------------------------|
| 100 | Alex Gray, Mississauga ON | 76 | Wayne Neily, Tremont NS |

Seen in All 13 Provinces and Territories (threshold = 5 spp.)

Alex Gray's astounding 54 in this category continues to be number one by a **wide** margin.

| 54 | Alex Gray, Mississauga ON | 9 | Eric Tull, Calgary AB |
|----|-----------------------------------|---|------------------------------|
| 17 | Blake Maybank, White's Lake NS ** | 5 | Andrew Davis, Winnipeg MB ** |

To qualify for inclusion below, a birder must have a year list of 40% of the provincial/territorial total in most provinces; though only 30% in Prince Edward Island, Newfoundland and Labrador, the Yukon, and Northwest Territories; and only 20% for Nunavut Territory. Year List thresholds for Canada, ATPAT, ABA area and the World are 80% of the Lifelist cutoff. Bigby's are 10% less (see note under Alberta). Thresholds are shown in the table headers. Each table includes a birder's best ever Year List, as well as their qualifying 2012 Year List, if any. All 2012 Year Lists in each category are bolded. This will serve not only to aid in finding last year's lists more easily, but also to give, at a glance, an idea of an area's current level of activity.

It was a stellar year for Canadian Year Listers, with ten (up 6 from 2011) listers qualifying on the Canada list with their 2012 numbers, and fully three of them beating the old CLC record by Jerry Pilny of 407. A group from Calgary decided to do a Big Year, calling it **Fur and Feathers 500** (see more at their blog http://canadafurandfeathers.blogspot.com), with the goal of seeing 500 species of birds plus mammals in Canada during 2012. Two of the group were already CLC members, Phil Cram and Mike Mulligan. Phil persuaded the other two, Brian Elder and Ray Woods, to join. All but Mike (not a year lister!) submitted the Year Lists and each of them beat the old CLC record; Brian Elder and Ray Woods each had 431 and Phil Cram had 426. Congratulations to these four intrepid listers. The next highest effort came from last year's leader, Russell Cannings, who beat his own previous high with a total of 376. Next highest was Josh Verdermeulen's 344 (see more about that later under Ontario).

In the province/territory categories there were 31 (+10) qualifying 2012 lists. British Columbia had the most birders who exceeded the threshold for 2012, six. Alberta and Ontario each had five, while New Brunswick had four, Manitoba three, Saskatchewan and the Yukon two each; and, Quebec, Nova Scotia, Prince Edward Island, and the Northwest Territories each had one. Special mention must be made of new member David Seeler's submission of a retroactive new high Year List for PEI: 238 in 2005.

Measures for best provincial list are not really comparable from province to province; some provinces have more species, some a higher percentage of rarities, some more difficult travel conditions, etc. So each needs to be examined. Three measures we usually mention here are **top percentage of the provincial list**; **top number of species**; and **beating the previous top list in a province/territory**.

Two of the three categories were topped by the same lister, and he was a close second in the third. New member Josh Vandermeulen of Guelph ON had the **top number of species** with 344 in Ontario. Russell Cannings was a distant 2nd with 310 in BC. Two other listers beat the 300 mark, Gavin Platt with 303 in ON and Mike Toochin with 301 in BC. **Beating the previous top list in a province/territory** is the next measure. In 2012 new marks were set in two provinces, Ontario and Quebec; while in a third, SK, the record was tied. In Ontario, Josh Vandermeulen shattered by 24 the CLC mark of 320 by Alan Wormington that has stood since 1981. In Quebec, Olivier Barden beat his own 2004 top Year List of 279 by one. In Saskatchewan, Daniel Sawatzky tied Burke Korol's 1991 CLC record of 268. The **top percentage** from any list across Canada came, as it often does, from Manitoba. Rudolf Koes had 72.3% of the MB list, while Josh Vandermeulen came close to winning the triple crown with 70.6% of the Ontario list. Close also were Daniel Sawatzky having 69.1% in SK, Ilya Povalyaev having 67.9% in AB and Ryan Dudragne having 66.8% in SK.



Pine Warbler in Kentville, NS on Dec. 20, 2012

Canada 668 spp. (threshold = 280 spp.)

```
431 65% 2012 Brian Elder, Calgary AB
                                                    333 50% 1991 Gavin Platt, Toronto ON
431 65% 2012 Ray Woods, Calgary AB
                                                    333 50% 1991 Ian Platt, London ON
426 64% 2012 Phillip Cram, Calgary AB
                                                    330 49% 1999 Burke Korol, Barrie ON
                                                    327 49% 1989 Danny Tyson, Langley BC
409 61% 2007 Jerry Pilny, Calgary AB
403 60% 1998 Roger Foxall, Surrey BC
                                                    319 48% 1995 Craig McLauchlan, Whitby ON
401 60% 1992 Suzanne Benoit, Ft. Saskatchewan AB
                                                    316 47% 2012 Ilya Povalyaev, Calgary AB
391 59% 1981 Jo Ann MacKenzie, Surrey BC
                                                    311 47% 1993 Margaret Bain, Cobourg ON
381 57% 1998 Don Perks, Mississauga ON
                                                    311 47% 2006 Olivier Barden, Québec City QC
376 56% 2012 Russell Cannings, Burnaby BC
                                                    309 46% 2009 Mike King, Eastern Passage NS
372 56% 1992 John Luce, Surrey BC
                                                    309 46% 2009 Clarence Stevens, Sr., Dartmouth NS
368 55% 1990 Blake Maybank, White's Lake NS
                                                    307 46% 2004 Frank Pinilla, Richmond Hill ON
363 54% 2001 Mike Toochin, Richmond BC
                                                    306 46% 2012 Joan McDonald, Calgary AB
361 54% 1982 Richard Cannings, Naramata BC
                                                    306 46% 2012 Malcolm McDonald, Calgary AB
357 53% 2010 Andrew Davis, Winniped MB
                                                    306 46% 2001 Juliette Pellerin, Boudreau West NB
356 53% 1987 David Stirling, Victoria BC
                                                    301 45% 2002 Gordon Grieef, Winnipeg MB
355 53% 1992 Peter Mitchell, Westmount QC
                                                    301 45% 2009 Fulton Lavender, Spryfield NS
354 53% 2001 Sharon Toochin, Richmond BC
                                                    301 45% 2012 Mike Toochin, Richmond BC
353 53% 2007 Ilya Povalyaev, Calgary AB
                                                    300 45% 2012 Ryan Dudragne, Regina SK
347 52% 1978 Wayne Neily, Tremont NS
                                                    299 45% 2011 Jeremy Kimm, Victoria BC
346 52% 2001 Rudolf Koes, Winnipeg MB
                                                    299 45% 2000 Paul Mackenzie, Kingston ON
345 52% 1982 Hugh Currie, Toronto ON
                                                    294 44% 1989 Don MacNeill, Halifax NS
344 51% 2012 Joshua Vandermeulen, Guelph ON
                                                    294 44% 1986 Ian Roseby, Wilmot NS
341 51% 1978 Eric Tull, Calgary AB
                                                    291 58% 1989 Rick Tyson, Surrey BC
340 51% 2004 Joan McDonald, Calgary AB
                                                    289 43% 2003 Brent Schmor, Harrison Mills BC
340 51% 2004 Malcolm McDonald, Calgary AB
                                                    288 43% 1987 Andrew Slater, Calgary AB
340 51% 1989 Robert Parsons, Winnipeg
                                                    286 43% 1982 Harv Lane, Kleefeld MB
335 50% 2003 Bill Wilson, Calgary AB
                                                    284 43% 1990 Larry Neily, Lawrencetown NS
```

British Columbia 506 spp. (threshold = 202 spp.)

```
373 74% 2010 Russell Cannings, Burnaby BC
                                                 276 55% 2004 Brent Schmor, Harrison Mills BC
                                                 273 54% 2012 Jeremy Kimm, Victoria BC
363 72% 2001 Mike Toochin, Richmond BC
                                                 268 53% 2012 Ray Woods, Calgary AB
354 53% 2001 Sharon Toochin, Richmond BC
351 69% 2006 Roger Foxall, Surrey BC
                                                 267 53% 1996 Burke Korol, Barrie ON
331 65% 1994 John Luce, Surrey BC
                                                 266 53% 1992 Suzanne Benoit, Ft. Saskatchewan AB
                                                 266 53% 2012 Brian Elder, Calgary AB
327 65% 1989 Danny Tyson, Langley BC
                                                 261 52% 2012 Phillip Cram, Calgary AB
324 64% 1987 Richard Cannings, Naramata BC
                                                 238 47% 1995 Blake Maybank, White's Lake NS
320 63% 1979 David Stirling, Victoria BC
                                                 223 44% 1992 Peter Mitchell, Westmount QC
320 63% 1987 Wayne Weber, Delta BC
318 63% 2009 Ilya Povalyaev, Calgary AB
                                                 218 43% 1993 Laurie Rockwell, Summerland BC
315 62% 2001 Jo Ann MacKenzie, Surrey BC
                                                 214 42% 1979 Larry Neily, Lawrencetown NS
310 61% 2012 Russell Cannings, Burnaby BC
                                                 207 41% 1976 Eric Tull, Calgary AB
301 59% 2012 Mike Toochin, Richmond BC
                                                 200 40% 2000 Bill Wilson, Calgary AB
291 58% 1989 Rick Tyson, Surrey BC
```



Eurasian Wigeon drake (lower right) with several American Wigeon at the sewage lagoons in Windsor, NS on Dec. 6, 2012

Alberta 417 spp. (threshold = 167 spp.) 258 62% 1993 Eric Tull, Calgary AB 302 72% 2005 Joan McDonald, Calgary AB 301 72% 2005 Malcolm McDonald, Calgary AB 255 61% 1993 Brooke Clibbon, Calgary AB 298 71% 1989 Suzanne Benoit, Ft. Saskatchewan AB 253 61% 1994 Andrew Slater, Calgary AB 283 68% 2012 Ilya Povalyaev, Calgary AB 247 59% 2012 Bill Wilson, Calgary AB 281 67% 2003 Bill Wilson, Calgary AB 187 45% 2010 Ryan Dudragne, Regina SK 270 65% 2012 Joan McDonald, Calgary AB 183 44% 2010 Andrew Davis, Winnipeg MB 270 65% 2012 Malcolm McDonald, Calgary AB 183 44% 1996 Blake Maybank, White's Lake NS 266 64% 2007 Ray Woods, Calgary AB 183 44% 1992 Peter Mitchell, Westmount QC 262 63% 2006 Phillip Cram, Calgary AB 180 43% 2006 John Luce, Surrey BC 261 63% 2012 Brian Elder, Calgary AB 169 41% 1993 Burke Korol, Barrie ON 258 62% 2002 Alan Fishkin, Nanoose Bay BC **BIGBY** * (threshold = 125) 222 53% 2012 Bill Wilson, Calgary AB * BIGBY - Big Green Birding Year: A year list counting birds seen/heard only by means of carbon-free locomotion from home or work. See Richard Gregson's website: http://www.sparroworks.ca/bigby.html **Saskatchewan** 388 spp. (threshold = 155 spp.) 268 69% 1991 Burke Korol, Barrie ON 209 54% 1993 Suzanne Benoit, Ft. Saskatchewan AB 268 69% 2012 Daniel Sawatzky, Regina SK 191 49% 1979 Blake Maybank, White's Lake NS 259 67% 2012 Ryan Dudragne, Regina SK 178 46% 2005 Bill Wilson, Calgary AB 239 62% 1985 Harv Lane, Kleefeld MB 173 45% 2003 John Luce, Surrey BC 218 56% 2004 Peter Mitchell, Westmount QC 169 44% 1989 Rudolf Koes, Winnipeg MB **Manitoba** 393 spp. (threshold = 157 spp.) 298 76% 1988 Robert Parsons, Winnipeg MB 239 61% 2004 Peter Mitchell, Westmount QC 292 74% 2009 Rudolf Koes, Winnipeg MB 225 57% 1998 Blake Maybank, White's Lake NS 288 73% 1984 Gordon Grieef, Winnipeg MB 224 57% 1980 John Zoch, Leamington ON 284 72% 2012 Rudolf Koes, Winnipeg MB 220 56% 1980 Eric Tull, Calgary AB 282 72% 1982 Harv Lane, Kleefeld MB 193 49% 2002 Bill Wilson, Calgary AB 265 67% 1980 Wayne Neily, Tremont NS 186 47% 1999 Burke Korol, Barrie ON 256 65% 2012 Robert Parsons, Winnipeg MB 185 47% 1998 Martin Bowman, Williamstown ON 252 64% 1975 Angus MacLean, Coldbrook NS 185 47% 1998 Gillian Horgan, Williamstown ON 248 63% 2012 Gordon Grieef, Winnipeg MB 173 44% 1986 Ian Roseby, Wilmot NS 247 63% 2009 John Luce, Surrey BC 156 40% 1992 Suzanne Benoit, Ft. Saskatchewan AB **Ontario** 487 spp. (threshold = 195 spp.) 344 71% 2012 Joshua Vandermeulen, Guelph ON 276 57% 2000 Joel Ellis, Kingston ON 320 66% 1981 Alan Wormington, Leamington ON 274 56% 2001 Burke Korol, Barrie ON 319 66% 1988 William Lindley, London ON 272 56% 1991 Ian Platt, London ON 318 65% 1988 Colleen Lindley, London ON 259 53% 1983 Blake Maybank, White's Lake NS 318 65% 1995 Craig McLauchlan, Whitby ON 244 50% 2009 Jacques Bouvier, St-Isidore ON 312 64% 1995 Don Perks, Mississauga ON 241 49% 1991 Theo Hofmann, Thornhill ON 311 64% 1996 Hugh Currie, Toronto ON 239 49% 1968 Eric Tull, Calgary AB 311 64% 1996 Terry Osborne, Dundas ON 238 49% 1995 Esther Allin, Iroquois ON 306 63% 1992 Keith Burk, Blenheim ON 236 48% 2009 Joel Ellis, Kingston ON 234 48% 2012 Paul Mackenzie, Kingston ON 306 63% 2004 Frank Pinilla, Richmond Hill ON 303 62% 1992 Jim Burk, Blenheim ON 233 48% 2001 Andrew Davis, Winnipeg MB 303 62% 2012 Gavin Platt, Toronto ON 227 47% 2005 Martin Bowman, Williamstown ON

226 46% 2003 John Luce, Surrey BC

226 46% 1990 Larry Neily, Lawrencetown NS

225 46% 2012 Robert Pinilla, Cumberland ON

219 45% 2006 Olivier Barden, Québec City QC

301 62% 2007 Margaret Bain, Cobourg ON

292 60% 2012 Hugh Currie, Toronto ON

278 57% 1974 Alex Gray, Mississauga ON

284 58% 1995 Alfred Adamo, York ON

299 61% 2000 Paul Mackenzie, Kingston ON

2012 - SOME VERY BIG ONTARIO YEARS

By Hugh Currie

There has never been a year remotely like this for Ontario year listers. At least 11 birders went over the magic 300 bird species in 2012. Factors contributing to the number of big years include global warming, the modern-day ease of instant communication, and an October hurricane, plus it was a lucky year for rarities. Yet another factor was the emergence of eBird, which allowed everyone to see exactly where they stood in the race as the year wore on.

On eBird we see Brett Fried at 300, Gavin Platt 303, David Bell 303, Jeremy Hatt 305, Mark Field 309, Tyler Hoar 312, Barb Charlton 313, Stu Mackenzie 329, Andrew Keaveney 333 and Josh Vandermeulen at 344. We know also that Kevin Shackleton reached 301 and there may be others we have missed. These totals may change slightly depending on OBRC decisions.

Consider this – most years 300 would have won the crown (shouldn't there be some sort of recognition for such a major achievement?). In 2007 when Richard Pope had 304 as documented in his hilarious book "The Reluctant Twitcher", Margaret Bain was the only other at exactly 300. Perhaps his book provided another smoldering spark for this arcane activity.

Josh, who had 304 in 2011, set out to break Glenn Coady's long standing record of 338 set in 1996. He was out of province the first few days of January thereby missing a Black-throated Gray Warbler in Hamilton, but then spent almost all the rest of the year chasing reports or finding rarities. He reached 300 by May 18 with Piping Plover at Wasaga Beach. See his excellent blog at http://joshvandermeulen.blogspot.ca.

His record-setting 339th bird was Northern Fulmar at Netitishi. Although he and Alan Wormington did very well up there in late October, he would have done just as well in southern Ontario because hurricane Sandy went through at that time with its load of storm-petrels, etc. He spent April and May in the Point Pelee area, visited Rainy River, west-coast James Bay, and Netitishi Point in southern James Bay in late October. He did not get to Hudson Bay which cost him perhaps two species. In between he drove countless miles to destinations like Wawa, Ottawa, and various provincial parks especially Algonquin Park, Rondeau and Presqu'ile.

Although only 22 he is a skilled naturalist and a careful observer. He is also an excellent photographer and he succeeded in photographing exactly 300 species during the year. More recently Josh set another new record when he found 170 species in the 2012-13 Ontario winter.

Second place went to Andrew Keaveney whose year included solo visits to Rainy River for Smith's Longspur and Netitishi where he got Dovekie and Gyrfalcon. He had a scary and cold time waiting for the helicopter to return in late November. The pilot had simply forgotten for a couple of days that Andrew was still there.

Finishing third was Stu Mackenzie who is employed at Bird Studies Canada. He benefited greatly from his ability to get to the tip of Long Point. He and Jody Allair set an astounding new Ontario one-day record of 205 in late May.

Where will all this end? Right now, it is hard to imagine anyone doing better, but with speedier communications, global warming, better identification skills and faster travel as contributing factors, who can say?

Quebec 441 spp. (threshold = 176 spp.) 280 63% 2012 Olivier Barden, Québec City QC 209 47% 1986 Eric Tull, Calgary AB 272 62% 1992 Peter Mitchell, Westmount QC 190 46% 2004 Michel Chiasson, Caraguet NB 266 60% 2007 Mark Dennis, St-Lazare QC 188 46% 2007 Martin Bowman, Williamstown ON 262 59% 2000 Guy Zenaitis, Montreal QC 188 46% 2004 Rosita Lanteigne, Caraquet NB 260 59% 1976 Mabel McIntosh, Pointe Claire QC 188 46% 2004 Jolande St-Pierre, Alderwood NB 236 54% 1988 John Luce, Surrey BC 184 42% 1983 Blake Maybank, White's Lake NS 228 52% 1985 Ian Roseby, Wilmot NS **BIGBY** (threshold = 138) 171 38% 2008 Olivier Barden, Québec City QC **New Brunswick** 413 spp. (threshold = 165 spp.) 207 50% 2009 Frank Branch, Trudel NB 253 61% 2005 Jocelyne Godin, Bertrand NB 240 58% 2007 Juliette Pellerin, Boudreau West NB 204 49% 2002 Michel Chiasson, Caraguet NB 228 55% 2009 Jolande St-Pierre, Alderwood NB 204 49% 2012 Juliette Pellerin, Boudreau West NB 223 54% 2012 Jolande St-Pierre, Alderwood NB 203 49% 2012 Denise Godin, Bertrand NB 217 53% 1997 Hilaire Chiasson, Lamèque NB 199 48% 1985 Angus MacLean, Coldbrook NS 217 53% 2007 Richard Leger, Shediac NB 178 43% 2012 Rosita Lanteigne, Caraquet NB 215 52% 1995 Rosita Lanteigne, Caraguet NB 176 43% 2001 Jude Larocque, Coteau Road NB 212 51% 1973 Eric Tull, Calgary AB 173 42% 2009 Richard Leger, Shediac NB 51% 2008 Denise Godin, Bertrand NB **Nova Scotia** 473 spp. (threshold = 189 spp.) 309 65% 2009 Mike King, Eastern Passage NS 249 53% 1988 Don MacNeill, Halifax NS 309 65% 2009 Clarence Stevens, Sr., Dartmouth NS 241 51% 1995 Angus MacLean, Coldbrook NS 308 65% 2009 Clarence Stevens II, Beaver Bank NS 241 51% 2012 Clarence Stevens, Sr., Dartmouth NS 301 64% 2009 Fulton Lavender, Spryfield NS 229 48% 2004 Ian Roseby, Wilmot NS 275 58% 1998 Murray Newell, Clark's Harbour NS 227 48% 2005 Suzanne Borkowski, Halifax NS 273 58% 1993 Blake Maybank, White's Lake NS 209 44% 1982 Larry Neily, Lawrencetown NS 268 57% 2005 Joan Czapalay, Halifax NS 205 43% 2006 Wayne Neily, Tremont NS 268 57% 1998 John Nickerson, Clark's Harbour NS **Prince Edward Island** 358 spp. (threshold = 107 spp.) 121 34% 1978 Eric Tull, Calgary AB 238 66% 2005 David Seeler, Charlottetown PE 203 57% 2012 David Seeler, Charlottetown PE 107 30% 1993 Alex Gray, Mississauga ON 185 52% 1973 Angus MacLean, Coldbrook NS 107 30% 2009 John Luce, Surrey BC 152 42% 1999 Hilaire Chiasson, Lamèque NB 105 29% 1978 Wayne Neily, Tremont NS 128 36% 1994 Blake Maybank, White's Lake NS **Newfoundland and Labrador** 406 spp. (threshold = 122 spp.) 225 55% 1984 Blake Maybank, White's Lake NS 139 34% 1978 Wayne Neily, Tremont NS 218 54% 1998 Doug Phelan, St. John's NL 120 30% 1992 Alex Gray, Mississauga ON 176 43% 2006 Peter Mitchell, Westmount QC **Yukon Territory** 312 spp. (threshold = 94 spp.) 152 49% 2011 Peter Mitchell, Westmount QC 117 38% 1995 Joan McDonald, Calgary AB 137 44% 1995 Richard Cannings, Naramata BC 117 38% 1995 Malcolm McDonald, Calgary AB 131 42% 1996 Alex Gray, Mississauga ON 112 36% 1991 Blake Maybank, White's Lake NS 130 42% 1975 Wayne Neily, Tremont NS 106 34% 2012 Phillip Cram, Calgary AB 130 42% 2009 Bill Wilson, Calgary AB 103 33% 2012 Ray Woods, Calgary AB

119 38% 2003 Eric Tull, Calgary AB

Northwest Territories 323 spp. (threshold = 97 spp.)

```
155 48% 1973 Alan Wormington, Leamington ON
141 44% 2001 Andrew Davis, Winnipeg MB
133 41% 2011 Peter Mitchell, Westmount QC
130 40% 1976 Wayne Neily, Tremont NS
127 39% 1999 Eric Tull, Calgary AB
123 38% 2012 Brian Elder, Calgary AB
110 34% 2006 Olivier Barden, Québec City QC
```

Nunavut Territory 270 spp. (threshold = 54 spp.)

62 23% 2009 Alex Gray, Mississauga ON

ATPAT Sum of Highest Provincial & Territorial Year Lists 5187 spp. (threshold = 800 spp.)

This list is the total of all your best provincial and territorial Year Lists added together regardless of the year (13 if you have them all). Not surprisingly, the names Maybank and Tull figure prominently on this list. We have a new lister here this year, Ray Woods from Calgary joins at a very good 1623.

| 2222 43% | Blake Maybank, White's Lake NS ** | 1321 | 25% | Gordon Grieef, Winnipeg MB |
|----------|--|------|-----|------------------------------|
| 2163 42% | Eric Tull, Calgary AB | 1311 | 25% | Peter Mitchell, Westmount QC |
| 1800 35% | Wayne Neily, Tremont NS | 1205 | 23% | Rudolf Koes, Winnipeg MB |
| | Andrew Davis, Winnipeg MB ** | 1123 | 22% | Joan McDonald, Calgary AB |
| 1731 33% | Alex Gray, Mississauga ON | 1122 | 22% | Malcolm McDonald, Calgary AB |
| 1627 31% | Bill Wilson, Calgary AB | 992 | 19% | Don MacNeill, Halifax NS |
| 1623 31% | Ray Woods, Calgary AB (new) | 983 | 19% | Harv Lane, Kleefeld MB |
| 1560 30% | Burke Korol, Barrie ON | 910 | 18% | Ryan Dudragne, Regina SK |
| 1418 27% | Larry Neily, Lawrencetown NS | 879 | 17% | Robert Parsons, Winnipeg MB |
| 1345 26% | Suzanne Benoit, Ft. Saskatchewan AB ** | | | |

ATPAT Sum of Provincial & Territorial Year Lists in a Single Year 5187 spp. (threshold = 700 spp.)

This is the best combination of provincial and territorial Year Lists from a single year. Three of our Canadian Big Year listers, not surprisingly, have joined this year in spots one, two and three. Brian Elder was first with 1645, Ray Woods next at 1590 and Phil Cram third with 1557. Bravo! Obviously Brian and Phil missed the last list; and all three the following one. Next year, eh.

| 1645 | 32% | 2012 | Brian Elder, Calgary AB | 1074 | 21% | 1992 | Alex Gray, Mississauga ON |
|------|-----|------|--------------------------------|------|-----|------|----------------------------|
| 1590 | 31% | 2012 | Ray Woods, Calgary AB | 960 | 19% | 2004 | Gordon Grieef, Winnipeg MB |
| 1557 | 30% | 2012 | Phillip Cram, Calgary AB | 840 | 16% | 1989 | Rudolf Koes, Winnipeg MB |
| 1423 | 27% | 2010 | Andrew Davis, Winnipeg MB | 812 | 16% | 1995 | Burke Korol, Barrie ON |
| 1367 | 26% | 1990 | Blake Maybank, White's Lake NS | 768 | 15% | 2006 | John Luce, Surrey BC |
| 1179 | 23% | 1981 | Eric Tull, Calgary AB | 725 | 14% | 2002 | Bill Wilson, Calgary AB |
| 1172 | 23% | 1978 | Wavne Neily, Tremont NS | | | | |

Total Ticks (All Canadian Provinces and Territories, US States (except Hawaii), DC and St. Pierre & Miquelon Added Together) in a Single Year 28105 spp. (threshold = 1000 spp.)

No changes.

```
1580 6% 2008 Eric Tull, Calgary AB 1371 5% 1980 Larry Neily, Lawrencetown NS
```

ABA Area 976 spp. (threshold = 400 spp.)

Russell Cannings had the only qualifier with a 483 ABA Year List. That makes three years running for Russ. Awesome!

```
628 64% 2006 Jerry Pilny, Calgary AB
                                                   456 47% 2004 Joan McDonald, Calgary AB
544 56% 1991 Suzanne Benoit, Ft. Saskatchewan AB
                                                   456 47% 2004 Malcolm McDonald, Calgary AB
532 55% 1998 Mike Austin, Friendswood TX
                                                   449 46% 1998 Blake Maybank, White's Lake NS
516 53% 2010 Russell Cannings, Burnaby BC
                                                   446 46% 2002 John Luce, Surrey BC
502 51% 1996 Mike Toochin, Richmond BC
                                                   439 45% 1997 David Stirling, Victoria BC
483 49% 2012 Russell Cannings, Burnaby BC
                                                   437 45% 2001 Juliette Pellerin, Boudreau West NB
480 49% 2000 Hilaire Chiasson, Lamèque NB
                                                   426 44% 1991 Rudolf Koes, Winnipeg MB
480 49% 1970 Wayne Weber, Delta BC
                                                   420 43% 1997 Robert Parsons, Winnipeg MB
475 49% 1993 Gavin Platt, Toronto ON
                                                   418 43% 1977 Eric Tull, Calgary AB
475 49% 1993 Ian Platt, London ON
                                                   416 43% 2005 Frank Pinilla, Richmond Hill ON
463 47% 1978 Wayne Neily, Tremont NS
                                                   413 42% 1995 William Lindley, London ON
462 47% 1983 Jo Ann MacKenzie, Surrey BC
                                                   408 42% 1995 Burke Korol, Barrie ON
459 47% 2004 Andrew Davis, Winnipeg MB
                                                   408 42% 1980 Larry Neily, Lawrencetown NS
459 47% 2005 Bill Wilson, Calgary AB
                                                   401 41% 1982 Hugh Currie, Toronto ON
```

North America 1995 spp. (threshold = 600 spp.)

Mike Toochin still leads at 877. No action here again this year.

```
877 44% 1999 Mike Toochin, Richmond BC
759 38% 2003 Olivier Barden, Québec City QC
710 36% 2002 Phillip Cram, Calgary AB
660 33% 2001 Eric Tull, Calgary AB
```

World 10157 spp. (threshold = 800 spp.)

The late Martin Edwards' 2170 species is still the standard here for which to aim. The top and only qualifying world year list for 2012 comes from Mike Toochin with 1008.

| 2170 | 21% | 2007 | Martin Edwards, Kingston ON † | 1029 | 10% | 2011 | Brooke Clibbon, Calgary AB |
|------|-----|------|-------------------------------------|------|-----|------|-------------------------------------|
| 1675 | 16% | 2003 | Mike Toochin, Richmond BC | 1008 | 10% | 2012 | Mike Toochin, Richmond BC |
| 1364 | 13% | 2008 | Phillip Cram, Calgary AB | 1004 | 10% | 2010 | Rudolf Koes, Winnipeg MB |
| 1308 | 13% | 2002 | Hugh Currie, Toronto ON | 976 | 10% | 2000 | Martin Bowman, Williamstown ON |
| 1279 | 13% | 2003 | Juliette Pellerin, Boudreau West NB | 939 | 9% | 1987 | David Stirling, Victoria BC |
| 1152 | 11% | 1988 | Roger Foxall, Surrey BC | 936 | 9% | 2000 | Gillian Horgan, Williamstown ON |
| 1079 | 11% | 2006 | Olivier Barden, Québec City QC | 932 | 9% | 1999 | Burke Korol, Barrie ON |
| 1048 | 10% | 2006 | Jo Ann MacKenzie, Surrey BC | 926 | 9% | 1994 | Suzanne Benoit, Ft. Saskatchewan AB |
| 1046 | 10% | 2011 | Eric Tull, Calgary AB | 915 | 9% | 2007 | Mark Dennis, St-Lazare QC |
| 1032 | 10% | 2004 | Andrew Davis, Winnipeg MB | | | | |

World Families 227 families (Clements) (threshold = 90 families)

Eric Tull beat his 2011 total of 116 by one and has the only qualifying list for 2012. Mike Toochin's 151 is still tops for a single year.

```
151 67% 2003 Mike Toochin, Richmond BC
118 52% 2006 Sharon Toochin, Richmond BC
132 58% 2008 Phillip Cram, Calgary AB
118 52% 2006 Sharon Toochin, Richmond BC
117 52% 2012 Eric Tull, Calgary AB
```

***** INTERPROVINCIAL YEAR LISTS *****

Prairie Provinces (AB, MB, SK) 445 spp. - source Avibase (threshold = 200 spp.)

In 2012, new member Brian Elder had the best Prairie Year List with 277. An amazing eight others also qualified with their 2012 lists, four of them at 270 or more.

| 309 | 69% | Rudolf Koes, Winnipeg MB | 271 | 61% | 2012 | Malcolm McDonald, Calgary AB |
|-----|----------|------------------------------|-----|-----|------|--------------------------------|
| 302 | 68% 2005 | Joan McDonald, Calgary AB | 270 | 61% | 2012 | Phillip Cram, Calgary AB |
| 301 | 68% 2005 | Malcolm McDonald, Calgary AB | 270 | 61% | 2012 | Daniel Sawatzky, Regina SK |
| 299 | 67% 1987 | Robert Parsons, Winnipeg MB | 269 | 60% | 2010 | Ryan Dudragne, Regina SK |
| 297 | 67% 2002 | Bill Wilson, Calgary AB | 259 | 58% | 2012 | Ryan Dudragne, Regina SK |
| 288 | 65% 1984 | Gordon Grieef, Winnipeg MB | 259 | 58% | 1980 | Eric Tull, Calgary AB |
| 282 | 63% 1982 | Harv Lane, Kleefeld MB | 256 | 58% | 2012 | Robert Parsons, Winnipeg MB |
| 278 | 62% | Burke Korol, Barrie ON | 251 | 56% | 2012 | Gordon Grieef, Winnipeg MB |
| 277 | 62% 2012 | Brian Elder, Calgary AB | 247 | 56% | 2012 | Bill Wilson, Calgary AB |
| 271 | 61% 2012 | Joan McDonald, Calgary AB | 245 | 55% | 1990 | Blake Maybank, White's Lake NS |

Atlantic Canada (NB, NL, NS, PE) 475 spp. - source Avibase (threshold = 200 spp.)

Mike King and Clarence Stevens, Sr. still have the top lists in this category. Clarence Stevens, Sr. submitted the only qualifying Year List here with a 241.

| 309 | 65% 20 | 009 | Mike King, Eastern Passage NS | 250 | 53% | 1988 | Don MacNeill, Halifax NS |
|-----|--------|------|-------------------------------------|-----|-----|------|-------------------------------------|
| 309 | 65% 20 | 009 | Clarence Stevens, Sr., Dartmouth NS | 241 | 51% | 2012 | Clarence Stevens, Sr., Dartmouth NS |
| 308 | 65% 20 | 2009 | Clarence Stevens II, Beaver Bank NS | 240 | 51% | 2007 | Juliette Pellerin, Boudreau West NB |
| 301 | 63% 20 | 009 | Fulton Lavender, Spryfield NS | 223 | 47% | 1972 | Eric Tull, Calgary AB |
| 278 | 59% 19 | 993 | Blake Maybank, White's Lake NS | 212 | 46% | 1982 | Larry Neily, Lawrencetown NS |
| 268 | 56% 20 | 005 | Joan Czapalay, Halifax NS | | | | |

The Maritimes (NB, NS, PE) 462 spp. - source Avibase (threshold = 200 spp.)

Ditto the previous list.

| 309 | 67% | 2009 | Mike King, Eastern Passage NS | 250 | 54% | 1988 | Don MacNeill, Halifax NS |
|-----|-----|------|-------------------------------------|-----|-----|------|-------------------------------------|
| 309 | 67% | 2009 | Clarence Stevens, Sr., Dartmouth NS | 241 | 52% | 2012 | Clarence Stevens, Sr., Dartmouth NS |
| 308 | 65% | 2009 | Clarence Stevens II, Beaver Bank NS | 240 | 52% | 2007 | Juliette Pellerin, Boudreau West NB |
| 301 | 63% | 2009 | Fulton Lavender, Spryfield NS | 223 | 48% | 1972 | Eric Tull, Calgary AB |
| 278 | 60% | 1993 | Blake Maybank, White's Lake NS | 212 | 46% | 1982 | Larry Neily, Lawrencetown NS |
| 268 | 58% | 2005 | Joan Czapalay, Halifax NS | | | | |

Northern Canada (YT, NT, NU) 363 spp. - source Avibase (threshold = 100 spp.)

No reports for 2012. Alex Gray still has top list (I wonder what year it was).

| 144 | 40% | | Alex Gray, Mississauga ON | 121 | 33% | 1995 | Joan McDonald, Calgary AB |
|-----|-----|------|---------------------------|-----|-----|------|--------------------------------|
| 141 | 39% | 2001 | Andrew Davis, Winnipeg MB | 121 | 33% | 1995 | Malcolm McDonald, Calgary AB |
| 138 | 38% | 1999 | Eric Tull, Calgary AB | 115 | 32% | 2007 | Blake Maybank, White's Lake NS |
| 135 | 37% | 2009 | Bill Wilson, Calgary AB | | | | |

***** INTERPROVINCIAL YEAR LISTS *****

Canada North of the Arctic Circle (threshold = 65 spp.)

In 2012 new member Brian Elder submitted the only list (75) for the far north. Olivier Barden's 105 in 2006 is still tops.

| 105 | 2006 Olivier Barden, Québec City QC | 75 | 2012 Brian Elder, Calgary AB |
|-----|-------------------------------------|----|-------------------------------------|
| 93 | Alex Gray, Mississauga ON | 69 | 2007 Blake Maybank, White's Lake NS |
| 76 | 1981 Fric Tull, Calgary AB | | |

All National Parks (threshold = 120 spp.)

Blake Maybank still sits at the top of this list, despite repeated hints of how easy it would be for several Pelee birders to submit higher lists. No 2012 Year Lists.

| 197 | 1990 Blake Maybank, White's Lake NS | 141 | 2006 Bill Wilson, Calgary AB |
|-----|-------------------------------------|-----|-------------------------------|
| 182 | 1973 Eric Tull, Calgary AB | 121 | 2009 Ryan Dudragne, Regina SK |
| 154 | Burke Korol, Barrie ON | | |



Phil Cram, Brian Elder, Ray Woods & Mike Mulligan on the Fur and Feathers 2012 Big Year (Photo taken Jan. 4, 2012 at Fish Creek Provincial Park, AB courtesy the team)

DAY LISTS

Finding as many species as possible during one calendar day, a mere 24 hours, is a challenge to stamina as well as bird finding skills. As with Year Lists, a birder's best ever Day List and their best Day List for 2012, if any, are both reported in the same table. To be published, Day Lists have to make thresholds of 15% for Nunavut; 20% for PEI, Newfoundland and Labrador, and the Northwest and Yukon Territories; and 30% for the other provinces. Thresholds are shown in the table headers.

No Day Lists were submitted for 2012. The paucity of Day Lists over the past few years only serves to point out the degree of difficulty involved.

| British Columbia | | 506 spp. (threshold = 152 s | pp.) | | | | | | |
|---|---|---|---|---|---|--|--|--|--|
| 202 40% 196 39% 196 39% 167 33% | 18-May-11 23-May-95 23-May-93 22-May-88 | Russell Cannings, Burnaby BC Richard Cannings, Naramata BC Blake Maybank, White's Lake NS Laurie Rockwell, Summerland BC | 162 155 155 151 | 32% 31% 31% 30% | 21-May-00 18-May-86 18-May-86 12-May-91 | Roger Foxall, Surrey BC Jo Ann MacKenzie, Surrey BC Wayne Weber, Delta BC Danny Tyson, Langley BC | | | |
| Alberta 417 spp. (threshold = 125 spp.) | | | | | | | | | |
| 165 40% 151 36% 138 33% | 24-May-96 05-Jun-06 26-May-90 | Blake Maybank, White's Lake NS Phillip Cram, Calgary AB Suzanne Benoit, Ft. Saskatchewan AB | 137 137 | | 19-May-10 27-May-78 | Andrew Davis, Winnipeg MB Eric Tull, Calgary AB | | | |
| Saskatchewan 388 spp. (threshold = 116 spp.) | | | | | | | | | |
| 160 39% | 01-Jun-86 | Harv Lane, Kleefeld MB | 140 | 34% | 26-May-95 | Blake Maybank, White's Lake NS | | | |
| Manitoba 393 spp. (threshold = 118 spp.) | | | | | | | | | |
| 213 54% 204 52% 176 45% 170 43% 170 43% | 31-May-08 23-May-87 26-May-10 07-Jun-87 27-May-80 | Rudolf Koes, Winnipeg MB Gordon Grieef, Winnipeg MB Andrew Davis, Winnipeg MB Roger Foxall, Surrey BC Wayne Neily, Tremont NS | 162 156 146 117 | 41% 40% 37% 30% | 27-May-80 14-May-90 28-May-83 29-May-99 | Eric Tull, Calgary AB Blake Maybank, White's Lake NS John Zoch, Leamington ON Burke Korol, Barrie ON | | | |
| Ontario 487 spp. (threshold = 146 spp.) | | | | | | | | | |
| 186 38% 182 37% 176 36% 175 36% 175 36% 175 36% 174 36% | 11-May-79 18-May-96 26-May-08 27-May-00 18-May-96 18-May-97 18-May-07 | Alan Wormington, Leamington ON Margaret Bain, Cobourg ON Frank Pinilla, Richmond Hill ON Bruce Brydon, Holland Landing ON Jim Burk, Blenheim ON Keith Burk, Blenheim ON Gavin Platt, Toronto ON Ian Platt, London ON | 161 158 156 154 152 152 149 | 33% 32% 32% 32% 31% 31% 31% | 25-May-02 26-May-01 11-May-96 11-May-96 20-May-73 19-May-78 18-May-09 | Burke Korol, Barrie ON Paul Mackenzie, Kingston ON Hugh Currie, Toronto ON Alfred Adamo, York ON Martin Edwards, Kingston ON † Alex Gray, Mississauga ON Andrew Davis, Winnipeg MB | | | |

DAY LISTS

Quebec 441 spp. (threshold = 132 spp.)

174 38% 26-May-07 Olivier Barden, Québec City QC 143 31% 29-May-99 Daniel St-Hilaire, Hull QC

160 35% 28-May-05 Mark Dennis, St-Lazare QC

New Brunswick 413 spp. (threshold = 124 spp.)

124 30% 07-Jun-06 Juliette Pellerin, Boudreau West NB

Nova Scotia 473 spp. (threshold = 142 spp.)

146 31% 23-Jun-99 Clarence Stevens II, Beaver Bank NS 140 30% 04-Jun-94 Blake Maybank, White's Lake NS

144 31% 04-Jun-98 Fulton Lavender, Halifax NS

Prince Edward Island 358 spp. (threshold = 72 spp.)

128 36% 28-May-94 Blake Maybank, White's Lake 86 24% 20-May-81 Eric Tull, Calgary AB

86 24% 02-Jun-83 Alex Gray, Mississauga ON

Newfoundland and Labrador 406 spp. (threshold = 81 spp.)

106 26% 02-Sep-84 Blake Maybank, White's Lake NS

Yukon Territory 312 spp. (threshold = 62 spp.)

67 22% 22-Aug-92 Richard Cannings, Naramata BC 61 20% 03-Jul-76 Eric Tull, Calgary AB

66 21% 09-Jun-96 Alex Gray, Mississauga ON

Northwest Territories 323 spp. (threshold = 65 spp.)

75 23% 16-Jun-89 Alex Gray, Mississauga ON 69 21% 02-Jun-99 Eric Tull, Calgary AB

Nunavut 270 spp. (threshold = 41 spp.)

63 23% 10-Jun-02 Robert Tymstra, Sarnia ON 48 18% 14-Jun-09 Alex Gray, Mississauga ON

ATPAT Sum of Highest Provincial & Territorial Day Lists 5187 spp. (threshold = 640 spp.)

1458 28% Blake Maybank, White's Lake NS ** 896 17% Rudolf Koes, Winnipeg MB

1198 23% Eric Tull, Calgary AB 831 16% Gordon Grieef, Winnipeg MB

1137 22% Alex Gray, Mississauga ON

***** INTERPROVINCIAL DAY LISTS *****

Canada North of the Arctic Circle (threshold = 45 spp.)

52 24-Jun-08 Olivier Barden, Québec City QC

For the purposes of this section, except as otherwise noted, Winter is defined as the three months of December, January & February. All Winter Lifelists are reported as of the end of 2012. Single Winter Lists are of species seen during one winter. Listed are a birder's best ever Single Winter List and their qualifying Single Winter List for 2011-12, if any. The thresholds for Winter Lifelists are 25% for Canada, British Columbia and Ontario; 10% for Nunavut; 15% for PEI, Newfoundland and Labrador, and the other territories; and 20% for the rest of the provinces. Thresholds for Single Winter Lists are 5% less. All Single Winter Lists for 2011-12 in each category are bolded. Thresholds are shown in the table headers for each jurisdiction. Christmas Bird Count lists, being mostly, or wholly, within the winter season, will be found toward the end of the regular Winter List section. Winter season lists (based on the sun) follow those.

***** WINTER LIFELISTS *****

Canada 668 spp. (threshold = 167 spp.)

The top gainer in 2012 in Canada the winter lifelist category was Mike Toochin who added nine. Jeremy Kimm added 8 and Larry Neily 7. Alex Gray gained 4 to gain 2 more on second place holder, John Luce, who added only 2. Jo Ann MacKenzie remained at 299 and in third place. Ray Woods of Calgary joins this list with 201, giving us 33 birders on this list.

```
Alex Grav. Mississauga ON (+4)
                                                           Angus MacLean, Coldbrook NS ****
                                                227
                                                     34%
305 46%
          John Luce, Surrey BC (+2)
                                                225
                                                     34%
                                                           Russell Cannings, Burnaby BC
299 45%
          Jo Ann MacKenzie, Surrey BC
                                                224
                                                     34%
                                                           Craig McLauchlan, Whitby ON
293 44%
         Hue MacKenzie, Surrey BC †
                                                221
                                                     33%
                                                           Clarence Stevens, Sr., Dartmouth NS (+5)
          Blake Maybank, White's Lake NS **
292 44%
                                                216
                                                     32%
                                                           Don MacNeill, Halifax NS
          Don Perks, Mississauga ON ***
                                                     32%
291
    44%
                                                216
                                                           Larry Neily, Lawrencetown NS (+7)
          Danny Tyson, Langley BC (+5)
285 43%
                                                214
                                                     32%
                                                           Jerry Pilny, Calgary AB
283 42%
          Mike Toochin, Richmond BC (+9)
                                                     32%
                                                           Rudolf Koes, Winnipeg MB
                                                213
261 39%
          David Stirling, Victoria BC
                                                213 32%
                                                           Allen Woodliffe, Chatham ON *
                                                           Brent Schmor, Harrison Mills BC *
254 38%
          Rick Tyson, Surrey BC *
                                                205 31%
    38%
          Wayne Weber, Delta BC *
                                                201
                                                     30%
                                                           Ray Woods, Calgary AB (new)
254
    38%
          Hugh Currie, Toronto ON
                                                     29%
                                                           Robert Parsons, Winnipeg MB
251
                                                195
          Burke Korol, Barrie ON
243
    36%
                                                193
                                                     29%
                                                           Bill Wilson, Calgary AB (+1)
                                                           Mike King, Eastern Passage NS ***
243
    36%
          Joan McDonald, Calgary AB
                                                188
                                                     28%
    36%
          Malcolm McDonald, Calgary AB
                                                184
                                                     36%
                                                           Jeremy Kimm, Victoria BC (+8)
243
                                                           Frank Pinilla, Richmond Hill ON
237
    35%
          Eric Tull, Calgary AB
                                                168 25%
233
    35%
          Richard Cannings, Naramata BC **
```



Marbled Godwit at Wolfville, NS on Sep. 11, 2012

***** WINTER LIFELISTS *****

British Columbia 506 spp. (threshold = 127 spp.)

Danny Tyson stays on top with 285, having added 5 in 2012, however Mike Toochin added 9 (the largest gain in 2012) and pulls to within 3 species in 2nd spot. Eight listers have over 250 species here. No one new on the list this year.

| 285 | 56% | Danny Tyson, Langley BC (+5) | 199 | 39% | Burke Korol, Barrie ON |
|-----|-----|-----------------------------------|-----|-----|-----------------------------------|
| 282 | 56% | Mike Toochin, Richmond BC (+9) | 187 | 37% | Joan McDonald, Calgary AB |
| 274 | 54% | John Luce, Surrey BC (+3) | 187 | 37% | Malcolm McDonald, Calgary AB |
| 255 | 50% | Hue MacKenzie, Surrey BC † | 184 | 36% | Jeremy Kimm, Victoria BC (+8) |
| 254 | 50% | Rick Tyson, Surrey BC * | 183 | 36% | Alex Gray, Mississauga ON |
| 252 | 50% | David Stirling, Victoria BC | 165 | 33% | Eric Tull, Calgary AB |
| 252 | 50% | Wayne Weber, Delta BC * | 160 | 32% | Laurie Rockwell, Summerland BC |
| 251 | 50% | Jo Ann MacKenzie, Surrey BC | 137 | 27% | Bill Wilson, Calgary AB (+1) |
| 225 | 44% | Russell Cannings, Burnaby BC | 136 | 27% | Jerry Pilny, Calgary AB |
| 216 | 43% | Richard Cannings, Naramata BC ** | 135 | 27% | Blake Maybank, White's Lake NS ** |
| 205 | 41% | Brent Schmor, Harrison Mills BC * | 132 | 26% | Robert Parsons, Winnipeg MB |

Alberta 417 spp. (threshold = 83 spp.)

The McDonalds remain solidly in the lead in Alberta with 161 each. A gain of 2 by Bill Wilson was the only gain.

| 161 | 39% | Joan McDonald, Calgary AB | 127 | 30% | Phillip Cram, Calgary AB |
|-----|-----|------------------------------|-----|-----|--|
| 161 | 39% | Malcolm McDonald, Calgary AB | 109 | 26% | Eric Tull, Calgary AB |
| 141 | 34% | Bill Wilson, Calgary AB (+2) | 98 | 24% | Suzanne Benoit, Ft. Saskatchewan AB ** |

Saskatchewan 388 spp. (threshold = 78 spp.)

Ryan Dudragne remains in the lead in this category and Burke Korol is second. However, the largest gain in 2012 (+17) was from Dan Sawatzky, who is now only one behind Burke and ten off the lead.

```
118 30% Ryan Dudragne, Regina SK (+2) 108 28% Daniel Sawatzky, Regina SK (+17) 109 28% Burke Korol, Barrie ON
```

Manitoba 393 spp. (threshold = 79 spp.)

In 2012 the only gain was of 3 by Gordon Grieef. Rudolf Koes continues to lead.

```
    143 36% Rudolf Koes, Winnipeg MB
    122 31% Gordon Grieef, Winnipeg MB (+3)
    132 34% Robert Parsons, Winnipeg MB
```

***** WINTER LIFELISTS *****

Ontario 487 spp. (threshold = 122 spp.)

Alan Wormington stayed in top spot. Gordon Payne had the largest one year gain, at +17.

| 286 | 59% | Alan Wormington, Leamington ON (+2) | 190 | 39% | Joshua Vandermeulen, Guelph ON (new) |
|-----|-----|-------------------------------------|-----|-----|--------------------------------------|
| 278 | 57% | Don Perks, Mississauga ON *** | 187 | 38% | Gavin Platt, Toronto ON |
| 248 | 51% | Alfred Adamo, York ON (+6) | 181 | 37% | Gordon Payne, London ON (+17) |
| 247 | 51% | Hugh Currie, Toronto ON | 177 | 36% | Paul Mackenzie, Kingston ON |
| 241 | 49% | Keith Burk, Blenheim ON | 168 | 34% | Frank Pinilla, Richmond Hill ON |
| 226 | 46% | Margaret Bain, Cobourg ON ** | 159 | 33% | Joel Ellis, Kingston ON *** |
| 225 | 46% | Alex Gray, Mississauga ON (+5) | 149 | 31% | Burke Korol, Barrie ON (+10 - 2 yrs) |
| 224 | 46% | Jim Burk, Blenheim ON (+1) | 135 | 28% | Eric Tull, Calgary AB |
| 216 | 44% | Craig McLauchlan, Whitby ON | 127 | 26% | Larry Neily, Lawrencetown NS (+1) |
| 213 | 44% | Allen Woodliffe, Chatham ON * | 120 | 25% | Blake Maybank, White's Lake NS ** |
| 193 | 40% | Ian Platt, London ON | | | |

Quebec 441 spp. (threshold = 88 spp.)

Olivier Barden added 8 (the sole gain) last winter and has increased his hold on top spot. Mark Dennis joins the group this year at a fine 133.

| 188 | 43% | Olivier Barden, Québec City, QC (+8) | 103 | 23% | Eric Tull, Calgary AB |
|-----|-----|--------------------------------------|-----|-----|------------------------------|
| 179 | 41% | Mabel McIntosh, Pointe Claire QC * | 94 | 21% | Larry Neily, Lawrencetown NS |
| 133 | 30% | Mark Dennis, St-Lazare QC (new) | | | |

New Brunswick 413 spp. (threshold = 83 spp.)

Jolande St-Pierre had the top gain (+13). Hilaire Chiasson and his late wife Rose-Aline still share top spot in NB at 162. Rosita Lanteigne is 3rd only 11 back.

| 162 | 39% | Hilaire Chiasson, Lamèque NB ***** | 131 | 32% | Michel Chiasson, Caraquet NB (+4) |
|-----|-----|---|-----|-----|-----------------------------------|
| 162 | 39% | Rose-Aline Chiasson, Lamèque NB † | 96 | 23% | Denise Godin, Bertrand NB |
| 151 | 37% | Rosita Lanteigne, Caraquet NB (+11 - 2 yrs) | 93 | 23% | Eric Tull, Calgary AB |
| 147 | 36% | Jolande St-Pierre, Alderwood NB (+13) | 92 | 22% | Angus MacLean, Coldbrook NS **** |
| 142 | 34% | Juliette Pellerin, Boudreau West NB (+5) | 90 | 22% | Jude Larocque, Coteau Road NB |

Nova Scotia 473 spp. (threshold = 95 spp.)

Blake Maybank stays in top spot. Larry Neily reported the largest gain, a +16.

```
248 52% Blake Maybank, White's Lake NS **
236 50% John Nickerson, Clark's Harbour NS *****
221 47% Clarence Stevens, Sr., Dartmouth NS (+5)
216 46% Don MacNeill, Halifax NS
210 44% Angus MacLean, Coldbrook NS ****
194 41% Joan Czapalay, Halifax NS (+2)
188 40% Mike King, Eastern Passage NS ***
37% Suzanne Borkowski, Halifax NS **
33% Larry Neily, Lawrencetown NS (+16)
210 26% Alex Gray, Mississauga ON
```

***** WINTER LIFELISTS *****

Prince Edward Island 358 spp. (threshold = 54 spp.)

Angus MacLean continues to lead here with 80 species. No activity reported in 2012.

80 22% Angus MacLean, Coldbrook NS **** 56 16% Hilaire Chiasson, Lamèque NB ***** 69 19% Alex Gray, Mississauga ON

Newfoundland and Labrador 406 spp. (threshold = 61 spp.)

Doug Phelan continues to lead here with 152 species, but his total is 9 years old. No activity reported in 2012.

152 37% Doug Phelan, St. John's NL *9
 110 27% Alex Gray, Mississauga ON
 167 17% Joan McDonald, Calgary AB
 17% Malcolm McDonald, Calgary AB
 186 21% Blake Maybank, White's Lake NS **

Yukon Territory 312 spp. (threshold = 47 spp.) **Northwest Territories** 323 spp. (threshold = 48 spp.) **Nunavut** 270 spp. (threshold = 27 spp.)

No Winter Lists for the territories. If you have one, please submit it, even if it is under the current threshold. We have to start somewhere.

ATPAT Sum of Provincial & Territorial Winter Lists 5187 spp. (threshold = 500 spp.)

Alex Gray added 8 to reach the lofty total of 950 for his leading ATPAT Winter List. Larry Neily added 17 for the largest 2012 gain.

| 950 | 18% | Alex Gray, Mississauga ON (+8) | 568 | 11% | Larry Neily, Lawrencetown NS (+17) |
|-----|-----|-----------------------------------|-----|-----|------------------------------------|
| 745 | 14% | Blake Maybank, White's Lake NS ** | 546 | 11% | Joan McDonald, Calgary AB |
| 720 | 14% | Eric Tull, Calgary AB | 546 | 11% | Malcolm McDonald, Calgary AB |

***** INTERPROVINCIAL WINTER LIFELISTS *****

Prairie Provinces (AB, MB, SK) 445 spp. - source Avibase (threshold = 120 spp.)

The McDonalds stay in top spot at 162, and the list is joined by Gordon Grieef coming in at 122.

162 36% Joan McDonald, Calgary AB
163 36% Malcolm McDonald, Calgary AB
141 32% Bill Wilson, Calgary AB (+2)
133 30% Robert Parsons, Winnipeg MB
127 29% Phillip Cram, Calgary AB
122 27% Gordon Grieef, Winnipeg MB (new)

Atlantic Canada (NB, NL, NS, PE) 475 spp. - source Avibase (threshold = 140 spp.)

Blake Maybank continues have a comfortable lead at 249. Larry Neily had the largest gain of +16.

249 52% Blake Maybank, White's Lake NS **
221 47% Clarence Stevens, Sr., Dartmouth NS (+5)
188 28% Mike King, Eastern Passage NS ***
33% Larry Neily, Lawrencetown NS (+16)

216 45% Don MacNeill, Halifax NS

***** INTERPROVINCIAL WINTER LIFELISTS *****

The Maritimes (NB, NS, PE) 462 spp. - source Avibase (threshold = 140 spp.)

Ditto to the Atlantic comments, except Blake's total is one less.

| 248 | 54% | Blake Maybank, White's Lake NS ** | 188 | 28% | Mike King, Eastern Passage NS *** |
|-----|-----|--|-----|-----|------------------------------------|
| 221 | 47% | Clarence Stevens, Sr., Dartmouth NS (+5) | 158 | 34% | Larry Neily, Lawrencetown NS (+16) |

216 47% Don MacNeill, Halifax NS

***** CHRISTMAS BIRD COUNT LIFELISTS *****

All Canadian Christmas Bird Counts (CBC's) (threshold = 100 spp.)

Blake Maybank leads here at 161, but Allen Woodliffe and Russell Cannings close. Clarence Stevens, Sr. joins at 121

| 161 | Blake Maybank, White's Lake NS ** | 152 | Jerry Pilny, Calgary AB |
|-----|-----------------------------------|-----|---|
| 160 | Russell Cannings, Burnaby BC | 121 | Clarence Stevens, Sr., Dartmouth NS (new) |

160 Allen Woodliffe, Chatham ON * 117 Burke Korol, Barrie ON

All British Columbia Christmas Bird Counts (CBC's) (threshold = 100 spp.)

Russell Cannings leads in this category.

160 Russell Cannings, Burnaby BC

All Saskatchewan Christmas Bird Counts (CBC's) (threshold = 80 spp.)

Ryan Dudragne gives us the initial list in this category.

98 Ryan Dudragne, Regina SK

All Ontario Christmas Bird Counts (CBC's) (threshold = 100 spp.)

Allen Woodliffe continues to lead here.

160 Allen Woodliffe, Chatham ON * 142 Jim Burk, Blenheim ON

All Nova Scotia Christmas Bird Counts (CBC's) (threshold = 100 spp.)

Mike King is displaced from top spot by Clarence Stevens, Sr. joining at 121.

121 Clarence Stevens, Sr., Dartmouth NS (new) 101 Mike King, Eastern Passage NS ***



Lesser Black-backed Gull (center) in a flock of mostly Herring Gulls at Canard, NS on Dec. 20, 2012

***** WINTER SEASON LIFELISTS *****

Winter Season Lifelists, as opposed to the usual Winter Lifelists (December, January & February), are lifelists of species seen between the Winter Solstice and the Vernal Equinox: the actual season of winter. Thresholds in these categories are the same as the regular winter lifelists.

Clarence Stevens, Sr. hit 200 for Canada and Nova Scotia. Bill Wilson leads in British Columbia and Alberta, and adds a new category Prairies Winter Season Lifelist, entering at 138.

Canada 668 spp. (threshold = 167 spp.)

201 30% Clarence Stevens, Sr., Dartmouth NS (+3) 185 28% Bill Wilson, Calgary AB (+1)

British Columbia 506 spp. (threshold = 127 spp.)

125 25% Bill Wilson, Calgary AB (+1)

Alberta 417 spp. (threshold = 83 spp.)

138 33% Bill Wilson, Calgary AB (+1)

Nova Scotia 473 spp. (threshold = 95 spp.)

201 30% Clarence Stevens, Sr., Dartmouth NS (+3) 163 34% Mike King, Eastern Passage NS ***

***** INTERPROVINCIAL WINTER SEASON LIFELISTS *****

Prairie Provinces (AB, MB, SK) 445 spp. - source Avibase (threshold = 120 spp.)

138 33% Bill Wilson, Calgary AB (new)



An Indigo Bunting, 2 Dickcissels and a European Starling at Tom Kavanaugh's amazing feeders in Canso, NS on Nov. 15, 2012 (Photo by Antoinette Neily)

***** SINGLE WINTER LISTS *****

Last winter (2011-12) the eleven year old Canada and British Columbia Single Winter List records of John Luce's (207) were broken by Mike Toochin with 210. Congratulations Mike! We had a great selection of winter lists in 2011-12, with 13 contributions as opposed to 10 the previous winter. All 2011-12 single winter lists are boldfaced. We had 3 from ON; 2 each from AB, SK & NB; and singletons from BC, MB, QC & NS. The highest provincial list numerically was as is usual from BC. Mike Toochin had a winter "triple crown" with a stunning 210 species, a personal best by 7 and a new BC record by 3 and the highest provincial list percentage-wise at 42%. He must share the new provincial record third of the crown with Ryan Dudragne who topped his own previous record from last winter by 16 in SK. Second spot numerically went to Josh Vandermeulen in ON with 155; who also had second in percentage with 32%. Honourable mentions go to Daniel Sawatzky for his 89 in SK, 14 over the old record high and only two short of Ryan's total; and to Gavin Platt, whose 153 in ON was 3rd in species and percentage, and just 2 behind Josh's effort. Congratulations on a great winter folks!

Canada 668 spp. (threshold = 134 spp.)

```
210 31% 11/12 Mike Toochin, Richmond BC
                                                 167 25% 93/94 Jo Ann MacKenzie, Surrey BC
207 31% 00/01 John Luce, Surrey BC
                                                 164 25% 08/09 Mike King, Eastern Passage, NS
         00/01 Danny Tyson, Langley BC
206 31%
                                                 161 32% 10/11 Jeremy Kimm, Victoria BC
195 29% 10/11 Russell Cannings, Burnaby BC
                                                 150 22% 88/89 Robert Parsons, Winnipeg MB
185 28% 90/91 Blake Maybank, White's Lake NS
                                                 146 22% 06/07 Rudolf Koes, Winnipeg MB
183 27%
         98/99 Burke Korol, Barrie ON
                                                 146 22% 01/02 Craig McLauchlan, Whitby ON
177 26% 01/02 Alex Gray, Mississauga ON
                                                 143 21% 67/68 Eric Tull, Calgary AB
174 26% 95/96 Rick Tyson, Surrey BC
                                                137 21% 08/09 Clarence Stevens, Sr., Dartmouth NS
170 25% 91/92 Wayne Weber, Delta BC
                                                135 20% 11/12 Malcolm McDonald, Calgary AB
169 25% 11/12 Ray Woods, Calgary AB
                                                135 20% 11/12 Joan McDonald, Calgary AB
168 25% 02/03 Joan McDonald, Calgary AB
                                                132 20% 02/03 Bill Wilson, Calgary AB
168 25% 02/03 Malcolm McDonald, Calgary AB
British Columbia 506 spp. (threshold = 101 spp.)
210 42% 11/12 Mike Toochin, Richmond BC
                                                 130 26% 10/11 Malcolm McDonald, Calgary AB
207 41% 00/01 John Luce, Surrey BC
                                                 129 25% 10/11 Joan McDonald, Calgary AB
206 41% 00/01 Danny Tyson, Langley BC
                                                 127 25% 88/89 Robert Parsons, Winnipeg MB
195 39% 10/11 Russell Cannings, Burnaby BC
                                                 117 23% 01/02 Alex Gray, Mississauga ON
174 34% 95/96 Rick Tyson, Surrey BC
                                                 111 22% 94/95 Suzanne Benoit, Ft. Saskatchewan AB
                                                 103 20% 07/08 Eric Tull, Calgary AB
170 34% 91/92 Wayne Weber, Delta BC
168 33% 98/99 Burke Korol, Barrie ON
                                                 102 20% 06/07 Laurie Rockwell, Summerland BC
167 33% 93/94 Jo Ann MacKenzie, Surrey BC
                                                 101 20% 89/90 Rudolf Koes, Winnipeg MB
161 32% 10/11 Jeremy Kimm, Victoria BC
                                                  99 20% 99/00 Bill Wilson, Calgary AB
135 27% 90/91 Blake Maybank, White's Lake NS
Alberta 417 spp. (threshold = 63 spp.)
112 27% 01/02 Joan McDonald, Calgary AB
                                                  88 21% 03/04 Phillip Cram, Calgary AB
112 27% 01/02 Malcolm McDonald, Calgary AB
                                                  88 21% 11/12 Joan McDonald, Calgary AB
                                                  88 21% 11/12 Malcolm McDonald, Calgary AB
91 22% 06/07 Bill Wilson, Calgary AB
89 21% 01/02 Alan Fishkin, Nanoose Bay BC
                                                  70 17% 91/92 Suzanne Benoit, Ft. Saskatchewan AB
Saskatchewan 388 spp. (threshold = 58 spp.)
91 23% 11/12 Ryan Dudragne, Regina SK
                                                 72 19% 94/95 Burke Korol, Barrie ON
89 23% 11/12 Daniel Sawatzky, Regina SK
```

***** SINGLE WINTER LISTS *****

```
Manitoba 393 spp. (threshold = 59 spp.)
81 21% 98/99 Rudolf Koes, Winnipeg MB
                                                  61 16% 11/12 Rudolf Koes, Winnipeg MB
65 17% 91/92 Robert Parsons, Winnipeg MB
Ontario 487 spp. (threshold = 97 spp.)
                                                 128 26% 93/94 Hugh Currie, Toronto ON
163 33% 01/02 David Milsom, Bolton ON
155 32% 11/12 Joshua Vandermeulen, Guelph ON 123 25% 01/02 Alex Gray, Mississauga ON
153 31% 11/12 Gavin Platt. Toronto ON
                                                121 25% 91/92 Jim Burk, Blenheim ON
152 31% 98/99 Don Perks, Mississauga ON
                                                 116 24% 00/01 Burke Korol, Barrie ON
148 30% 01/02 Alfred Adamo, York ON
                                                 110 23% 11/12 Hugh Currie, Toronto ON
146 30% 01/02 Craig McLauchlan, Whitby ON
                                                 109 22% 92/93 Ian Platt, London ON
130 27% 01/02 Frank Pinilla, Richmond Hill ON
                                                 106 22% 05/06 Paul Mackenzie, Kingston ON
129 26% 99/00 Margaret Bain, Cobourg ON
Quebec 441 spp. (threshold = 66 spp.)
128 29% 01/02 Olivier Barden, Québec City, QC
                                                 110 25% 95/96 Mabel McIntosh, Pointe Claire QC
119 27% 11/12 Olivier Barden, Québec City, QC
                                                  99 22% 86/87 Eric Tull, Calgary AB
New Brunswick 413 \text{ spp.} (threshold = 62 \text{ spp.})
108 26% 06/07 Juliette Pellerin, Boudreau West NB
                                                  75 18% 11/12 Denise Godin, Bertrand NB
102 25% 05/06 Hilaire Chiasson, Lamèque NB *****
                                                  74 18% 08/09 Rosita Lanteigne, Caraguet NB
86 21% 03/04 Jude Larocque, Coteau Rd NB
                                                  65 16% 01/02 Michel Chiasson, Caraquet NB
84 20% 11/12 Jolande St-Pierre, Alderwood NB
                                                  62 15% 07/08 Alex Gray, Mississauga ON
80 19% 08/09 Richard Leger, Shediac NB
Nova Scotia 473 spp. (threshold = 71 spp.)
     36% 01/02 Blake Maybank, White's Lake NS
                                                 133 28% 01/02 Richard Stern, Kentville NS
165 35% 01/02 Murray Newell, Clark's Harbour NS
                                                 130 27% 08/09 Don MacNeill, Halifax NS
165 35% 01/02 John Nickerson, Clark's Harbour NS
                                                 129 19% 11/12 Clarence Stevens, Sr., Dartmouth NS
164 35% 08/09 Mike King, Eastern Passage NS
                                                 110 23% 08/09 Suzanne Borkowski, Halifax NS
143 30% 01/02 Angus MacLean, Coldbrook NS
                                                  83 18% 06/07 Alex Gray, Mississauga ON
    30% 01/02 Joan Czapalay, Halifax NS
                                                  83 18% 10/11 Larry Neily, Lawrencetown NS
    21% 08/09 Clarence Stevens, Sr., Dartmouth NS
```

Prince Edward Island 358 spp. (threshold = 36 spp.)

54 15% 07/08 Alex Gray, Mississauga ON

Newfoundland and Labrador 406 spp. (threshold = 41 spp.)

```
92 23% 01/02 Doug Phelan, St. John's NL
72 18% 96/97 Alex Gray, Mississauga ON
67 17% 04/05 Joan McDonald, Calgary AB
68 14% 81/82 Blake Maybank, White's Lake NS
69 17% 04/05 Joan McDonald, Calgary AB
```

Yukon Territory 312 spp. (threshold = 31 spp.) Northwest Territories 323 spp. (threshold = 32 spp.) Nunavut 270 spp. (threshold = 14 spp.)

No Single Winter Lists for the territories either. If you have one, please submit it, even if it is under the current threshold.

***** SINGLE WINTER LISTS *****

ATPAT Sum of Provincial & Territorial Lists for a Single Winter 5187 spp. (threshold = 350 spp.)

559 11% Blake Maybank, White's Lake NS **

***** INTERPROVINCIAL SINGLE WINTER LIFELISTS *****

Prairie Provinces (AB, MB, SK) 445 spp. - source Avibase (threshold = 65 spp.)

| 112 | 25% | 01/02 | Joan McDonald, Calgary AB | 88 | 20% | 03/04 | Phillip Cram, Calgary AB |
|-----|-----|-------|------------------------------|----|-----|-------|------------------------------|
| 112 | 25% | 01/02 | Malcolm McDonald, Calgary AB | 88 | 20% | 11/12 | Joan McDonald, Calgary AB |
| 92 | 21% | 11/12 | Ryan Dudragne, Regina SK | 88 | 20% | 11/12 | Malcolm McDonald, Calgary AB |
| 92 | 21% | 06/07 | Bill Wilson, Calgary AB | 65 | 15% | 91/92 | Robert Parsons, Winnipeg MB |

Atlantic Canada (NB, NL, NS, PE) 475 spp. - source Avibase (threshold = 120 spp.)

| 172 | 36% | 01/02 | Blake Maybank, White's Lake NS | 130 | 27% | 08/09 | Don MacNeill, Halifax NS |
|-----|-----|-------|-------------------------------------|-----|-----|-------|-------------------------------------|
| 164 | 35% | 08/09 | Mike King, Eastern Passage NS | 129 | 19% | 11/12 | Clarence Stevens, Sr., Dartmouth NS |
| 137 | 21% | 08/09 | Clarence Stevens, Sr., Dartmouth NS | | | | |

The Maritimes (NB, NS, PE) 462 spp. - source Avibase (threshold = 110 spp.)

| 172 | 37% | 01/02 | Blake Maybank, White's Lake NS | 130 | 28% | 08/09 | Don MacNeill, Halifax NS |
|-----|-----|-------|-------------------------------------|-----|-----|-------|-------------------------------------|
| 164 | 35% | 08/09 | Mike King, Eastern Passage NS | 129 | 19% | 11/12 | Clarence Stevens, Sr., Dartmouth NS |
| 137 | 21% | 08/09 | Clarence Stevens, Sr., Dartmouth NS | | | | |

***** SINGLE WINTER SEASON LISTS *****

As with Winter Season Lifelists, Single Winter Season Lists are timed to the actual season of winter, between the Winter Solstice and the Vernal Equinox. Remember they are mobile. Thresholds for these categories will be the same as for the regular single winter lists.

British Columbia 506 spp. (threshold = 101 spp.)

```
99 20% 99/00 Bill Wilson, Calgary AB
```

Alberta 417 spp. (threshold = 63 spp.)

93 22% 06/07 Bill Wilson, Calgary AB 64 15% 11/12 Bill Wilson, Calgary AB

Nova Scotia 473 spp. (threshold = 71 spp.)

147 31% 08/09 Mike King, Eastern Passage NS
133 20% 08/09 Clarence Stevens, Sr., Dartmouth NS

For all but a few northern areas and some special criteria lists, the thresholds for Local Lists are 150 for Lifelists and 120 for Year Lists. County combinations are higher at 180 and 150. Local Lists are as reported up to the end of 2012. They are shown on a province by province basis. Local Lists are presented in five sections: Local Lifelists, Local Year Lists, Local Day Lists, Local Winter Lists and Local Single Winter Lists, similar to the way in which the major category lists are treated.

The variety of places people keep lists for continues to grow, the Local Lifelists areas numbering 246 (+6) this year. Provincially there are 202 lists; ON leading with 48, then NS with 39, BC 33 and MB 24. There were 879 (+43) individual lists; ON leading here too with 206, then NS with 146, BC 132 and MB 49. Included with the Local Lists are special Canada-wide criteria lists (4), AMAT lists (5), other Canada-related lists (8) and a different list. Also included here are the foreign national (11), international (5), oceans (3) and continental (7) lists that so many of you traveling listers are keen on. Comment and comparison are indulged in below under provincial headings. To compare Local Areas becomes less and less possible as sizes vary more. Please send me the number of species from any local checklists you may have, that will surely help. Thanks.

Clarification of the Local Area Definitions is an ongoing process. The file is now on the internet site but is incomplete and needs your input. Especially helpful would be an email containing the text describing an area to be inserted. Thank you to those who have provided this.

To make reporting easier, I have asked listers to simply send only their numbers that have changed. In most cases this amounts to less than ten updates. This will make my job easier too, something for which I fervently wish, supposing, of course, that I can read any hand-written submissions. If you wish to continue using old form, please feel free to do so. However you submit your numbers, please be careful and double check what you've written or typed. Again this year there was less need to request clarification of numbers on your forms. Thank you.

<u>British Columbia</u>: The most active local list in BC in 2012 was the Semiahmoo Peninsula list, with 9 updates. Next most active, with five gainers and one new lister was Vancouver Island. Mike Toochin still has the highest total in BC, 366 in Vancouver. Richard and Russell Cannings share the honours for the top interior list, 291 for the Okanagan Valley. Top gainer on any list, with +10, was Roger Foxall for the Semiahmoo Peninsula. For small sized areas, Mike Toochin's 273 for Iona & Sea Island is amazing.

Alberta: Slow this year in AB, with the Provincial Parks in AB having the most listers showing gains, three. Bill Wilson had the top gain (+9) in both Inglewood Bird Sanctuary and Calgary City Limits. He also has the highest local list in the province, 329 in the Calgary Region.

<u>Saskatchewan</u>: Burke Korol, despite the fact he is long gone from SK, continues to have the highest Local Lifelist there with 251 in Saskatoon; but Daniel Sawatzky in hot on his tail with 250 in the Regina Region. Daniel Sawatzky had high gain for SK with +12 for the Regina Region. Ryan Dudragne also initiated a new list: Regional Parks in Saskatchewan, setting the bar at 155.

<u>Manitoba</u>: The Southeastern MB area, as usual, provided the highest local list for the province, Robert Parsons' 340. Winnipeg had the next highest, where Robert has 304. The top local gains were +2's, by the Rob Parsons and Gordon Grieef in Winnipeg.

Ontario: Bill Crins' +11 for Peterborough (County) was the only double digit gain for ON in 2012. At 380, Alan Wormington's Chatham-Kent/Essex/Lambton County combination still is the top Local List for ON. Top small area list is still Alan's Point Pelee CBC Area (or as he prefers Point Pelee Birding Area) list at 362. Don Perks' 360 in the Toronto 50 km category is next best. Other lists above 350 were Keith Burk's 364 and Allen Woodliffe's 357, both in the Chatham-Kent/Essex/Lambton County combination. Most active list was the Point Pelee CBC Area, with 5 updates and one new member. New member Joshua Vandermeulen adds 2 new lists: City of Hamilton (former RM of Hamilton-Wentworth) (231) and Wellington (County) (217).

Quebec: Quebec's highest Local Lifelist is now held by Peter Mitchell, with 342 in Montreal. Three additional listers are over 300 in Quebec: Mabel McIntosh at 338 in Montreal, Olivier Barden in both Quebec City Region (COQ) (316) and Quebec City (306), and Germain Savard for Saguenay/Lac St-Jean (306). The biggest gain was from Peter Mitchell, a remarkable +11 for Montreal. Olivier Barden adds a new QC list: Côte-Nord (254).

<u>New Brunswick</u>: The top local lists are still all from the Acadian Peninsula, led by Rosita Lanteigne at 316. She is closely followed by Hilaire Chiasson with 315 and Benoit Lanteigne at 310. Jolande St-Pierre, with a +9 on Miscou Island, had the biggest increase in 2012. The Acadian Peninsula list was the most active with 6 updaters.

<u>Nova Scotia</u>: Top county lists were Clarence Stevens II and Fulton Lavender at 380, both in Halifax County; John Nickerson in Shelburne and Clarence Stevens Sr. in Halifax County, both at 346. For all NS, the highest Local Lifelist was Clarence Stevens II's 415, followed by Clarence Stevens Sr.'s 395 and Blake Maybank's 393, all for Mainland Nova Scotia (also the largest area). Top small area list was John Nickerson's 334 on Cape Sable Island. The top gainer was Clarence Stevens Sr. in Digby Neck & Islands at +24.

Prince Edward Island: David Seeler, our new member from PEI, has become the new leader for high local list there, with a 210 total for Prince Edward Island National Park, topping Angus MacLean's longstanding number. Perhaps he can be persuaded to set PEI county standards?

<u>Elsewhere in Canada</u>: No changes in the remaining provinces and territories. Blake Maybank had the top Local Lifelist for NF, with a 248 for Western Newfoundland. In the Yukon, Wayne Neily had not only the top Local Lifelist, but the only one, 114 for Kluane National Park.

<u>Canada Related</u>: Eric Tull extended his lead on the Commonwealth of Nations list with 107 more species to reach 2540; Rolph Davis add 155 on the ADSAT list to close to only 35 behind leader Larry Neily; and Danny Tyson added 17 to his AMAT BC list, reaching 3200.

<u>Foreign</u>: A new nation list: Switzerland from Theo Hofmann at 143. Mike Mulligan joins the Lower 48 list with 712 and is the new leader. Roger Foxall joins both the USA (776) and Lower 48 (683) lists and is 2nd in each. This leaves Rolph Davis, who sent in a 671 total for the Lower 48, which heretofore would have been the leading total, in3rd spot. Eric Tull and Brooke Clibbon start an Eastern Hemisphere list with Eric's 2395 leading. Theo Hofmann joins the Atlantic Ocean list with a leading total of 103. Mark Dennis joins the Europe list with a leading total of 526. All told, 14 new totals were added in the nations section and 17 in the international section.

BRITISH COLUMBIA

126 Danny Tyson, Langley BC

| Blackie Spit (& Crescent Beach) | Okanagan Valley |
|---|---|
| 189 Jo Ann MacKenzie, Surrey BC | 291 Richard Cannings, Naramata BC ** |
| 186 Hue MacKenzie, Surrey BC † | 291 Russell Cannings, Burnaby BC (+2) |
| 183 Wayne Weber, Delta BC * | 284 Laurie Rockwell, Summerland BC (+2) |
| 163 Danny Tyson, Langley BC | 269 Mike Toochin, Richmond BC |
| | 258 Wayne Weber, Delta BC * |
| Clover Point/Beaconhill Park, Victoria | 252 Danny Tyson, Langley BC |
| 199 David Stirling, Victoria BC | 242 David Stirling, Victoria BC |
| | 240 Burke Korol, Barrie ON |
| Creston Valley | 233 Jo Ann MacKenzie, Surrey BC |
| 180 Burke Korol, Barrie ON | 231 John Luce, Surrey BC |
| | 215 Lloyd Esralson, Surrey BC |
| Haines Triangle | 196 Blake Maybank, White's Lake NS ** |
| 88 David Stirling, Victoria BC | 190 Rick Tyson, Surrey BC * |
| 76 Mike Toochin, Richmond BC | 183 Bill Crins, Peterborough ON |
| | 172 Theo Hofmann, Thornhill ON |
| Iona Island, Richmond | 170 Bill Wilson, Calgary AB (+7) |
| 260 Mike Toochin, Richmond BC (+1) | |
| 215 Danny Tyson, Langley BC | 100 Mile House |
| 204 Lloyd Esralson, Surrey BC | 175 Laurie Rockwell, Summerland BC |
| | 20 Edulio Roskilon, Guninionana 20 |
| Jericho Park, Vancouver | Pacific Rim National Park |
| 160 Danny Tyson, Langley BC | 175 David Stirling, Victoria BC |
| 157 Richard Cannings, Naramata BC ** | |
| | Peace River District |
| Kamloops | 209 Russell Cannings, Burnaby BC (+3) |
| 255 Wayne Weber, Delta BC * | 203 Mike Toochin, Richmond BC |
| 198 David Stirling, Victoria BC | 191 Jo Ann MacKenzie, Surrey BC |
| | 165 Danny Tyson, Langley BC |
| Nicola Valley | 164 Wayne Weber, Delta BC * |
| 252 Wayne Weber, Delta BC * | 163 David Stirling, Victoria BC |
| | 3 / |
| North Vancouver | Pitt Meadows |
| 165 Rick Tyson, Surrey BC * | 200 Wayne Weber, Delta BC * |
| Coastal British Columbia | Prince Coorge |
| ! | Prince George |
| 379 Wayne Weber, Delta BC * | 186 Russell Cannings, Burnaby BC |
| Interior British Columbia | 168 Danny Tyson, Langley BC |
| 316 Wayne Weber, Delta BC * | Reifel Migratory Bird Sanctuary |
| To wayne weber, belia bo | 197 Danny Tyson, Langley BC |
| Seen in every month British Columbia | 194 Lloyd Esralson, Surrey BC (+1) |
| | |
| 157 Danny Tyson, Langley BC102 Rick Tyson, Surrey BC * | 176 Rick Tyson, Surrey BC * |
| 102 Rick Tyson, Surrey BC * | Revelstoke Area |
| Seen in every month Vancouver | 150 Wayne Weber, Delta BC * |
| 126 Doppy Typen Lengley PC | 100 Wayile Webel, Della DO |

BRITISH COLUMBIA (cont'd)

| Dittion Goldman (Golff a) | | | | | |
|----------------------------|--|---------|---|--|--|
| Sea/Iona Islands, Richmond | | | uver Island | | |
| 273 | Mike Toochin, Richmond BC (+2) | 348 | David Stirling, Victoria BC | | |
| 233 | Wayne Weber, Delta BC * | 329 | Bryan Gates, Victoria BC *6 | | |
| 219 | Danny Tyson, Langley BC | 300 | Mike Toochin, Richmond BC (+2) | | |
| 204 | Lloyd Esralson, Surrey BC | 293 | Jeremy Kimm, Victoria BC (new) | | |
| 174 | Rick Tyson, Surrey BC * | 260 | Roger Foxall, Surrey BC (+6) | | |
| 163 | Richard Cannings, Naramata BC ** | 255 | Wayne Weber, Delta BC * | | |
| | 0 , | 250 | Jo Ann MacKenzie, Surrey BC | | |
| Semi | ahmoo Peninsula | 245 | Danny Tyson, Langley BC | | |
| 239 | Jo Ann MacKenzie, Surrey BC (+2) | 222 | Alan Fishkin, Nanoose Bay BC (+5) | | |
| 218 | Prue Spitman, Surrey BC (+2) | 210 | Bill Wilson, Calgary AB | | |
| 217 | Carlo Giovanella, Surrey BC (+6) | 196 | Eric Tull, Calgary AB | | |
| 216 | Bernie Spitman, Surrey BC (+2) | 193 | Joan McDonald, Calgary AB (+6) | | |
| 203 | Ilya Povalyaev, Calgary AB (+3) | 193 | Malcolm McDonald, Calgary AB (+7) | | |
| 194 | Danny Tyson, Langley BC (+9) | 185 | Rick Tyson, Surrey BC * | | |
| 192 | Roger Foxall, Surrey BC (+10) | 184 | Lloyd Esralson, Surrey BC | | |
| 192 | Mike Newey, South Surrey BC (+2) | 151 | Suzanne Benoit, Ft. Saskatchewan AB ** | | |
| 179 | Sylvie Newey, South Surrey BC (+2) |] | , | | |
| 175 | Al McTavish, Surrey BC *** | Victori | a | | |
| | · | 331 | David Stirling, Victoria BC | | |
| Stan | ley Park, Vancouver | 315 | Bryan Gates, Victoria BC *6 | | |
| | Wayne Weber, Delta BC * | 283 | Jeremy Kimm, Victoria BC (+8) | | |
| | · · · · · · · · · · · · · · · · · · · | 259 | Mike Toochin, Richmond BC (+2) | | |
| Suns | shine Coast | 235 | Wayne Weber, Delta BC * | | |
| 176 | Danny Tyson, Langley BC | 192 | Bill Wilson, Calgary AB | | |
| | . , , . , . , <u>. , . , . , . , . , . , .</u> | 184 | Danny Tyson, Langley BC (+4) | | |
| Vanc | ouver | 163 | John Luce, Surrey BC | | |
| 366 | Mike Toochin, Richmond BC (+4) | | , | | |
| 352 | Jo Ann MacKenzie, Surrey BC | Westh | am Island | | |
| 345 | Danny Tyson, Langley BC | 222 | Wayne Weber, Delta BC * | | |
| 342 | Hue MacKenzie, Surrey BC † | 203 | Danny Tyson, Langley BC | | |
| 342 | Wayne Weber, Delta BC * | 194 | Lloyd Esralson, Surrey BC | | |
| 340 | Carlo Giovanella, Surrey BC (new) |] | • | | |
| 333 | Lloyd Esralson, Surrey BC | West k | Kootenays | | |
| 332 | John Luce, Surrey BC | 220 | Burke Korol, Barrie ON | | |
| 327 | Rick Tyson, Surrey BC * | 182 | Wayne Weber, Delta BC * | | |
| 326 | Roger Foxall, Surrey BC (+7) | 180 | Jo Ann MacKenzie, Surrey BC | | |
| 295 | Ilya Povalyaev, Calgary AB | 168 | Hue MacKenzie, Surrey BC † | | |
| 285 | Richard Cannings, Naramata BC ** | | • | | |
| 246 | Russell Cannings, Burnaby BC (+1) | White | Rock | | |
| 242 | David Stirling, Victoria BC | 268 | Hue MacKenzie, Surrey BC † | | |
| 215 | Bill Crins, Peterborough ON | 262 | Jo Ann MacKenzie, Surrey BC | | |
| 201 | Eric Tull, Calgary AB | 236 | Danny Tyson, Langley BC | | |
| 197 | Larry Neily, Lawrencetown NS | | | | |
| 179 | Burke Korol, Barrie ON | Northy | vest Pacific Pelagic | | |
| 177 | Blake Maybank, White's Lake NS ** | 107 | Mike Toochin, Richmond BC (+1) | | |
| 167 | Craig McLauchlan, Whitby ON | 67 | David Stirling, Victoria BC | | |
| | - | 63 | Lloyd Esralson, Surrey BC | | |
| | | | • | | |

BRITISH COLUMBIA (cont'd)

BC & Alaska (threshold 350)

522 Mike Toochin, Richmond BC (+3)

372 Eric Tull, Calgary AB

364 Joan McDonald, Calgary AB (+3)

364 Malcolm McDonald, Calgary AB (+3)

YUKON TERRITORY

Kluane National Park

114 Wayne Neily, Tremont NS

ALBERTA

Athabasca

198 David Stirling, Victoria BC

Banff National Park

185 Jerry Pilny, Calgary AB

160 Bill Wilson, Calgary AB

Beaverhill Lake

167 Eric Tull, Calgary AB

155 Suzanne Benoit, Ft. Saskatchewan AB **

Calgary Region (80 km circle)

332 Bill Wilson, Calgary AB (+3)

326 Joan McDonald, Calgary AB

326 Malcolm McDonald, Calgary AB

316 Andrew Slater, Calgary AB

309 Alan Fishkin, Nanoose Bay BC

309 Jerry Pilny, Calgary AB

301 Eric Tull, Calgary AB

298 Phillip Cram, Calgary AB (+2)

214 Blake Maybank, White's Lake NS **

Seen in every month Alberta

76 Bill Wilson, Calgary AB (+1)

Calgary City Limits

284 Bill Wilson, Calgary AB (+9)

274 Andrew Slater, Calgary AB

262 Mike Mulligan, Calgary AB

261 Jerry Pilny, Calgary AB

246 Phillip Cram, Calgary AB (+3)

243 Alan Fishkin, Nanoose Bay BC

Cold Lake

214 Suzanne Benoit, Ft. Saskatchewan AB **

154 Eric Tull, Calgary AB

Edmonton

231 Eric Tull, Calgary AB

Inglewood Bird Sanctuary

191 Bill Wilson, Calgary AB (+9)

Kananaskis Country

196 Bill Wilson, Calgary AB (+2)

Provincial Parks in Alberta

253 Joan McDonald, Calgary AB (+1)

253 Malcolm McDonald, Calgary AB (+1)

239 Bill Wilson, Calgary AB (+2)



SASKATCHEWAN

Candle Lake

176 Burke Korol, Barrie ON

Cypress Hills

185 Daniel Sawatzky, Regina SK (+4)

175 Burke Korol, Barrie ON

168 Ryan Dudragne, Regina SK (+1)

The Elbow

213 Ryan Dudragne, Regina SK (+3)

164 Burke Korol, Barrie ON

Last Mountain Lake

216 Daniel Sawatzky, Regina SK (+6)

169 Ryan Dudragne, Regina SK (+16)

Prince Albert National Park

186 Blake Maybank, White's Lake NS **

Provincial Parks in Saskatchewan

216 Ryan Dudragne, Regina SK

193 Daniel Sawatzky, Regina SK (new)

Regina Area

250 Daniel Sawatzky, Regina SK (+12)

Regina City Limits

223 Daniel Sawatzky, Regina SK (+3)

Saskatchewan Landing Prov. Park

168 Ryan Dudragne, Regina SK (+1)

Saskatoon

251 Burke Korol, Barrie ON

221 Ryan Dudragne, Regina SK (+3)

189 Bill Wilson, Calgary AB

Swift Current Area

209 Ryan Dudragne, Regina SK

Swift Current City Limits

186 Ryan Dudragne, Regina SK

Regional Parks in Saskatchewan

155 Ryan Dudragne, Regina SK (new)



Spotted Sandpiper at Ste-Catherine, QC on Jul. 24, 2012

MANITOBA

Birds Hill Provincial Park Patricia Beach 186 Gordon Grieef, Winnipeg MB Robert Parsons, Winnipeg MB **Brandon Latilong** Pinawa 151 Wayne Neily, Tremont NS 172 Robert Parsons, Winnipeg MB Churchill **Riding Mountain National Park** 204 Rudolf Koes, Winnipeg MB (+1) 219 Angus MacLean, Coldbrook NS **** 149 Gordon Grieef, Winnipeg MB 146 Robert Parsons, Winnipeg MB Selkirk Latilong 136 Blake Maybank, White's Lake NS ** Wayne Neily, Tremont NS 108 Harv Lane, Kleefeld MB 105 Barry Attridge, London ON Seven Sisters Falls 105 Richard Stern, Kentville NS **** Robert Parsons, Winnipeg MB 101 Wayne Neily, Tremont NS 101 David Stirling, Victoria BC **Sewage Lagoons in Manitoba** 96 Eric Tull, Calgary AB Robert Parsons, Winnipeg MB (+1) 92 Alex Gray, Mississauga ON Ian Roseby, Wilmot NS **** Southeastern Manitoba 340 Robert Parsons, Winnipeg MB 237 **Delta Marsh** Blake Maybank, White's Lake NS ** 245 Robert Parsons, Winnipeg MB 244 Rudolf Koes, Winnipeg MB Southwestern Manitoba 223 Gordon Grieef, Winnipeg MB 281 Robert Parsons, Winnipeg MB 187 Burke Korol, Barrie ON **East Lake Winnipeg** 177 Bill Wilson, Calgary AB 215 Robert Parsons, Winnipeg MB 160 Blake Maybank, White's Lake NS ** **Fort Whyte Nature Centre** Stonewall Latilong 212 Wayne Neily, Tremont NS Wayne Neily, Tremont NS 191 Robert Parsons, Winnipeg MB Whitewater Lake 161 Robert Parsons, Winnipeg MB Gladstone Latilong 196 Wayne Neily, Tremont NS Winnipeg **Grand Marais/Grand Beach** 304 Robert Parsons, Winnipeg MB (+2) 155 Robert Parsons, Winnipeg MB 282 Rudolf Koes, Winnipeg MB Gordon Grieef, Winnipeg MB (+2) 257 **Northwest Angle Region** Wayne Neily, Tremont NS 232 194 Robert Parsons, Winnipeg MB (+1) Winnipeg Latilong **Oak Hammock Marsh** Wayne Neily, Tremont NS 245 Gordon Grieef, Winnipeg MB (+1) 243 Rudolf Koes, Winnipeg MB Winnipeg River 233 Robert Parsons, Winnipeg MB Robert Parsons, Winnipeg MB 190 Wayne Neily, Tremont NS

55

Seen in every month Manitoba

Robert Parsons, Winnipeg MB

186 John Zoch, Leamington ON

ONTARIO

Counties, Districts, Municipalities, etc.

- 334 Keith Burk, Blenheim ON
- 332 Allen Woodliffe, Chatham ON *
- 321 Jim Burk, Blenheim ON (+4)
- 260 Hugh Currie, Toronto ON (+1)
- 236 Joshua Vandermeulen, Guelph ON (new)
- 196 Alfred Adamo, York ON
- 192 Frank Pinilla, Richmond Hill ON
- 190 Burke Korol, Barrie ON
- 157 Craig McLauchlan, Whitby ON

City of Hamilton (former RM of Hamilton-Wentworth)

231 Joshua Vandermeulen, Guelph ON (new)

City of Ottawa (Reg. Mun.) former Carleton Co.

- 288 Larry Neily, Lawrencetown NS
- 287 Gordon Pringle, Ottawa ON
- 246 Robert Pinilla, Cumberland ON (+4)

Durham (Regional Municipality)

- 326 Margaret Bain, Cobourg ON **
- 289 Craig McLauchlan, Whitby ON
- 263 Frank Pinilla, Richmond Hill ON

Essex (County)

- 302 Hugh Currie, Toronto ON
- 293 Allen Woodliffe, Chatham ON *
- 285 Joshua Vandermeulen, Guelph ON (new)
- 246 Craig McLauchlan, Whitby ON
- 225 Burke Korol, Barrie ON
- 225 Frank Pinilla, Richmond Hill ON
- 206 Blake Maybank, White's Lake NS **
- 156 Larry Neily, Lawrencetown NS

Grey (County)

226 Floyd Deiter, Paris ON ***

Haldimand - Norfolk (Municipality)

- 337 Ron Rideout, St. Williams ON *
- 207 Frank Pinilla, Richmond Hill ON
- 183 Burke Korol, Barrie ON

Lambton (County)

- 296 Robert Tymstra, Sarnia ON *
- 257 Allen Woodliffe, Chatham ON *
- 255 Hugh Currie, Toronto ON

Muskoka (District Municipality)

- 218 Bill Crins, Peterborough ON
- 209 Burke Korol, Barrie ON
- 183 Andrew Davis, Winnipeg MB **

Middlesex County (London)

- 295 William Lindley, London ON (+1)
- 271 Ian Platt, London ON (+1)
- 264 Gavin Platt, Toronto ON
- 239 Gordon Payne, London ON (+4)
- 237 Eric Tull, Calgary AB

Northumberland (County)

- 198 Craig McLauchlan, Whitby ON
- 197 Frank Pinilla, Richmond Hill ON
- 178 Burke Korol, Barrie ON

Prescott-Russell (United Counties)

- 263 Jacques Bouvier, St-Isidore ON
- 168 Larry Neily, Lawrencetown NS (+1)

Parry Sound (District Municipality)

178 Burke Korol, Barrie ON

Peterborough (County)

239 Bill Crins, Peterborough ON (+11)

Rainy River (District)

- 252 Alan Wormington, Leamington ON
- 178 Don Perks, Mississauga ON ***
- 176 Bill Crins, Peterborough ON
- 162 Joshua Vandermeulen, Guelph ON (new)
- 151 Robert Parsons, Winnipeg MB

Simcoe (County)

- 248 Hugh Currie, Toronto ON
- 178 Burke Korol, Barrie ON

Stormont-Dundas-Glengarry (United Counties)

226 Jacques Bouvier, St-Isidore ON (+5)

Thunder Bay (District)

266 Alan Wormington, Leamington ON (+1)

Wellington (County)

217 Joshua Vandermeulen, Guelph ON (new)

York (Regional Municipality)

- 322 Don Perks, Mississauga ON ***
- 307 Craig McLauchlan, Whitby ON
- 271 Bruce Brydon, Holland Landing ON (+1)
- 263 Theo Hofmann, Thornhill ON
- 196 Frank Pinilla, Richmond Hill ON

Glengarry (Old County)

- 207 Martin Bowman, Williamstown, ON (+1)
- 192 Jacques Bouvier, St-Isidore ON (+4)

ONTARIO (cont'd) **County Combinations** Chatham-Kent/Essex/Lambton 328 Robert Tymstra, Sarnia ON * 380 Alan Wormington, Learnington ON (+2) 315 Hugh Currie, Toronto ON (+4) 364 Keith Burk, Blenheim ON (+3) 304 Gavin Platt. Toronto ON (+8) 357 Allen Woodliffe, Chatham ON * 241 Frank Pinilla, Richmond Hill ON 344 Jim Burk, Blenheim ON (+4) 229 Burke Korol, Barrie ON Other Locations **Algonquin Provincial Park Moosonee Area** 224 Bill Crins, Peterborough ON 248 Alan Wormington, Learnington ON (+7) 179 Joshua Vandermeulen, Guelph ON (new) **Britannia Conservation Area North Bay** 158 Larry Neily, Lawrencetown NS 277 Richard Tafel, North Bay ON *6 **Claremont Conservation Area** 220 Edgerton Pegg, Claremont ON *10 Northern Ontario (N of 47°) 322 Alan Wormington, Learnington ON (+2) Fanshawe Park, London 237 Bill Crins, Peterborough ON 245 William Lindley, London ON 232 Allen Woodliffe, Chatham ON * 188 Gordon Payne, London ON (+2) 221 Hugh Currie, Toronto ON **Hamilton Checklist Circle** 323 Alan Wormington, Leamington ON Pelee Island 309 Alfred Adamo, York ON (+4) 262 Robert Tymstra, Sarnia ON * 243 Allen Woodliffe, Chatham ON * 306 Hugh Currie, Toronto ON (+8) 293 Bill Crins, Peterborough ON (+1) 183 Lorelie Mitchell, Glenboro MB *** 276 Joshua Vandermeulen, Guelph ON (new) 210 Frank Pinilla, Richmond Hill ON 194 Burke Korol, Barrie ON **Point Pelee Christmas Bird Count Circle** 184 Craig McLauchlan, Whitby ON 362 Alan Wormington, Leamington ON (+1) 317 Keith Burk, Blenheim ON John Zoch, Leamington ON (+1) 296 **Kingston** 328 Joel Ellis, Kingston ON *** 289 Hugh Currie, Toronto ON (+1) 326 Paul Mackenzie, Kingston ON (+5) 287 Don Perks, Mississauga ON *** 310 Martin Edwards, Kingston ON † 280 William Lindley, London ON 280 240 Blake Maybank, White's Lake NS ** Ian Platt, London ON (+2) 167 Burke Korol, Barrie ON 278 Joshua Vandermeulen, Guelph ON (new) 275 Gavin Platt, Toronto ON (+2) **Long Point** 270 Jim Burk, Blenheim ON 270 331 Ron Rideout, St. Williams ON * Colleen Lindley, London ON 268 270 Alan Wormington, Learnington ON Allen Woodliffe, Chatham ON * 266 Hugh Currie, Toronto ON (+2) 261 Jo Ann MacKenzie, Surrey BC 249 256 Gavin Platt, Toronto ON (+3) Bill Crins, Peterborough ON 255 Don Perks, Mississauga ON *** 249 Gordon Payne, London ON 236 William Lindley, London ON 246 Craig McLauchlan, Whitby ON 223 Craig McLauchlan, Whitby ON 241 Alfred Adamo, York ON 234 Eric Tull, Calgary AB 210 Olivier Barden, Québec City, QC 188 Eric Tull, Calgary AB 223 Burke Korol, Barrie ON 186 Frank Pinilla, Richmond Hill ON 222 Frank Pinilla, Richmond Hill ON 183 Richard Cannings, Naramata BC ** 209 Barry Attridge, London ON 172 Burke Korol, Barrie ON 202 Blake Maybank, White's Lake NS ** 181 Angus MacLean, Coldbrook NS ****

| ONTARIO (cont'd) Point Pelee National Park (park only) | | Other Locations | | | | |
|---|---|------------------|----------------------|---|--|--|
| | | l R | deau Provincial Park | | | |
| 344 | Alan Wormington, Leamington ON | I I |)5 | Allen Woodliffe, Chatham ON * | | |
| 278 | Terry Osborne, Dundas ON | ' | 93 | Keith Burk, Blenheim ON (+3) | | |
| 272 | Hugh Currie, Toronto ON | • | 74 | Jim Burk, Blenheim ON (+4) | | |
| 230 | Colleen Lindley, London ON | • | 31 | Hugh Currie, Toronto ON (+1) | | |
| 230 | William Lindley, London ON | | 35 | Burke Korol, Barrie ON | | |
| 230 | Craig McLauchlan, Whitby ON | j 16 | 31 | Jo Ann MacKenzie, Surrey BC | | |
| 202 | Blake Maybank, White's Lake NS ** | j 15 | 55 | Frank Pinilla, Richmond Hill ON | | |
| 196 | Peter Mitchell, Westmount QC | į | | | | |
| 195 | Burke Korol, Barrie ON | į Ti | hic | kson's Woods | | |
| 182 | Frank Pinilla, Richmond Hill ON | 2 | 14 | Edgerton Pegg, Claremont ON *10 | | |
| | | 17 | 73 | Frank Pinilla, Richmond Hill ON | | |
| | qu'ile Provincial Park | Te | om | my Thompson Conservation Area | | |
| 229 | Hugh Currie, Toronto ON (+2) | 27 | 78 | Craig McLauchlan, Whitby ON | | |
| 220 | Harry Kerr, Toronto ON *6 | 25 | 56 | Herb Elliott, Toronto ON *6 | | |
| 210 | Herb Elliott, Toronto ON *6 | 24 | 16 | Alfred Adamo, York ON | | |
| 203 | Hue MacKenzie, Surrey BC † | 23 | 39 | Hugh Currie, Toronto ON | | |
| 200 | Don Perks, Mississauga ON *** | 18 | 32 | Don Perks, Mississauga ON *** | | |
| 184 | Jo Ann MacKenzie, Surrey BC | 17 | 74 | Frank Pinilla, Richmond Hill ON | | |
| 177 | Theo Hofmann, Thornhill ON | l | | | | |
| 176 | Frank Pinilla, Richmond Hill ON | • | | nto (50 km radius from the R.O.M.) | | |
| 163 | Burke Korol, Barrie ON | | 60 | Don Perks, Mississauga ON *** | | |
| | | | 11 | Craig McLauchlan, Whitby ON | | |
| Provi | incial Parks in Ontario | | 39 | Hugh Currie, Toronto ON (+1) | | |
| 344 | Allen Woodliffe, Chatham ON * | • | 37 | Harry Kerr, Toronto ON * ⁶ | | |
| 261 | Burke Korol, Barrie ON | | 34 | Margaret Bain, Cobourg ON ** | | |
| 219 | Frank Pinilla, Richmond Hill ON | | 24 | Alfred Adamo, York ON | | |
| _ | | |)4 | Alan Wormington, Leamington ON | | |
| | ay Marsh, Mississauga | • | 31 | Frank Pinilla, Richmond Hill ON | | |
| 258 | Don Perks, Mississauga ON *** | | 71 | Jo Ann MacKenzie, Surrey BC | | |
| 251 | Alex Gray, Mississauga ON | 18 | 35 | Burke Korol, Barrie ON | | |
| Rond 334 | leau Christmas Bird Count Circle Keith Burk, Blenheim ON (+3) | | oro 17 | nto (Greater Toronto Area) | | |
| 330 | Allen Woodliffe, Chatham ON * | | + <i>1</i> 45 | Craig McLauchlan, Whitby ON Hugh Currie, Toronto ON (+1) | | |
| 314 | Jim Burk, Blenheim ON (+4) | | +5 31 | Alfred Adamo, York ON | | |
| 231 | Hugh Currie, Toronto ON (+1) | | 15 | Alex Gray, Mississauga ON | | |
| 179 | Burke Korol, Barrie ON | |)2 | Theo Hofmann, Thornhill ON | | |
| 174 | Frank Pinilla, Richmond Hill ON | • | 93 | Frank Pinilla, Richmond Hill ON | | |
| 172 | Alfred Adamo, York ON | • |)2 | Burke Korol, Barrie ON | | |
| | | T (| oro | nto Islands | | |
| | | 24 | 14 | Alfred Adamo, York ON (+6) | | |
| | | 20 |)6 | Gavin Platt, Toronto ON (new) | | |
| | ge Lagoons in Ontario | | - | ole Island First Nation | | |
| 211 | Jacques Bouvier, St-Isidore ON (+2) | 2' | 14 | Allen Woodliffe, Chatham ON * | | |

ONTARIO/QUEBEC

Ottawa/Gatineau (OFNC Checklist Circle)

305 Larry Neily, Lawrencetown NS

303 Roger Foxall, Surrey BC

293 Hue MacKenzie, Surrey BC †

291 Gordon Pringle, Ottawa ON

282 Jo Ann MacKenzie, Surrey BC

261 Robert Pinilla, Cumberland ON (+8)

221 Blake Maybank, White's Lake NS **

St. Isidore (50 km circle)

270 Jacques Bouvier, St-Isidore ON

QUEBEC

Bark Lake

186 Peter Mitchell, Westmount QC

Brome Lake Christmas Bird Count Circle

190 Ilay Ferrier, Knowlton QC †

Cap Tourmente

255 Olivier Barden, Québec City, QC (+1)

Côte-Nord

254 Olivier Barden, Québec City, QC (new)

Ile Perrot

239 Peter Mitchell, Westmount QC

La Baie

234 Germain Savard, Saint-Fulgence QC *7

Montreal

342 Peter Mitchell, Westmount QC (+11)

338 Mabel McIntosh, Pointe Claire QC *

273 Ian Roseby, Wilmot NS ****

238 Eric Tull, Calgary AB

Monteregie

274 Mark Dennis, St-Lazare QC

Nuns' Island

184 Ian Roseby, Wilmot NS ****

Outaouais (COO Checklist Area)

270 Daniel St-Hilaire, Hull QC *6

240 Larry Neily, Lawrencetown NS (+1)

Plaisance

197 Daniel St-Hilaire, Hull QC *6

Quebec City

306 Olivier Barden, Québec City, QC (+5)

204 Daniel St-Hilaire, Hull QC *6

Quebec City Region (COQ)

316 Olivier Barden, Québec City, QC (+3)

Saguenay/Lac St-Jean

306 Germain Savard, Saint-Fulgence QC *7

Saint-Fulgence

243 Germain Savard, Saint-Fulgence QC *7

St-Lazare Sand Pits

212 Mark Dennis, St-Lazare QC (+4)



Common Eider at Brier Island, NS on Jun. 28, 2012 taken by Antoinette Neily

Counties

NEW BRUNSWICK

Albert County Westmorland County 199 Eric Tull, Calgary AB Eric Tull, Calgary AB 178 Blake Maybank, White's Lake NS ** 153 **Kent County** Eric Tull, Calgary AB 197 **County Combinations** South East (Westmorland, Kent & Albert Co.) (threshold 200) 280 Juliette Pellerin, Boudreau West NB 232 Eric Tull, Calgary AB Other Locations **Acadian Peninsula Kouchibouquac National Park** 316 Rosita Lanteigne, Caraquet NB (+2 - 2 yrs) Eric Tull, Calgary AB 315 Hilaire Chiasson, Lamèque NB ***** Michel Chiasson, Caraquet NB 156 310 Benoit Lanteigne, Caraquet NB (+3 - 2 yrs) 156 Jolande St-Pierre, Alderwood NB 300 Jolande St-Pierre, Alderwood NB (+6) 297 Jude Larocque, Coteau Road NB (+6 - 3 yrs) Lamèque Island Frank Branch, Trudel NB *** 289 249 Rose-Aline Chiasson, Lamègue NB † 287 Michel Chiasson, Caraguet NB (+1) 247 Hilaire Chiasson, Lamèque NB ***** 281 Denise Godin, Bertrand NB (+3) 222 Jude Larocque, Coteau Road NB (+14 - 3 yrs) 197 Jolande St-Pierre, Alderwood NB (+6) 178 Michel Chiasson, Caraguet NB (+5) **Fundy National Park** Angus MacLean, Coldbrook NS **** Miscou Island 182 Juliette Pellerin, Boudreau West NB Hilaire Chiasson, Lamèque NB ***** 169 243 Rosita Lanteigne, Caraguet NB (+5 - 2 yrs) 240 Jolande St-Pierre, Alderwood NB (+9) **Grand Manan Island** 237 229 Juliette Pellerin, Boudreau West NB 231 Frank Branch, Trudel NB *** Jude Larocque, Coteau Road NB (+12 - 3 yrs) 195 Angus MacLean, Coldbrook NS **** 224 153 Hilaire Chiasson, Lamèque NB ***** 215 Michel Chiasson, Caraquet NB (+1) **NOVA SCOTIA Counties Annapolis County Cape Breton County (Regional Municipality)** 190 Clarence Stevens, Sr., Dartmouth NS (+2) 161 Wayne Neily, Tremont NS 187 Wayne Neily, Tremont NS (+1) Blake Maybank, White's Lake NS ** Ian Roseby, Wilmot NS **** 186 179 Angus MacLean, Coldbrook NS **** **Colchester County** 179 Larry Neily, Lawrencetown NS (+5) 180 Clarence Stevens, Sr., Dartmouth NS (+1) 171 Blake Maybank, White's Lake NS ** Don MacNeill, Halifax NS (+2) 174 Blake Maybank, White's Lake NS ** **Antigonish County** 172 Clarence Stevens, Sr., Dartmouth NS 160 Blake Maybank, White's Lake NS **

Counties (cont'd) **NOVA SCOTIA (cont'd) Cumberland County Lunenburg County** Clarence Stevens, Sr., Dartmouth NS (+2) 208 Joan Czapalay, Halifax NS (+1) 271 201 Blake Maybank, White's Lake NS ** 207 Blake Maybank, White's Lake NS ** 185 Clarence Stevens, Sr., Dartmouth NS Don MacNeill, Halifax NS 199 181 Don MacNeill, Halifax NS **Pictou County Digby County** Blake Maybank, White's Lake NS ** 171 232 Blake Maybank, White's Lake NS ** 167 Clarence Stevens, Sr., Dartmouth NS 228 Angus MacLean, Coldbrook NS **** 227 Wayne Neily, Tremont NS (+1) **Queens County** 223 Don MacNeill, Halifax NS (+6) 204 Clarence Stevens, Sr., Dartmouth NS (+2) 223 Murray Newell. Clark's Harbour NS *6 214 Larry Neily, Lawrencetown NS (+1) **Shelburne County** 206 Clarence Stevens, Sr., Dartmouth NS (+6) John Nickerson, Clark's Harbour NS ***** 346 Murray Newell, Clark's Harbour NS *6 324 **Guvsborough County** 308 Joan Czapalav, Halifax NS (+1) Tom Kavanaugh, Canso NS **** Blake Maybank, White's Lake NS ** 273 271 202 Mike King, Eastern Passage NS *** 265 Clarence Stevens, Sr., Dartmouth NS (+10) 167 Blake Maybank, White's Lake NS ** 213 Don MacNeill, Halifax NS (+3) Angus MacLean, Coldbrook NS **** 166 Clarence Stevens, Sr., Dartmouth NS (+8) 195 185 Mike King, Eastern Passage NS *** Halifax County (Regional Municipality) Ryan Dudragne, Regina SK (new) 162 380 Fulton Lavender, Spryfield NS (+29 - 3 yrs) 153 Wayne Neily, Tremont NS 380 Clarence Stevens II, Beaver Bank NS (+4) Victoria County 346 Clarence Stevens, Sr., Dartmouth NS (+3) 336 Blake Maybank, White's Lake NS ** 194 Angus MacLean, Coldbrook NS **** Wayne Neily, Tremont NS 328 Don MacNeill, Halifax NS 192 307 Mike King, Eastern Passage NS *** 260 Suzanne Borkowski, Halifax NS ** **Yarmouth County** Angus MacLean, Coldbrook NS **** 216 272 Blake Maybank, White's Lake NS ** Murray Newell, Clark's Harbour NS *6 205 Wayne Neily, Tremont NS (+1) 267 224 Angus MacLean, Coldbrook NS **** **Hants County** 211 Don MacNeill, Halifax NS (+1) 181 Clarence Stevens, Sr., Dartmouth NS Clarence Stevens, Sr., Dartmouth NS (+5) 198 156 Blake Maybank, White's Lake NS ** 174 Larry Neily, Lawrencetown NS (+1) Wayne Neily, Tremont NS 158 **Inverness County** Wayne Neily, Tremont NS 172 **County Combinations Kings County** 266 Angus MacLean, Coldbrook NS **** 261 Gordon Tufts, Wolfville NS *6 All Nova Scotian Counties Added Together 257 Richard Stern, Kentville NS **** (threshold 1500) 204 Wayne Neily, Tremont NS (+6) 3389 Blake Maybank, White's Lake NS ** 201 Clarence Stevens, Sr., Dartmouth NS (+8) 3374 Clarence Stevens, Sr., Dartmouth NS (+165) 184 Don MacNeill, Halifax NS (+2) 2779 Don MacNeill, Halifax NS (+35)

2614

1751

Wayne Neily, Tremont NS (+9)

Larry Neily, Lawrencetown NS (+49)

183

181

168

Blake Maybank, White's Lake NS **

Larry Neily, Lawrencetown NS (+5)

Ian Roseby, Wilmot NS ****

NOVA SCOTIA (cont'd)

County Combinations (cont'd)

| Annapolis Valley (threshold 200) |
|----------------------------------|
| (Kings & Annapolis) |

- 274 Angus MacLean, Coldbrook NS ****
- 228 Clarence Stevens, Sr., Dartmouth NS (+9)
- 214 Blake Maybank, White's Lake NS **
- 207 Ian Roseby, Wilmot NS ****
- 205 Larry Neily, Lawrencetown NS (new)

Cape Breton Island (threshold 200)

(Cape Breton, Inverness, Richmond & Victoria)

- 227 Clarence Stevens II, Beaver Bank NS (new)
- 221 Wayne Neily, Tremont NS
- 205 Angus MacLean, Coldbrook NS ****

Central Nova Scotia (threshold 200) (Halifax, Hants, Kings, Lunenburg, Queens & Annapolis)

- 400 Clarence Stevens II, Beaver Bank NS (+8)
- 375 Clarence Stevens, Sr., Dartmouth NS (+1)
- 358 Blake Maybank, White's Lake NS **
- 347 Don MacNeill, Halifax NS
- 259 Ian Roseby, Wilmot NS ****
- 229 Larry Neily, Lawrencetown NS (+4)

Other Locations

Bon Portage Island

- 221 Joan Czapalay, Halifax NS (+1)
- 160 Ryan Dudragne, Regina SK (new)

Brier Island

- 252 Richard Stern, Kentville NS ****
- 223 Angus MacLean, Coldbrook NS ****
- 221 Blake Maybank, White's Lake NS **
- 210 Don MacNeill, Halifax NS (+5)
- 206 Wayne Neily, Tremont NS (+1)
- 197 Larry Neily, Lawrencetown NS
- 178 Clarence Stevens, Sr., Dartmouth NS (+17)

Cape Breton Highlands National Park

175 Wayne Neily, Tremont NS

Digby Neck & Islands

- 229 Blake Maybank, White's Lake NS **
- 212 Larry Neily, Lawrencetown NS
- 193 Clarence Stevens, Sr., Dartmouth NS (+24)

Eastern Shore

- 258 Blake Maybank, White's Lake NS **
- 255 Don MacNeill, Halifax NS (+1)
- 200 Clarence Stevens, Sr., Dartmouth NS (+15)
- 193 Suzanne Borkowski, Halifax NS **

Northern Nova Scotia (threshold 200) (Cumberland, Colchester, Pictou, Guysborough & Antigonish)

- 262 Clarence Stevens, Sr., Dartmouth NS (+5)
- 250 Blake Maybank, White's Lake NS **
- 229 Don MacNeill, Halifax NS

Southern Nova Scotia (threshold 200) (Shelburne, Digby & Yarmouth)

- 325 Blake Maybank, White's Lake NS **
- 306 Clarence Stevens, Sr., Dartmouth NS (+5)
- 276 Don MacNeill, Halifax NS
- 240 Larry Neily, Lawrencetown NS (+1)

Mainland Nova Scotia (threshold 250) (exc. Cape Breton Island)

- 415 Clarence Stevens II, Beaver Bank NS (+2)
- 395 Clarence Stevens, Sr., Dartmouth NS (+4)
- 393 Blake Maybank, White's Lake NS **
- 366 Don MacNeill, Halifax NS
- 335 Mike King, Eastern Passage NS ***
- 283 Larry Neily, Lawrencetown NS (+3)

Cape Sable Island

- 334 John Nickerson, Clark's Harbour NS *****
- 316 Murray Newell, Clark's Harbour NS *6
- 246 Joan Czapalay, Halifax NS
- 236 Blake Maybank, White's Lake NS **
- 224 Clarence Stevens, Sr., Dartmouth NS (+7)
- 155 Don MacNeill, Halifax NS (+2)

Chebucto Peninsula

- 263 Blake Maybank, White's Lake NS **
- 177 Clarence Stevens, Sr., Dartmouth NS

Dartmouth City Limits

185 Clarence Stevens, Sr., Dartmouth NS (+5)

Far Eastern Shore

161 Blake Maybank, White's Lake NS **

Hartlen Point

- 250 Mike King, Eastern Passage NS ***
- 222 Clarence Stevens, Sr., Dartmouth NS (+11)
- 206 Blake Maybank, White's Lake NS **
- 187 Don MacNeill, Halifax NS

Peggy's Cove Loop

218 Blake Maybank, White's Lake NS **

| NOVA SCOTIA (cont'd) Oth | ner Locations (cont'd) |
|--|--|
| Petite Riviere 161 Clarence Stevens, Sr., Dartmouth NS Port Latour Peninsula 158 Blake Maybank, White's Lake NS ** | Seal Island 244 Blake Maybank, White's Lake NS ** 200 Angus MacLean, Coldbrook NS **** 178 Don MacNeill, Halifax NS 164 Larry Neily, Lawrencetown NS |
| Prospect Peninsula 182 Blake Maybank, White's Lake NS ** | |
| PRINCE EDWARD ISLAND | Prince Edward Island National Park 207 David Seeler, Charlottetown PE (new) 195 Angus MacLean, Coldbrook NS **** |
| NEWFOUNDLAND AND LABRADOR | |
| Codroy Valley 189 Blake Maybank, White's Lake NS ** | St. John's 179 Blake Maybank, White's Lake NS ** |
| Gros Morne National Park 196 Blake Maybank, White's Lake NS ** | Western Newfoundland 248 Blake Maybank, White's Lake NS ** |
| Northern Peninsula 207 Blake Maybank, White's Lake NS ** | |
| SPECIAL LISTS CANADA-WIDE | MOUNTAIN (all Canada) |
| MOUNTAIN (all Canada) | MOUNTAIN (all Canada) Above 2000 metres |
| Above 1500 metres 148 Jerry Pilny, Calgary AB 139 Bill Wilson, Calgary AB | 82 Bill Wilson, Calgary AB 79 Jerry Pilny, Calgary AB |
| 125 Richard Cannings, Naramata BC ** | SEWAGE LAGOONS (all Canada) |
| 106 Wayne Weber, Delta BC *94 Joan McDonald, Calgary AB94 Malcolm McDonald, Calgary AB | 211 Jacques Bouvier, St-Isidore ON (+2)183 Robert Parsons, Winnipeg MB (+1) |
| 79 Burke Korol, Barrie ON | SEEN IN EVERY MONTH (all Canada) 85 Bill Wilson, Calgary AB (+1) |
| AMAT LISTS (<u>A</u> LL <u>M</u> ONTHS <u>A</u> DDED <u>T</u> OGET (Monthly Lifelists Combined, i.e. Jan | HER) . Lifelist + Feb. Lifelist + + Dec. Lifelist for Area) |
| AMAT CANADA | AMAT ALBERTA |
| 3505 Eric Tull, Calgary AB 3335 Blake Maybank, White's Lake NS ** 3200 Danny Tyson, Langley BC (+17) | 2283 Bill Wilson, Calgary AB (+27) 1954 Eric Tull, Calgary AB |
| 2813 Bill Wilson, Calgary AB (+18) 2566 Robert Parsons, Winnipeg MB | AMAT MANITOBA 2369 Robert Parsons, Winnipeg MB |
| AMAT BRITISH COLUMBIA | AMAT NOVA SCOTIA |
| 3200 Danny Tyson, Langley BC (+17) | 2444 Blake Maybank, White's Lake NS ** 1505 Larry Neily, Lawrencetown NS (new) |

OTHER CANADA RELATED LISTS

| ABSAT (All Border States Added Together) - the 13 states sharing a border with Canada | | | | | | |
|---|---|---------|---|--|--|--|
| | AK, WA, ID, MT, ND, MN, MI, OH, PA, NY, VT, | | | | | |
| 1616 | Larry Neily, Lawrencetown NS | 1261 | Wayne Weber, Delta BC * | | | |
| 1581 | Rolph Davis, King City ON (+155) | 1112 | Brooke Clibbon, Calgary AB | | | |
| 1397 | | 1048 | Andrew Davis, Winnipeg MB ** | | | |
| 1397 | Eric Tull, Calgary AB | 1055 | Martin Bowman, Williamstown ON | | | |
| | | | | | | |
| AOU (| Checklist Area 2048 spp. (threshold 1000) | Countri | ies Birded (threshold 40) | | | |
| 1361 | Mike Toochin, Richmond BC (+1) | 98 | Barry Attridge, London, ON | | | |
| 1345 | Hugh Currie, Toronto ON | 75 | David Stirling, Victoria BC | | | |
| 1230 | Barry Attridge, London ON (+7) | 58 | Theo Hofmann, Thornhill ON (+1) | | | |
| 1198 | Blake Maybank, White's Lake NS ** | 40 | Ilay Ferrier, Knowlton QC † | | | |
| 1188 | David Stirling, Victoria BC | | | | | |
| 1168 | Richard Cannings, Naramata BC ** | Northe | rn North America (threshold 400) | | | |
| | | (Canada | a, Alaska, St. Pierre & Miquelon & Greenland) | | | |
| Holar | ctic 1990 spp. (threshold 800) | 588 | Theo Hofmann, Thornhill ON | | | |
| 1230 | Blake Maybank, White's Lake NS ** | 555 | Mike Toochin, Richmond BC (+2) | | | |
| 1078 | Eric Tull, Calgary AB (+20) | 504 | Eric Tull, Calgary AB | | | |
| 1034 | Brooke Clibbon, Calgary AB (+17) | 475 | Joan McDonald, Calgary AB (+4) | | | |
| 1009 | Joan McDonald, Calgary AB | 474 | Malcolm McDonald, Calgary AB (+4) | | | |
| 1005 | Malcolm McDonald, Calgary AB | 473 | Brooke Clibbon, Calgary AB | | | |
| | | 412 | Robert Parsons, Winnipeg MB | | | |
| Comn | nonwealth of Nations (threshold 1000) | | | | | |
| 2540 | Eric Tull, Calgary AB (+107) | World - | North of Arctic Circle (threshold 90) | | | |
| 2393 | Barry Attridge, London ON (+11) | 137 | Joan McDonald, Calgary AB | | | |
| 2370 | Brooke Clibbon, Calgary AB (+112) | 137 | Malcolm McDonald, Calgary AB | | | |
| 2123 | Phillip Cram, Calgary AB (+67) | 95 | Blake Maybank, White's Lake NS ** | | | |
| 1687 | Theo Hofmann, Thornhill ON (+14) | | | | | |
| | 1 | • | s in Canada | | | |
| | 1 | 20 | Danny Tyson, Langley BC | | | |

"AND NOW FOR SOMETHING COMPLETELY DIFFERENT" LISTS

Species seen on TV!

2329 Hugh Currie, Toronto ON



Yellow Warbler at Britannia Conservation Area, Ottawa, ON on May 5, 2012

NATIONAL LIFELISTS (Foreign)

| Austra | alia (threshold 200) | Panama | a (threshold 400) |
|--------|---------------------------------------|---------|--------------------------------------|
| 598 | Martin Edwards, Kingston ON † | 714 | Mike Mulligan, Calgary AB (+2) |
| 559 | Mike Toochin, Richmond BC | 512 | Mike Toochin, Richmond BC |
| 521 | Roger Foxall, Surrey BC | Ì | |
| 515 | Russell Cannings, Burnaby BC (new) | Switzer | land (threshold 140) |
| 488 | Eric Tull, Calgary AB | 143 | Theo Hofmann, Thornhill ON (new) |
| 482 | Brooke Clibbon, Calgary AB | Ì | |
| 454 | Hugh Currie, Toronto ON | Taiwan | (threshold 300) |
| 443 | Barry Attridge, London ON | 300+ | Jo Ann MacKenzie, Surrey BC |
| 437 | David Stirling, Victoria BC | Ì | |
| 410 | Burke Korol, Barrie ON | USA (th | reshold 500) |
| 328 | Rolph Davis, King City ON | 805 | Mike Toochin, Richmond BC |
| 313 | Gordon Grieef, Winnipeg MB (new) | 776 | Roger Foxall, Surrey BC (new) |
| 311 | Theo Hofmann, Thornhill ON | 679 | Barry Attridge, London ON (+1) |
| | | 679 | Hugh Currie, Toronto ON |
| Brazil | (threshold 400) | 650 | Robert Parsons, Winnipeg MB |
| 1158 | Rolph Davis, King City ON (+9) | 622 | Martin Bowman, Williamstown ON |
| 595 | Roger Foxall, Surrey BC (new) | 615 | Larry Neily, Lawrencetown NS (+1) |
| 594 | Mike Toochin, Richmond BC (+51) | 610 | Gordon Payne, London ON (+9) |
| | | 604 | Ian Platt, London ON |
| Costa | Rica (threshold 400) | 576 | Bill Crins, Peterborough ON (new) |
| 790 | Mike Mulligan, Calgary AB (+13) | 552 | Gordon Grieef, Winnipeg MB (new) |
| 438 | Ian Platt, London ON | 547 | Wayne Neily, Tremont NS (new) |
| 428 | Roger Foxall, Surrey BC (new) | 543 | Richard Cannings, Naramata BC ** |
| | | 535 | Burke Korol, Barrie ON |
| India | (threshold 400) | Ì | |
| 662 | Rudolf Koes, Winnipeg MB (+27) | USA - L | ower 48 (threshold 500) |
| | | 712 | Mike Mulligan, Calgary AB (new) |
| Mexic | o (threshold 400) | 683 | Roger Foxall, Surrey BC (new) |
| 880 | Mike Mulligan, Calgary AB (+2) | 671 | Rolph Davis, King City ON (new) |
| 569 | David Stirling, Victoria BC | 646 | Mike Toochin, Richmond BC |
| 563 | Olivier Barden, Québec City, QC (new) | 614 | Larry Neily, Lawrencetown NS (+1) |
| 488 | Hugh Currie, Toronto ON | 581 | Martin Bowman, Williamstown ON |
| | | 551 | Bill Crins, Peterborough ON (+9) |
| New Z | Zealand (threshold 150) | 543 | Richard Cannings, Naramata BC ** |
| 172 | Russell Cannings, Burnaby BC | 529 | Olivier Barden, Québec City, QC (+4) |
| | | 516 | Gordon Grieef, Winnipeg MB (new) |

POLICY ON LISTS THAT HAVE NOT BEEN UPDATED

Lists of people who have not reported for over five years and lists of deceased birders after two years are to be deleted, with the exception of those that are in the top 3 of any category. Positions 4 and 5 in any category may be kept or deleted at the discretion of the compiler (small list compared to leaders, older, etc.). Lists that have not been updated for six to ten years will be dropped by the tenth year (perhaps before) unless they are leading in a category. Those lists may be kept or deleted at the discretion of the compiler. For the World Families Lifelist, lists of people who have not reported for over one year are to be deleted. These guidelines are an attempt at consistency.

INTERNATIONAL GEOGRAPHIC AREA LIFELISTS (Foreign)

| Centra | al America (threshold 500) | | Pale | arctic |
|--------|---------------------------------------|---|------|--|
| 1047 | Mike Mulligan, Calgary AB (+6) | ĺ | 632 | David Stirling, Victoria BC |
| 872 | Olivier Barden, Québec City, QC (new) | ĺ | 506 | Eric Tull, Calgary AB (+20) |
| 548 | Theo Hofmann, Thornhill ON (new) | ĺ | 464 | Brooke Clibbon, Calgary AB (+15) |
| 546 | Barry Attridge, London ON (+3) | ĺ | | |
| 527 | Hugh Currie, Toronto ON | ĺ | West | tern Palearctic 923 spp. (threshold 300) |
| 512 | Mike Toochin, Richmond BC | ĺ | 596 | Mark Dennis, St-Lazare QC |
| | | ĺ | 445 | Joan McDonald, Calgary AB |
| Easte | rn Hemisphere (threshold 1000) | ĺ | 443 | Malcolm McDonald, Calgary AB |
| 2395 | Eric Tull, Calgary AB (new) | ĺ | 437 | Martin Edwards, Kingston ON † |
| 2214 | Brooke Clibbon, Calgary AB (new) | ĺ | 397 | Mike Newey, South Surrey BC (new) |
| | | ĺ | 384 | David Stirling, Victoria BC |
| Middle | e East (threshold 200) | ĺ | 372 | Theo Hofmann, Thornhill ON (+2) |
| 279 | Eric Tull, Calgary AB (+25) | ĺ | 337 | Barry Attridge, London ON |
| 250 | Brooke Clibbon, Calgary AB (+16) | ĺ | 331 | Roger Foxall, Surrey BC (new) |
| | | İ | 324 | Martin Bowman, Williamstown ON |
| | | i | 309 | Gillian Horgan, Williamstown ON |

OCEAN REGIONS (ABA defined)

| | , | | | | |
|-----------------------------|----------------------------------|-----|-------------------------------|----------------------------------|--|
| Indian Ocean (threshold 80) | | | Atlantic Ocean (threshold 50) | | |
| 242 | Martin Edwards, Kingston ON † | - 1 | 103 | Theo Hofmann, Thornhill ON (new) | |
| 189 | Eric Tull, Calgary AB (+30) | | 86 | Barry Attridge, London ON | |
| 184 | Phillip Cram, Calgary AB | | 70 | Hugh Currie, Toronto ON | |
| 180 | Roger Foxall, Surrey BC | | 64 | David Stirling, Victoria BC | |
| 177 | Hugh Currie, Toronto ON | | 58 | Burke Korol, Barrie ON | |
| 176 | Brooke Clibbon, Calgary AB (+26) | | | | |
| 175 | Martin Bowman, Williamstown ON | | Paci | fic Ocean (threshold 150) | |
| 175 | Gillian Horgan, Williamstown ON | | 553 | Martin Edwards, Kingston ON † | |
| 124 | David Stirling, Victoria BC | | 256 | Mike Toochin, Richmond BC | |
| 120 | Barry Attridge, London ON | | 238 | Barry Attridge, London ON | |
| 109 | Theo Hofmann, Thornhill ON (new) | | 236 | David Stirling, Victoria BC | |
| | | | 190 | Eric Tull, Calgary AB | |
| | | | 164 | Theo Hofmann, Thornhill ON (new) | |



Western Scrub-Jay in New Westminster, BC on October 17, 2012 Photo courtesy Brian Elder.

CONTINENTAL (the ABA defined areas and others)

(see North America and the AOU area on a previous page)

| Africa | (threshold 500) | Euras | ia (threshold 500) |
|--------|------------------------------------|-------|-----------------------------------|
| 1769 | Martin Edwards, Kingston ON † | 2237 | Martin Edwards, Kingston ON † |
| 1267 | Hugh Currie, Toronto ON | 1180 | Roger Foxall, Surrey BC (+200) |
| 1145 | Phillip Cram, Calgary AB (+1) | 997 | David Stirling, Victoria BC |
| 969 | David Stirling, Victoria BC | 987 | Hugh Currie, Toronto ON |
| 905 | Brooke Clibbon, Calgary AB (+82) | 971 | Eric Tull, Calgary AB (+14) |
| 905 | Eric Tull, Calgary AB (+66) | 938 | Barry Attridge, London ON |
| 893 | Barry Attridge, London ON | 929 | Brooke Clibbon, Calgary AB (+10) |
| 868 | Martin Bowman, Williamstown ON | 898 | Mark Dennis, St-Lazare QC (new) |
| 791 | Mike Toochin, Richmond BC (+1) | 865 | Mike Toochin, Richmond BC (+2) |
| 786 | Rolph Davis, King City ON (+229) | 772 | Martin Bowman, Williamstown ON |
| 786 | Roger Foxall, Surrey BC (+3) | 758 | Gillian Horgan, Williamstown ON |
| 781 | Gillian Horgan, Williamstown ON | 722 | Phillip Cram, Calgary AB (+5) |
| 770 | Sharon Toochin, Richmond BC | | |
| 768 | Burke Korol, Barrie ON | Europ | e (threshold 200) |
| | | 526 | Mark Dennis, St-Lazare QC (new) |
| Antar | ctica (South Polar) (threshold 25) | 357 | Theo Hofmann, Thornhill ON (+13) |
| 37 | Theo Hofmann, Thornhill ON | 343 | Malcolm McDonald, Calgary AB |
| 35 | Burke Korol, Barrie ON | 342 | Joan McDonald, Calgary AB |
| 33 | Brooke Clibbon, Calgary AB | 337 | Rudolf Koes, Winnipeg MB (new) |
| 33 | Eric Tull, Calgary AB | 323 | Martin Bowman, Williamstown ON |
| 32 | Rudolf Koes, Winnipeg MB | 308 | Gillian Horgan, Williamstown ON |
| 32 | Richard Tafel, North Bay ON *6 | 295 | Eric Tull, Calgary AB (+7) |
| 29 | David Stirling, Victoria BC | 292 | Ian Platt, London ON |
| 28 | Barry Attridge, London ON | 265 | Brooke Clibbon, Calgary AB (+8) |
| | | 253 | Phillip Cram, Calgary AB (+5) |
| Asia (| threshold 500) | 234 | Barry Attridge, London ON |
| 857 | Eric Tull, Calgary AB (+15) | | |
| 826 | Brooke Clibbon, Calgary AB (+7) | South | America (threshold 500) |
| 756 | Mike Toochin, Richmond BC (new) | 2605 | Martin Edwards, Kingston ON † |
| 733 | Rudolf Koes, Winnipeg MB (new) | 1751 | Hugh Currie, Toronto ON |
| | | 1715 | Mike Toochin, Richmond BC (+142 |
| Austra | alasia (threshold 400) | 1710 | Rolph Davis, King City ON (+10) |
| 998 | Martin Edwards, Kingston ON † | 1195 | Roger Foxall, Surrey BC |
| 757 | Roger Foxall, Surrey BC (+1) | 1131 | Olivier Barden, Québec City, QC |
| 559 | Mike Toochin, Richmond BC (new) | 1120 | David Stirling, Victoria BC (+46) |
| 504 | Eric Tull, Calgary AB (new) | 1004 | Barry Attridge, London ON (+1) |
| 503 | Barry Attridge, London ON | 886 | Mark Dennis, St-Lazare QC (new) |
| 499 | Brooke Clibbon, Calgary AB (new) | 863 | Eric Tull, Calgary AB |
| 410 | Burke Korol, Barrie ON | 859 | Phillip Cram, Calgary AB |
| | | 759 | Theo Hofmann, Thornhill ON |
| | | 756 | Burke Korol, Barrie ON |

The Acadian Peninsula led yet again, with 3 qualifying 2012 entries. Nova Scotia led the way again in enthusiasm in 2012 with 10 qualifying lists (7 from the same source, Clarence Stevens, Sr.). ON followed with 7, 5 from Josh Vandermeulen. Ryan Dudragne also had 5 qualifying lists, 2 from SK and 3 from NS. The highest 2012 local year list was the 282 species from Josh Vandermeulen in Essex County, a new CLC record there. Josh also set records in Northern Ontario (249), Moosonee Area (179), Wellington County (165) and Rainy River District (162). Wow, way to go! Daniel Sawatzky beat his year old Regina Area list (193) and set the standard for the Regina City Limits list (159). Mark Dennis set a record at the St-Lazare sand pits (175). All Local Year Lists from the year 2012 are in boldface.

BRITISH COLUMBIA

| BC & Alaska (threshold 300) | | Vano | ouver | |
|---|--|--|--------------|---|
| 390 2000 | Mike Toochin, Richmond BC | 245 | 2007 | Ilya Povalyaev, Calgary AB |
| | | 244 | | John Luce, Surrey BC |
| | | 239 | | Danny Tyson, Langley BC |
| Clover Poir | t/Beaconhill Park, Victoria | 236 | 1992 | Wayne Weber, Delta BC |
| 135 | David Stirling, Victoria BC | 233 | | Jo Ann MacKenzie, Surrey BC |
| | | 195 | | Rick Tyson, Surrey BC |
| Creston Va | lley | 139 | 1995 | Blake Maybank, White's Lake NS |
| 174 | Burke Korol, Barrie ON | 124 | | Burke Korol, Barrie ON |
| | | | | |
| | | | | |
| Okanagan \ | /alley | Victo | oria | |
| Okanagan V 248 2010 | /alley Russell Cannings, Burnaby BC | Victo | oria 2011 | Jeremy Kimm, Victoria BC |
| • | | | | Jeremy Kimm, Victoria BC Bryan Gates, Victoria BC |
| 248 2010 | Russell Cannings, Burnaby BC | 246 | | |
| 248 2010 225 | Russell Cannings, Burnaby BC Burke Korol, Barrie ON | 246 215 | 2011 | Bryan Gates, Victoria BC |
| 248 2010 225 199 | Russell Cannings, Burnaby BC Burke Korol, Barrie ON Laurie Rockwell, Summerland BC | 246 215 138 | 2011 | Bryan Gates, Victoria BC Bill Wilson, Calgary AB |
| 248 2010 225 199 | Russell Cannings, Burnaby BC Burke Korol, Barrie ON Laurie Rockwell, Summerland BC Blake Maybank, White's Lake NS | 246 215 138 | 2011 | Bryan Gates, Victoria BC Bill Wilson, Calgary AB |
| 248 2010 225 199 177 1995 | Russell Cannings, Burnaby BC Burke Korol, Barrie ON Laurie Rockwell, Summerland BC Blake Maybank, White's Lake NS | 246 215 138 Wes | 2011 | Bryan Gates, Victoria BC Bill Wilson, Calgary AB nays |
| 248 2010 225 199 177 1995 Vancouver | Russell Cannings, Burnaby BC Burke Korol, Barrie ON Laurie Rockwell, Summerland BC Blake Maybank, White's Lake NS | 246 215 138 Wes 203 | 2011 | Bryan Gates, Victoria BC Bill Wilson, Calgary AB nays Burke Korol, Barrie ON |

ALBERTA

| Calgary Region (80 km circle) | | | | Calg | ary City | / Limits |
|-------------------------------|------|---------------------------------|---|------|----------|---------------------------------|
| 250 | 2005 | Phillip Cram, Calgary AB | | 209 | 2010 | Bill Wilson, Calgary AB (BIGBY) |
| 242 | 2004 | Bill Wilson, Calgary AB | | 205 | 2012 | Bill Wilson, Calgary AB (BIGBY) |
| 239 | 2012 | Bill Wilson, Calgary AB | | 194 | 2010 | Phillip Cram, Calgary AB |
| 229 | 2005 | Joan McDonald, Calgary AB | | 128 | 2004 | Alan Fishkin, Nanoose Bay BC |
| 229 | 2005 | Malcolm McDonald, Calgary AB | | | | |
| 222 | 2012 | Bill Wilson, Calgary AB (BIGBY) | | Edm | onton | |
| 203 | 2005 | Alan Fishkin, Nanoose Bay BC | | 187 | 1977 | Eric Tull, Calgary AB |
| 185 | 2006 | Eric Tull, Calgary AB | | | | |
| 183 | 1986 | Blake Maybank, White's Lake NS | | Kana | anaskis | Country |
| | | | 1 | 137 | 2004 | Bill Wilson, Calgary AB |

SASKATCHEWAN

| Candle Lak | e | Prince Albert National Park | | | |
|----------------------------------|----------------------------|-----------------------------|----------|----------------------------|--|
| 155 | Burke Korol, Barrie ON | 123 | | Burke Korol, Barrie ON | |
| Cypress Hi | lls | Saskatoon | | | |
| 136 2008 | Daniel Sawatzky, Regina SK | 184 | | Burke Korol, Barrie ON | |
| 134 2009 | Ryan Dudragne, Regina SK | 167 | 2010 | Ryan Dudragne, Regina SK | |
| 128 | Burke Korol, Barrie ON | 151 | 2005 | Bill Wilson, Calgary AB | |
| Elbow | i | Swift Current Area | | | |
| 135 2010 | Ryan Dudragne, Regina SK | 122 | 2010 | Ryan Dudragne, Regina SK | |
| Last Mount | ain Lake | Regina Area | | | |
| 160 1992 | Daniel Sawatzky, Regina SK | 193 | 2012 | Daniel Sawatzky, Regina SK | |
| | | 120 | 2012 | Ryan Dudragne, Regina SK | |
| Provincial Parks in Saskatchewan | | Regin | a City L | imits | |
| 137 2010 | Ryan Dudragne, Regina SK | 159 | 2012 | Daniel Sawatzky, Regina SK | |

MANITOBA

| Chur | chill | | Southeastern Manitoba | | | | |
|-------------------|-------|--------------------------------|-----------------------|-------|---------|--------------------------------|--|
| 137 | 1999 | Rudolf Koes, Winnipeg MB | | 271 | 1987 | Robert Parsons, Winnipeg MB | |
| 127 | 1999 | Robert Parsons, Winnipeg MB | | 167 | 1998 | Blake Maybank, White's Lake NS | |
| 121 | 1981 | Blake Maybank, White's Lake NS | | | | | |
| 118 | 1999 | Gordon Grieef, Winnipeg MB | | South | westerr | n Manitoba | |
| 90 | | Alex Gray, Mississauga ON | | 204 | 2003 | Robert Parsons, Winnipeg MB | |
| | | | | 174 | | Burke Korol, Barrie ON | |
| Delta Marsh | | | | 149 | 2002 | Bill Wilson, Calgary AB | |
| 153 | 1991 | Robert Parsons, Winnipeg MB | | 133 | 2000 | Blake Maybank, White's Lake NS | |
| | | | | | | | |
| Oak Hammock Marsh | | | Winni | peg | | | |
| 168 | 1986 | Robert Parsons, Winnipeg MB | | 203 | 1984 | Robert Parsons, Winnipeg MB | |



Ruby-throated Hummingbird at Wayne Neily's feeder Tremont, NS on July 1, 2012

ONTARIO

Counties, Districts, Municipalities

Chatham-Kent (Municipality)

146 Burke Korol, Barrie ON

 $\label{eq:city} \textbf{City of Ottawa (Reg. Mun.) former Carleton Co.}$

217 1990 Larry Neily, Lawrencetown NS184 2012 Robert Pinilla, Cumberland ON

Durham (Regional Municipality)

222 Craig McLauchlan, Whitby ON187 2000 Frank Pinilla, Richmond Hill ON

Essex (County)

282 2012 Joshua Vandermeulen, Guelph ON

189 Burke Korol, Barrie ON

147 1983 Blake Maybank, White's Lake NS

Prescott-Russell (United Counties)

212 2009 Jacques Bouvier, St-Isidore ON

Wellington (County)

165 2012 Joshua Vandermeulen, Guelph ON

123 Burke Korol, Barrie ON

Haldimand - Norfolk (Municipality)

140 Burke Korol, Barrie ON

Muskoka (District Municipality)

157 Burke Korol, Barrie ON

Middlesex County (London)

225 1990 William Lindley, London ON

182 1961 Eric Tull, Calgary AB

Parry Sound (District Municipality)

129 Burke Korol, Barrie ON

Rainy River (District)

162 2012 Joshua Vandermeulen, Guelph ON

York (Regional Municipality)

257 Craig McLauchlan, Whitby ON

211 2010 Bruce Brydon, Holland Landing ON

County Combinations

Chatham-Kent/Essex/Lambton

189

Burke Korol, Barrie ON



White-winged Dove at North Bay, ON on February 18, 2012

| ONTARIO (cont'd) Other | Locations | | | |
|--|---|--|--|--|
| Fanshawe Park, London | Point Pelee Christmas Bird Count Circle | | | |
| 157 2006 William Lindley, London ON | 292 2005 Alan Wormington, Leamington ON 259 2012 Joshua Vandermeulen, Guelph ON | | | |
| Kingston | 201 1988 Colleen Lindley, London ON | | | |
| 261 1998 Joel Ellis, Kingston ON | 201 1988 William Lindley, London ON | | | |
| 254 1998 Paul Mackenzie, Kingston ON | 187 Burke Korol, Barrie ON | | | |
| 226 2012 Paul Mackenzie, Kingston ON | 158 1983 John Zoch, Leamington ON | | | |
| 168 1987 Blake Maybank, White's Lake NS | 154 Alfred Adamo, York ON | | | |
| | 144 1983 Blake Maybank, White's Lake NS | | | |
| Long Point | | | | |
| 210 2006 Olivier Barden, Québec City, QC | Rattray Marsh, Mississauga | | | |
| 183 1990 William Lindley, London ON | 193 1982 Alex Gray, Mississauga ON | | | |
| 134 Burke Korol, Barrie ON | Para la sur Oliviatore a Pira I O sur I O're I | | | |
| Manager Avec | Rondeau Christmas Bird Count Circle | | | |
| Moosonee Area 179 2012 Joshua Vandermeulen, Guelph ON | 249 Jim Burk, Blenheim ON | | | |
| 179 2012 Joshua Vandermeulen, Guelph ON | I 126 Burke Korol, Barrie ON | | | |
| North Bay | │ │ Rondeau Provincial Park | | | |
| 225 2002 Richard Tafel, North Bay ON | 198 Hugh Currie, Toronto ON | | | |
| 220 2002 Mondra Paron, Mondra Bay Off | Tagir carrie, referite circ | | | |
| Northern Ontario | Tommy Thompson Conservation Area | | | |
| 249 2012 Joshua Vandermeulen, Guelph ON | , , | | | |
| 129 Burke Korol, Barrie ON | | | | |
| | Toronto (Greater Toronto Area) | | | |
| Point Pelee National Park | 188 2004 Frank Pinilla, Richmond Hill ON | | | |
| 154 Burke Korol, Barrie ON | 165 Burke Korol, Barrie ON | | | |
| 141 Don Perks, Mississauga ON | | | | |
| 131 Craig McLauchlan, Whitby ON | Toronto (50 km radius from the R.O.M.) | | | |
| 131 Daniel St-Hilaire, Hull QC | 276 Craig McLauchlan, Whitby ON | | | |
| | 251 Don Perks, Mississauga ON | | | |
| | 219 Hamish McLean, Toronto ON | | | |
| | 212 2000 Frank Pinilla, Richmond Hill ON | | | |
| ONTARIO/QUEBEC | | | | |
| ONTARIO/QUEBEC | | | | |
| Ottawa/Gatineau (OFNC Checklist Circle) | St. Isidore (50 km circle) | | | |
| 239 1990 Larry Neily, Lawrencetown NS | 233 2011 Jacques Bouvier, St-Isidore ON | | | |
| 220 Daniel St-Hilaire, Hull QC | | | | |
| 215 1983 Blake Maybank, White's Lake NS | | | | |
| 191 2012 Robert Pinilla, Cumberland ON | | | | |
| • | ' | | | |
| | | | | |
| QUEBEC | | | | |
| Outaouais (COO Checklist Area) | Saguenay/Lac St-Jean | | | |
| 209 Daniel St-Hilaire, Hull QC | 236 Germain Savard, Saint-Fulgence QC | | | |
| | 1 | | | |
| Plaisance | St-Lazare Sand Pit | | | |
| 163 Daniel St-Hilaire, Hull QC | 175 2012 Mark Dennis, St-Lazare QC | | | |

NEW BRUNSWICK

| County Combinations | South East (Westmorland, Kent & Albert Co.) (thres. 150) |
|---------------------|--|
| | 477 0000 1 11 1 5 1 1 5 1 1 1 1 5 |

177 2009 Juliette Pellerin, Boudreau West NB152 2012 Juliette Pellerin, Boudreau West NB

Counties Kent County

179 1973 Eric Tull, Calgary AB

Other Locations

Acadian Peninsula 2005 **Grand Manan** 231 Jocelyne Godin, Bertrand NB Jolande St-Pierre, Alderwood NB 141 2007 Juliette Pellerin, Boudreau West NB 217 2009 215 2007 Denise Godin, Bertrand NB 2007 Rosita Lanteigne, Caraquet NB 213 2012 Jolande St-Pierre, Alderwood NB 213 **Kouchibouguac National Park** Michel Chiasson, Caraguet NB 202 200 2009 Frank Branch, Trudel NB 177 1973 Eric Tull, Calgary AB 199 Hilaire Chiasson, Lamèque NB 192 2012 Denise Godin, Bertrand NB Jude Larocque, Coteau Road NB 176 150 2012 Michel Chiasson, Caraquet NB

NOVA SCOTIA Counties

| Annapolis County | Halifax County (Regional Municipality) | | | | | |
|--|---|--|--|--|--|--|
| 153 2007 Ian Roseby, Wilmot NS | 274 2009 Mike King, Eastern Passage NS | | | | | |
| 126 2009 Clarence Stevens, Sr., Dartmout | NS 235 2009 Clarence Stevens, Sr., Dartmouth NS | | | | | |
| | 218 1993 Blake Maybank, White's Lake NS | | | | | |
| Antigonish County | 192 1987 Don MacNeill, Halifax NS | | | | | |
| 124 2010 Clarence Stevens, Sr., Dartme | uth NS 146 2012 Clarence Stevens, Sr., Dartmouth NS | | | | | |
| | 173 2007 Suzanne Borkowski, Halifax NS | | | | | |
| Colchester County | | | | | | |
| 133 2011 Clarence Stevens, Sr., Dartmout | NS Hants County | | | | | |
| 123 1987 Don MacNeill, Halifax NS | 120 2010 Clarence Stevens, Sr., Dartmouth NS | | | | | |
| | | | | | | |

Cumberland County Kings

Joan Czapalay, Halifax NS143 1988 Blake Maybank, White's Lake NS

127 2009 Clarence Stevens, Sr., Dartmouth NS

Digby County

142 2009 Clarence Stevens, Sr., Dartmouth NS
129 1997 Blake Maybank, White's Lake NS
127 1981 Larry Neily, Lawrencetown NS

Lunenburg County

164 2009 Clarence Stevens, Sr., Dartmouth NS125 2012 Clarence Stevens, Sr., Dartmouth NS

Yarmouth County

184 1998 Blake Maybank, White's Lake NS162 2011 Clarence Stevens, Sr., Dartmouth NS

Kings County

133 2012 Clarence Stevens, Sr., Dartmouth NS

Pictou County

126 2010 Clarence Stevens, Sr., Dartmouth NS

Queens County

147 2009 Clarence Stevens, Sr., Dartmouth NS

Shelburne County

251 Joan Czapalay, Halifax NS 194 John Nickerson, Clark's Harbour NS 172 2009 Clarence Stevens, Sr., Dartmouth NS 162 2012 Ryan Dudragne, Regina SK 156 1998 Blake Maybank, White's Lake NS 2012 Clarence Stevens, Sr., Dartmouth NS 129

County Combinations

Annapolis Valley (threshold 150) Southern Nova Scotia (threshold 150) (Shelburne, Digby & Yarmouth) (Kings & Annapolis) 204 2009 Clarence Stevens, Sr., Dartmouth NS 218 Clarence Stevens, Sr., Dartmouth NS 2009 206 1994 Blake Maybank, White's Lake NS Central Nova Scotia (threshold 150) 162 2012 Ryan Dudragne, Regina SK (Halifax, Hants, Kings, Lunenburg, 154 1986 Don MacNeill, Halifax NS **Queens & Annapolis)** 154 2012 Clarence Stevens, Sr., Dartmouth NS 267 2009 Clarence Stevens, Sr., Dartmouth NS 238 1991 Blake Maybank, White's Lake NS Mainland Nova Scotia (threshold 180) (exc. Cape Breton Island) 212 1987 Don MacNeill, Halifax NS 204 2012 Clarence Stevens, Sr., Dartmouth NS 309 2009 Mike King, Eastern Passage NS 309 2009 Clarence Stevens, Sr., Dartmouth NS Northern Nova Scotia (threshold 150) 308 2009 Clarence Stevens II, Beaver Bank NS (Cumberland, Colchester, Pictou, Blake Maybank, White's Lake NS 269 1993 **Guysborough & Antigonish)** 249 1988 Don MacNeill, Halifax NS 2009 Clarence Stevens, Sr., Dartmouth NS 241 2012 Clarence Stevens, Sr., Dartmouth NS 156 2001 Blake Maybank, White's Lake NS 151 1987 Don MacNeill, Halifax NS **All Nova Scotian Counties Added Together** (Combination of Best Years) (threshold 1000) 2359 Clarence Stevens, Sr., Dartmouth NS (+70) 1994 Blake Maybank, White's Lake NS ** 1561 Don MacNeill, Halifax NS

Other Locations

| Bon Portage Island Chebucto Peninsula | | | | | 'eninsula | | |
|---|---------------------|---|----------------------|--------------|-------------------------------------|--|--|
| 180 | | Joan Czapalay, Halifax NS | 144 | 2007 | Blake Maybank, White's Lake NS | | |
| 160 | 2012 | Ryan Dudragne, Regina SK | | | | | |
| | | | Digby Neck & Islands | | | | |
| Brier | [·] Island | | 141 | 2009 | Clarence Stevens, Sr., Dartmouth NS | | |
| 131 | | Suzanne Benoit, Ft. Saskatchewan AB ** | 129 | 1997 | Blake Maybank, White's Lake NS | | |
| 128 | 1997 | Blake Maybank, White's Lake NS | | | | | |
| 127 | 2009 | Clarence Stevens, Sr., Dartmouth NS | Eastern Shore | | | | |
| | | | 1 455 | 4004 | Diales Machault Wildela Lales NO | | |
| | | | 155 | 1991 | Blake Maybank, White's Lake NS | | |
| | | | 149 | 1991 1987 | Don MacNeill, Halifax NS | | |
| Cape | Sable | Island | | | • | | |
| Cape 225 | e Sable | Island Murray Newell, Clark's Harbour NS | 149 | | • | | |
| • | 2009 | | 149 | 1987 | • | | |

NEWFOUNDLAND AND LABRADOR

NOVA SCOTIA (cont'd)

Pan Partaga Island

Gros Morne National Park

Chabuata Baningula

140 Blake Maybank, White's Lake NS

SPECIAL LOCATIONS CANADA-WIDE

SEWAGE LAGOONS (all Canada)

126 2009 Jacques Bouvier, St-Isidore ON

OTHER CANADA RELATED LISTS

ABSAT (All Border States Added Together) - the 13 states sharing a border with Canada AK, WA, ID, MT, ND, MN, MI, OH, PA, NY, VT, NH & ME Total = 5647 (threshold 800) Combination of best years 879 Eric Tull, Calgary AB

Commonwealth of Nations (threshold 700)

1053 2005 Phillip Cram, Calgary AB

783 2002 Eric Tull, Calgary AB

NATIONAL LIFELISTS (Foreign)

Australia (threshold 200)

467 2012 Russell Cannings, Burnaby BC



Zephyr, our cat who loves bird-watching, boning up on where to find the birds at Lawrencetown, NS on November 22, 2012

LOCAL DAY LISTS

While I am certain that some Big Days took place in Canada last year, none were reported to us for 2012. Thresholds will have to be based on the difficulty in a given area, but those set for the provinces and territories should do for now.

| BRITISH COLUMBIA | | | ONTARIO/QUEBEC | | | | |
|-------------------------------------|----------------|----------------------------------|---|--------------|---|--|--|
| Okanagan Valley | | | Ottawa/Gatineau (OFNC Checklist Circle) | | | | |
| 174 | 21-May-95 | Richard Cannings, Naramata BC | 155 | 27-Aug-83 | Blake Maybank, White's Lake NS | | |
| 174 | 21-May-95 | Blake Maybank, White's Lake NS | | | | | |
| 155 | 18-May-86 | Wayne Weber, Delta BC | St. Isidore (50 km circle) | | | | |
| | | | 147 | 28-29-May-11 | Jacques Bouvier, St-Isidore ON (24 hrs) | | |
| Vancou | uver | | 136 | 22-May-05 | Jacques Bouvier, St-Isidore ON | | |
| 120 | 10-May-70 | Wayne Weber, Delta BC | | | | | |
| | | | QUEBEC | | | | |
| Victoria | а | | 1 | | | | |
| 127 | 5-May-84 | David Stirling, Victoria BC | Cap T | ourmente | | | |
| | | | 135 | 27-May-02 | Olivier Barden, Québec City QC | | |
| ALBER | RTA | | | | | | |
| | | | NEW BRUNSWICK | | | | |
| Calgar | y Region (80 I | km circle) | | | | | |
| 165 | 24-May-96 | Blake Maybank, White's Lake NS | Acadi | an Peninsula | | | |
| 151 | 5-Jun-06 | Phillip Cram, Calgary AB | 116 | 31-May-06 | Rosita Lanteigne, Caraquet NB | | |
| | | | 114 | 31-May-06 | Michel Chiasson, Caraquet NB | | |
| | | | 112 | 31-May-06 | Jolande St-Pierre, Alderwood NB | | |
| ONTAR | RIO | | | | | | |
| Counties, Districts, Municipalities | | | CUMULATIVE DAY LISTS | | | | |
| York (Regional Municipality) | | | Seen on Taverner Cup Days | | | | |
| 150 | 18-May-09 | Bruce Brydon, Holland Landing ON | 150 | 25-May-02 | Frank Pinilla, Richmond Hill ON | | |



The Northern Lapwing that arrived too late for Stanfest, at the Stanfest grounds in Canso, NS on Nov. 15, 2012

***** LOCAL WINTER LIFELISTS *****

Local Winter Lifelists are followed by Local Single Winter Lists. Thresholds for these lists will be based on the difficulty in a given area, but those set for the provinces and territories should do for now.

In the winter of 2011-12, the top gains were by Clarence Stevens, Sr. in Shelburne County and Cape Sable Island, NS, both +13. Jolande St-Pierre had a +11 in the Acadian Peninsula. Three new lists were created. Juliette Pellerin added South East NB (Westmorland, Kent & Albert Counties) starting at 142. Larry Neily added an Annapolis County list starting at 100 and joined the Annapolis Valley (Kings & Annapolis Counties) at a leading 116.

BRITISH COLUMBIA

Vancouver

Danny Tyson, Langley BC (+4)Blake Maybank, White's Lake NS **

Vancouver Island

222 David Stirling, Victoria BC

Victoria

212 David Stirling, Victoria BC

168 Jeremy Kimm, Victoria BC (new)

SASKATCHEWAN

Regina Area

71 Daniel Sawatzky, Regina SK (+3)

Regina City Limits

65 Daniel Sawatzky, Regina SK (+2)

The Elbow

71 Ryan Dudragne, Regina SK (+3)

QUEBEC

Québec City

145 Olivier Barden, Québec City, QC

ALBERTA

Calgary Region (80 km circle)

127 Phillip Cram, Calgary AB (+3)

Calgary City Limits

111 Phillip Cram, Calgary AB (+2)

ONTARIO

Kingston

155 Paul Mackenzie, Kingston ON

St. Isidore (50 km circle)

113 Jacques Bouvier, St-Isidore ON

ONTARIO/QUEBEC

Ottawa/Gatineau (OFNC Checklist Circle)

127 Larry Neily, Lawrencetown NS

NEW BRUNSWICK

Acadian Peninsula

Jolande St-Pierre, Alderwood NB (+11)
 Michel Chiasson, Caraquet NB (+4)

96 Denise Godin, Bertrand NB (+5)

94 Jude Larocque, Coteau Road NB (+4 - 3 yrs)

South East (Westmorland, Kent & Albert Co.)

142 Juliette Pellerin, Boudreau West NB (new)

***** LOCAL WINTER LIFELISTS *****

NOVA SCOTIA

Counties (threshold 80)

| Annapolis County | | Kings (| Kings County | | | | |
|--|---|---|--|--|--|--|--|
| 100 | Larry Neily, Lawrencetown NS (new) | 101 | Blake Maybank, White's Lake NS ** | | | | |
| | | 99 | Don MacNeill, Halifax NS | | | | |
| Digby County | | 94 | Clarence Stevens, Sr., Dartmouth NS (+9) | | | | |
| 99 | Blake Maybank, White's Lake NS ** | 86 | Larry Neily, Lawrencetown NS (new) | | | | |
| Halifax County (Regional Municipality) | | | Lunenburg County | | | | |
| 198 | Blake Maybank, White's Lake NS ** | 126 | Clarence Stevens, Sr., Dartmouth NS (+5) | | | | |
| 188 | Clarence Stevens, Sr., Dartmouth NS (+4) | 104 | Blake Maybank, White's Lake NS ** | | | | |
| 186 | Don MacNeill, Halifax NS | 100 | Don MacNeill, Halifax NS | | | | |
| 162 | Mike King, Eastern Passage NS *** | I | | | | | |
| 91 | Larry Neily, Lawrencetown NS (new) | • | s County | | | | |
| | | 87 | Clarence Stevens, Sr., Dartmouth NS | | | | |
| | urne County | | | | | | |
| 133 | Blake Maybank, White's Lake NS ** | • | uth County | | | | |
| 124 | Clarence Stevens, Sr., Dartmouth NS (+13) | 89 | Clarence Stevens, Sr., Dartmouth NS (+1) | | | | |
| | | 88 | Blake Maybank, White's Lake NS ** | | | | |
| | County Combinations | | | | | | |
| Annap | oolis Valley (threshold 85) | Northe | Northern Nova Scotia (threshold 85) | | | | |
| (Kings | s & Annapolis) | (Cumb | (Cumberland, Colchester, Pictou, | | | | |
| 116 | Larry Neily, Lawrencetown NS (new) | Guysbo | orough & Antigonish) | | | | |
| 114 | Blake Maybank, White's Lake NS ** | 121 | Blake Maybank, White's Lake NS ** | | | | |
| 110 | Don MacNeill, Halifax NS | 90 | Don MacNeill, Halifax NS | | | | |
| 110 | Clarence Stevens, Sr., Dartmouth NS (+10) | | | | | | |
| • | | ! | | | | | |
| | | • | rn Nova Scotia (threshold 85) | | | | |
| Centra | al Nova Scotia (threshold 100) | (Shelbu | urne, Digby & Yarmouth) | | | | |
| Centra (Halifa | al Nova Scotia (threshold 100) x, Hants, Kings, Lunenburg, | (Shelb) 156 | urne, Digby & Yarmouth) Blake Maybank, White's Lake NS ** | | | | |
| Centra (Halifa Queen | al Nova Scotia (threshold 100) ax, Hants, Kings, Lunenburg, as & Annapolis) | (Shelbu 156 145 | urne, Digby & Yarmouth) Blake Maybank, White's Lake NS ** Clarence Stevens, Sr., Dartmouth NS (+8) | | | | |
| Centra (Halifa Queen 219 | al Nova Scotia (threshold 100) ux, Hants, Kings, Lunenburg, us & Annapolis) Blake Maybank, White's Lake NS ** | (Shelb) 156 | urne, Digby & Yarmouth) Blake Maybank, White's Lake NS ** | | | | |
| Centra (Halifa Queen 219 208 | al Nova Scotia (threshold 100) ax, Hants, Kings, Lunenburg, as & Annapolis) Blake Maybank, White's Lake NS ** Clarence Stevens, Sr., Dartmouth NS (+4) | (Shelbu 156 145 85 | urne, Digby & Yarmouth) Blake Maybank, White's Lake NS ** Clarence Stevens, Sr., Dartmouth NS (+8) Don MacNeill, Halifax NS | | | | |
| Centra (Halifa Queen 219 208 204 | Al Nova Scotia (threshold 100) (x, Hants, Kings, Lunenburg, (as & Annapolis) Blake Maybank, White's Lake NS ** Clarence Stevens, Sr., Dartmouth NS (+4) Don MacNeill, Halifax NS | (Shelbu 156 145 85 | urne, Digby & Yarmouth) Blake Maybank, White's Lake NS ** Clarence Stevens, Sr., Dartmouth NS (+8) Don MacNeill, Halifax NS a Scotian Counties Added Together | | | | |
| Centra (Halifa Queen 219 208 | al Nova Scotia (threshold 100) ax, Hants, Kings, Lunenburg, as & Annapolis) Blake Maybank, White's Lake NS ** Clarence Stevens, Sr., Dartmouth NS (+4) | (Shelbu 156 145 85 All Nov (Comb | urne, Digby & Yarmouth) Blake Maybank, White's Lake NS ** Clarence Stevens, Sr., Dartmouth NS (+8) Don MacNeill, Halifax NS a Scotian Counties Added Together bination of Winter Lists) (threshold 600) | | | | |
| Centra (Halifa Queen 219 208 204 144 | al Nova Scotia (threshold 100) ax, Hants, Kings, Lunenburg, as & Annapolis) Blake Maybank, White's Lake NS ** Clarence Stevens, Sr., Dartmouth NS (+4) Don MacNeill, Halifax NS Larry Neily, Lawrencetown NS (new) | (Shelbu 156 145 85 All Nov (Comb | urne, Digby & Yarmouth) Blake Maybank, White's Lake NS ** Clarence Stevens, Sr., Dartmouth NS (+8) Don MacNeill, Halifax NS a Scotian Counties Added Together sination of Winter Lists) (threshold 600) Blake Maybank, White's Lake NS ** | | | | |
| Centra (Halifa Queen 219 208 204 144 Mainla | al Nova Scotia (threshold 100) (x, Hants, Kings, Lunenburg, (as & Annapolis) Blake Maybank, White's Lake NS ** Clarence Stevens, Sr., Dartmouth NS (+4) Don MacNeill, Halifax NS Larry Neily, Lawrencetown NS (new) | (Shelbu 156 145 85 All Nov (Comb 1264 1200 | urne, Digby & Yarmouth) Blake Maybank, White's Lake NS ** Clarence Stevens, Sr., Dartmouth NS (+8) Don MacNeill, Halifax NS a Scotian Counties Added Together sination of Winter Lists) (threshold 600) Blake Maybank, White's Lake NS ** Clarence Stevens, Sr., Dartmouth NS (+133) | | | | |
| Centra (Halifa Queen 219 208 204 144 Mainla (exc. C | Al Nova Scotia (threshold 100) (ax, Hants, Kings, Lunenburg, (as & Annapolis) Blake Maybank, White's Lake NS ** Clarence Stevens, Sr., Dartmouth NS (+4) Don MacNeill, Halifax NS Larry Neily, Lawrencetown NS (new) and Nova Scotia (threshold 120) Cape Breton Island) | (Shelbu 156 145 85 All Nov (Comb | urne, Digby & Yarmouth) Blake Maybank, White's Lake NS ** Clarence Stevens, Sr., Dartmouth NS (+8) Don MacNeill, Halifax NS a Scotian Counties Added Together sination of Winter Lists) (threshold 600) Blake Maybank, White's Lake NS ** | | | | |
| Centra (Halifa Queen 219 208 204 144 Mainla (exc. C | Al Nova Scotia (threshold 100) (x, Hants, Kings, Lunenburg, (as & Annapolis) Blake Maybank, White's Lake NS ** Clarence Stevens, Sr., Dartmouth NS (+4) Don MacNeill, Halifax NS Larry Neily, Lawrencetown NS (new) And Nova Scotia (threshold 120) Cape Breton Island) Blake Maybank, White's Lake NS ** | (Shelbu 156 145 85 All Nov (Comb 1264 1200 | urne, Digby & Yarmouth) Blake Maybank, White's Lake NS ** Clarence Stevens, Sr., Dartmouth NS (+8) Don MacNeill, Halifax NS a Scotian Counties Added Together sination of Winter Lists) (threshold 600) Blake Maybank, White's Lake NS ** Clarence Stevens, Sr., Dartmouth NS (+133) | | | | |
| Centra (Halifa Queen 219 208 204 144 Mainla (exc. C | al Nova Scotia (threshold 100) (x, Hants, Kings, Lunenburg, (s & Annapolis) Blake Maybank, White's Lake NS ** Clarence Stevens, Sr., Dartmouth NS (+4) Don MacNeill, Halifax NS Larry Neily, Lawrencetown NS (new) and Nova Scotia (threshold 120) Cape Breton Island) Blake Maybank, White's Lake NS ** Clarence Stevens, Sr., Dartmouth NS (+5) | (Shelbu 156 145 85 All Nov (Comb 1264 1200 | urne, Digby & Yarmouth) Blake Maybank, White's Lake NS ** Clarence Stevens, Sr., Dartmouth NS (+8) Don MacNeill, Halifax NS a Scotian Counties Added Together sination of Winter Lists) (threshold 600) Blake Maybank, White's Lake NS ** Clarence Stevens, Sr., Dartmouth NS (+133) | | | | |
| Centra (Halifa Queen 219 208 204 144 Mainla (exc. C 247 221 212 | Al Nova Scotia (threshold 100) (ax, Hants, Kings, Lunenburg, (as & Annapolis) Blake Maybank, White's Lake NS ** Clarence Stevens, Sr., Dartmouth NS (+4) Don MacNeill, Halifax NS Larry Neily, Lawrencetown NS (new) And Nova Scotia (threshold 120) Cape Breton Island) Blake Maybank, White's Lake NS ** Clarence Stevens, Sr., Dartmouth NS (+5) Don MacNeill, Halifax NS | (Shelbu 156 145 85 All Nov (Comb 1264 1200 | urne, Digby & Yarmouth) Blake Maybank, White's Lake NS ** Clarence Stevens, Sr., Dartmouth NS (+8) Don MacNeill, Halifax NS a Scotian Counties Added Together sination of Winter Lists) (threshold 600) Blake Maybank, White's Lake NS ** Clarence Stevens, Sr., Dartmouth NS (+133) | | | | |
| Centra (Halifa Queen 219 208 204 144 Mainla (exc. C | al Nova Scotia (threshold 100) (x, Hants, Kings, Lunenburg, (s & Annapolis) Blake Maybank, White's Lake NS ** Clarence Stevens, Sr., Dartmouth NS (+4) Don MacNeill, Halifax NS Larry Neily, Lawrencetown NS (new) and Nova Scotia (threshold 120) Cape Breton Island) Blake Maybank, White's Lake NS ** Clarence Stevens, Sr., Dartmouth NS (+5) | (Shelbu 156 145 85 All Nov (Comb 1264 1200 | urne, Digby & Yarmouth) Blake Maybank, White's Lake NS ** Clarence Stevens, Sr., Dartmouth NS (+8) Don MacNeill, Halifax NS a Scotian Counties Added Together sination of Winter Lists) (threshold 600) Blake Maybank, White's Lake NS ** Clarence Stevens, Sr., Dartmouth NS (+133) | | | | |

***** LOCAL WINTER LIFELISTS *****

NOVA SCOTIA (cont'd)

Other Locations (threshold 80)

Brier Island

89 Blake Maybank, White's Lake NS **

Cape Sable Island

117 Blake Maybank, White's Lake NS **
118 Clarence Stevens, Sr., Dartmouth NS (+13)

Chebucto Peninsula

Blake Maybank, White's Lake NS **
Clarence Stevens, Sr., Dartmouth NS

Dartmouth City Limits

121 Clarence Stevens, Sr., Dartmouth NS (+1)

Digby Neck & Islands

96 Blake Maybank, White's Lake NS **

Eastern Shore

127 Don MacNeill, Halifax NS

120 Blake Maybank, White's Lake NS **

Hartlen Point

87 Don MacNeill, Halifax NS

87 Clarence Stevens, Sr., Dartmouth NS

Peggy's Cove Loop

102 Blake Maybank, White's Lake NS **

Prospect Peninsula

85 Blake Maybank, White's Lake NS **



Red-bellied Woodpecker at your compiler's feeders in Lawrencetown, NS on Nov. 27, 2012 (photo by Antoinette Neily)

***** LOCAL SINGLE WINTER LISTS *****

Local Single Winter Lists had seven qualifying 2011-12 lists, 4 from Clarence Stevens, Sr. of NS, 2 from NB and one from ON. Clarence Stevens, Sr.'s 129 in Mainland NS was the highest, but his 122 for Central Nova Scotia was better, albeit both are multi-county lists. Jacques Bouvier's 113 for the St-Isidore, ON circle was the best smaller local area list, and also a new best there by 19 species. A new best was also set for the Acadian Peninsula. Denise Godin tied the old record of 75, but Jolande St-Pierre beat it by 7 to set a new standard at 82.

| BRITISH COLUMBIA | | | ONTARIO | | | |
|-------------------------------|-------|--------------------------------|--------------------------------|-------|---------------------------------|--|
| Vancouver | | | । Kingston | | | |
| 158 | 95/96 | Danny Tyson, Langley BC | 106 | 05/06 | Paul Mackenzie, Kingston ON | |
| 105 | 90/91 | Blake Maybank, White's Lake NS | | | | |
| | | | St-Isidore (50 km circle) | | | |
| | | | 113 | 11/12 | Jacques Bouvier, St-Isidore ON | |
| ALBEF | RTA | | İ | | • | |
| | | | Toronto (Greater Toronto Area) | | | |
| Calgary Region (80 km circle) | | | 115 | 93/94 | Hugh Currie, Toronto ON | |
| 79 | 04/05 | Phillip Cram, Calgary AB | İ | | | |
| | | | NEW BRUNSWICK | | | |
| Calgary City Limits | | | Acadian Peninsula | | | |
| 65 | 00/01 | Phillip Cram, Calgary AB | 82 | 11/12 | Jolande St-Pierre, Alderwood NB | |
| | | | 75 | 11/12 | Denise Godin, Bertrand NB | |

NOVA SCOTIA Counties

| Halifax County (Regional Municipality) | | Pictou County | | | |
|--|-------|-------------------------------------|------------------|-------------------------------------|-------------------------------------|
| 148 | 08/09 | Mike King, Eastern Passage NS | 63 | 10/11 | Clarence Stevens, Sr., Dartmouth NS |
| 121 | 08/09 | Don MacNeill, Halifax NS | | | |
| 109 | 01/02 | Blake Maybank, White's Lake NS | Queens County | | |
| 101 | 10/11 | Clarence Stevens, Sr., Dartmouth NS | 63 | 10/11 | Clarence Stevens, Sr., Dartmouth NS |
| 98 | 11/12 | Clarence Stevens, Sr., Dartmouth NS | | | |
| | | | Shelburne County | | |
| Lunenburg County | | 65 | 11/12 | Clarence Stevens, Sr., Dartmouth NS | |
| 78 | 10/11 | Clarence Stevens Sr. Dartmouth NS | 1 | | |

County Combinations

| Mainland Nova Scotia (threshold 85) (exc. Cape Breton Island) | | Central Nova Scotia (threshold 80) (Halifax, Hants, Kings, Lunenburg, | | | |
|---|-------|---|---------------------|-------|-------------------------------------|
| 172 | 01/02 | Blake Maybank, White's Lake NS | Queens & Annapolis) | | |
| 164 | 08/09 | Mike King, Eastern Passage NS | 130 | 08/09 | Don MacNeill, Halifax NS |
| 137 | 08/09 | Clarence Stevens, Sr., Dartmouth NS | 128 | 08/09 | Clarence Stevens, Sr., Dartmouth NS |
| 130 | 08/09 | Don MacNeill, Halifax NS | 122 | 11/12 | Clarence Stevens, Sr., Dartmouth NS |
| 129 | 11/12 | Clarence Stevens Sr. Dartmouth NS | | | |

***** YEARLY SUMMARY *****

There were 116 (up 3 from 2011, hereafter shown simply as +3) listers reporting qualifying provincial or territorial lifelists. Six birders again made the lists for 10 or more provinces or territories in 2012. Alex Gray is alone in being on all 13 lists. Blake Maybank is on 12 having scraped his way onto the NU list through the virtues of rounding. He is still missing NT. The other 4 are all on 11 lists, each missing NU and one other; Roger Foxall (NT), Peter Mitchell (NS), Wayne Neily (NF), and Eric Tull (NS). It should surprise no one that same names hold the top six spots on the ATPAT list. In seventh spot is John Luce, also 7th with 8 qualifying provincial or territorial lifelists.

A total of 119 (+2) birders made at least one of the 33 (E) categories in the lifelist tables, with 742 (+34) total listings. Eight listers were on 15 or more of the 33 categories. Blake Maybank is on 28, Eric Tull on 27, Alex Gray on 25, Roger Foxall & Wayne Neily on 21; and David Stirling, Brooke Clibbon and Peter Mitchell on 16.

In the 2012 Year List section's 29 (E) categories, 93 (+3) birders were on at least one list, and the total number of listings was 394 (+28). Nine (+2) birders were listed 10 or more times. Eric Tull was on 23 lists, followed by Blake Maybank with 20 and Bill Wilson with 15. In the Day List section there were 15 (E) categories, with 39 (E) listers and 65 (+1) listings. Unchanged since 2009, 3 enthusiasts had listings in 5 or more categories. Blake Maybank had 8, Eric Tull and Alex Gray 6 each.

In the Winter Lifelist section there were 25 (+1) categories, with 65 (+1) birders and 163 (+4) listings. Leading all comers were Bill Wilson and Blake Maybank with 9, followed by Clarence Stevens, Sr. with 8; then Alex Gray, Larry Neily and Eric Tull with 7 listings each. There were 18 (E) Single Winter categories, with 57 (+2) listers and 129 (+2) listings. Clarence Stevens, Sr. was tops with 9; Joan McDonald and Malcolm McDonald were next at 8 each; while Alex Gray and Blake Maybank were next at 7 each.

We had 246 (+6) areas (including special and other categories) where Local Lifelists were kept, 97 (+2) for Local Year Lists, 10 (E) for Local Day Lists, 38 (+3) for Local Winter Lifelists, and 14 (+1) for Local Single Winter Lists. There were 117 (+2) listers, with 879 (+43) individual listings in the Local Lifelists section, 68 (+1) listers and 219 (+14) lists in the Local Year List category, 12 (E) listers and 16 (E) lists for Local Day Lists, 19 (+2) and 72 (+8) for Local Winter Lifelists, and 11 (E) and 26 (+1) for Local Single Winter Lists. Combining all Local Listing categories there were 119 (+2) listers with 1212 (+66) entries. Blake Maybank had his name on 107 (E). Clarence Stevens, Sr. has second spot with 81 (+2), while Burke Korol remained in 3rd at 58 (E).

Overall we now have 139 (+1) listers keeping lists for 525 (+13) categories. There were 2705 (+135) individual entries on our lists, for an average of 19.5 (+0.9) lists per birder. Thirty-four (-3) listers are on fewer than five lists, while 17 (+2) had more than twice the average number of lists that passed their respective thresholds: Phil Cram 39 (+6), Roger Foxall 41 (+5), Mike Toochin 44 (+3), Hugh Currie 45 (+1), Joan McDonald 46 (+1), Malcolm McDonald 46 (+1), Robert Parsons 50 (E), David Stirling 51 (-1), Wayne Neily 57 (+1), Alex Gray 59 (E), Don MacNeill 61 (-1), Larry Neily 64 (+11 for the largest gain), Bill Wilson 68 (+2), Burke Korol 95 (E), Clarence Stevens, Sr. 109 (+5), Eric Tull 110 (+1) and Blake Maybank 179 (-1).

For the ninety-nine percent of you that have internet access, please visit the Canadian Listers' Corner website at http://www.neilyworld.com/neilyworld/listerscorner/listers-corner.htm, where you will find the thresholds, area definitions, the old form, some Canadian listing history; and be able to keep posted on the latest developments. Please try hard to get your changes from the previous year to me by January 31st.

IMPORTANT: If any of your contact information changes, please let *Canadian Listers' Corner* know along with your other friends. *Canadian Listers' Corner* can be reached by email at larry.neily@hotmail.com. Please note the new email and the new mailing address for CLC as of 2012: Box 293, 483 Main Street, Lawrencetown, Annapolis County, NS BOS 1M0.

The *News & Views* section started a couple of years ago has been well-received, so I will continue it. It does require a bit of input from you however; so keep those emails coming. The following are brief excerpts (rarely with slight editing) from your messages, related to trips, birds or life's adventures. To the many of you who just said "Thank you", "You're welcome".

Alfred Adamo: "Please add also my updated World List - 1795 sp. and if you are interested, 2350 unique subspecies, based on the Clements 6.7 checklist. My long anticipated 400th for Ontario was the sensational Thick-billed Kingbird at Presqu'ile. I never thought I would have reached this milestone so quickly!" "Thank you for doing this - it is a way to connect with like-minded folks that we may never meet! I envy your retirement even if money may be a bit tight! Please give my regards also to Antoinette." **Editor:** "Thanks." - We met Alfred near Picton in 2010 watching the Black-bellied Whistling-Duck."

Barry Attridge: "I have just ten increases in the totals from last year. There would be more if you had a West Indies list because we spent six weeks driving a rental car the length of Cuba. Joan had a hip replacement this year so we did not have any BIG trips. We are off to Texas this week for about six weeks. I was surprised to learn that you have moved to Nova Scotia. We spent a month there in July SLOWLY following the coast from Digby to Halifax - Joan was really needing the new hip so we relaxed and enjoyed the scenery. I expected to learn that you were off to Arizona, having mentioned that previously. We love that area and visit it often, especially Cochise County. PS Joan was a Utahn." Editor: "We will have a West Indies list just as soon as someone (hint, hint) submits one. Cuba too."

Olivier Barden: "Quebec: 280 - Just barely nudged my best year from back in 2003. Started putting some effort into it in October, but required much travel and effort in late December!"

Martin Bowman & Gillian Horgan: "The World and Family increases were mostly the result of a trip to Argentina in December, our first trip to South America. The increases in the ABA and Total Ticks were mostly the product of a Feb-Mar trip through the US Southwest . . . got all 3 species of Rosy-Finches after failing quite a few times on previous trips. Bird of the Year was Common Potoo .. the lodge we stayed at in Misiones province had 2 females on eggs and we actually saw one of the young as it hatched . . . unforgettable Thanks for doing this as always. ."

Brooke Clibbon & Eric Tull: "Greetings from Qatar. We will be here till July of this year and then return to Canada. We had another great birding year, although not as intensive as 2011. We visited Oman, France, Australia, Seychelles, Tanzania and Uganda."

Phil Cram: "Many thanks for the herculean effort, Larry. I am sure everyone appreciates what you do in a normal year, let alone a crazy one like you've had this year. I hope you soon get settled in to your new home – which Lawrencewtown is it?" **Editor:** "We are in Lawrencetown, Annapolis County."

"2012 was a Big Year for three friends and myself from Calgary: Brian Elder, Mike Mulligan and Ray Woods, (one of whom, Mike, is a fellow lister on Listers' Corner). We called it Fur and Feathers 500 – with the goal of seeing 500 species of birds plus mammals in Canada during 2012. You can read about it on our blog http://canadafurandfeathers.blogspot.com. I will try to convince the other two guys to become "Listers" – we have each broken some of the old Year List records, both for Canada and for ATPAT." Editor: "Thanks. It worked. Brian and Ray have joined."

"It's been great fun, visiting every province and territory, meeting some of the keen birders in each part of the country, and seeing all those birds and mammals. The big year accounts for some dramatic increases in some of my numbers, as well as some new entries."

"Brian wrote an excellent summary of the birds of the Big Year in one of the final blog postings: http://canadafurandfeathers.blogspot.ca/2012/12/a-look-back-at-birds-of-our-big-year.html, which you might like to link to as well as the blog itself." Editor: "Well worth reading! What a year!"

Bill Crins: "I was in Colombia from mid-January to mid-February."

Hugh Currie: "My 700th ABA bird was Yellow-legged Gull at St. John's, Nfld."

Joan Czapalay: "I am happily birding in the South West staying with a cousin in California then going to Tucson for Feb. and March to stay with a friend. I really need to set up an Avisis electronic list. I have never added in my totals from 3 weeks birding in Sask. to my ABA list! I write them in my field guides. My ABA list has not been updated for several years. I know it is well over 650 since two trips birding in California and a trip to Florida. Last year I added 7 birds in AZ and 3 in New Mexico. I will work on getting my lists organized this year!" **Editor:** "Good luck. And perhaps we'll finally meet in AZ this coming winter."

Rolph A. Davis: "My next trip is Bhutan in April with my two bird-watching sons. Looking forward to it."

Mark Dennis: "2012 was an interesting year for me as it included an unexpected opportunity to visit Reno, Nevada for something related to my old job. I tagged on a few extra days to the trip and, even though it was July, it got me a couple life birds. Short trips to Maine and New Hampshire added more ABA ticks but the bird of the year for me was the Presqu'ile Park, Ontario Thick-billed Kingbird, proof in feathers that anything can turn up, you just have to get out to find it."

"My wife Sandra and I visited Panama in January and Cuba in April adding a few lifers though, inevitably, we missed a fair few too. Quebec had some nice birds but not a lot in the way of rarities. A Western Grebe on the Ottawa River, a self-found Pacific Loon, a Province second Little Egret and, finally, a Red-headed Woodpecker were all welcome 'additions' except that they weren't as I'd previously made a mess of my Excel files and the sum total was four out in the wrong direction. I decided to redo the whole World list from scratch which resulted in a few adjustments up and down on various lists."

"In 2012 I again put a lot of effort into my local patch, St-Lazare sand pits in Quebec – not least because I had more time available since being released by my old employers to pursue a new career path. I saw 175 species for the year there, a new site record. There were also some site list additions, the 'best' being Buff-breasted Sandpiper. I had long expected the species but did not expect to read about it on-line while I was in New Hampshire to take part in a pelagic trip. Thankfully it stuck and I was able to get a few photos too, a new species for my photographed ABA species list also which is 436; 378 digital only and a further 58 species on slides. For those interested in a diversity of interests, I did a lot of dragonflying and added Comet Darner to the actual Quebec list and co-found a colony of River Bluets, also a new species for Quebec."

"Perhaps we could have a tongue-in-cheek list of finders of Province/State/County/Country firsts with the bar set at one? I have three accepted National firsts, having added new species to the lists of the UK, Greece and Egypt..."

Ryan Dudragne: "It is much slower in pace so far for me than last year, particularly since this winter is very long and graced with fewer lingering birds than the magical 2011-2012 season. You may enjoy an ultra-condensed version of my 2012 birding year below."

"Since 2012 was a special year for me, I decided to commemorate the time with another Sask big year attempt. I had two goals: to obtain 300 birds on my Saskatchewan life list before October, and also hope to observe as many as possible within this great province (but at least 275). I knew that my first goal would be fairly easy with a bit of luck since I was only two birds away; sure enough, on March 31st I reached the milestone by picking out my nemesis the Mew Gull at the local gull roost."

"As for my second goal, things did not go as I had planned (do they ever?). Incidentally, 2012 was also a Dickcissel invasion year in Sask, and after finishing my work contract in July I spent the better part of August in fruitless searches for this elusive species SE of Regina, missing the opportune window of success by about a week. Meanwhile, as the summer months wore on I made a decision to put my big SK year on hold and instead jumped on an opportunity to head east to Nova Scotia for the fall. By the time I flew out at the end of August I was well on pace for a good total with 251 SK birds already, despite missing a few of the rarities and several boreal species."

"Most of my time in NS was spent on beautiful Bon Portage Island where it soon became apparent that, instead of a SK big year, I had a good shot at reaching a different milestone - 300 Canadian birds in a year. I had good fortune with a few common and rare Nova Scotia birds that were likewise new to a land-locked

prairie boy. Two weeks into my trip, I knocked off Dickcissel and Buff-breasted Sandpiper (two long-standing nemeses of mine) in the same day for 275 Canadian year birds."

"My second-last day on the island provided my final NS lifer, a female Summer Tanager. After taking the train from Halifax to Montréal I spent the remainder of October and the first week of November in La Belle Province before returning to Saskatchewan, just in time to enjoy the first provincial record of Hepatic Tanager. The very same day, some friends and I also observed my lifer Brant (SK life bird #304; Cdn year bird #298). Just when I had thoughts of perhaps salvaging the remnants of my Sask big year, we had a major blizzard two days later which froze up most of the open water and began what would turn into a very long and snowy winter. But, on December 27th I managed to find one of the wintering Varied Thrushes for #300 and so happily ended a very interesting and busy year."

Brian Elder: "A number of friends have been participating in Listers' Corner but I've never been organized enough to get my numbers together. Last year I did a Canada big year with Phil Cram, Mike Mulligan and Ray Woods – we had a great year and I was sufficiently motivated to get my records up-to-date. Thus, I'd like to submit some numbers, mainly in the life list and year list categories for inclusion in your excellent compilation."

"We had a blog (http://canadafurandfeathers.blogspot.ca/) and you are welcome to use any of the photos in your report. I read on your website that you are now retired ... I hope that you are enjoying it. I've been retired for a few years and am having a great time."

Chris Escott: "No other changes at this time. I still have several years of notes not yet sorted out, so one of these years my numbers will take a leap upwards!" **Editor:** "My brother Wayne will relate to that!"

Alan Fishkin: "Owing to more than a few difficulties I had very few opportunities to go birding in 2012. I did manage to get to see the Citrine Wagtail however."

John Fowles & Kathy LePoer: "We had a super trip to Newfoundland last June. Our favorite birding place was Cape St. Marys where there is a huge colony of gannets, plus guillemots, razorbill, etc. We were about 30 feet away from these birds. I imagine you have been to Newfoundland but if you haven't, it is a very interesting place to go for nature, geology and history - and the nicest people you could meet."

Carlo Giovanella: "Do others count Crested Mynah for Canada and BC? (NOT included in my numbers above)." **Editor:** "Many years ago, when Burke Korol had this job, the ABA removed Crested Myna from its checklist. Thus it became invalid to be counted. Burke asked listers to remove it and most complied. I know I did. It would not surprise me if some have kept it on their personal lists, but they are not supposed to for ABA or CLC comparative listing. And we can only hope they haven't."

Gordon Grieef: "I've just finished re-reading your report and I can't imagine how many hours you put in to compile all those statistics. Here are my changes for 2012 in the order that they appeared in your report." **Editor:** "How many hours? Just ask my wife!"

Theo Hofmann: "The newly compiled numbers refer not necessarily to new sightings this year but to compilation which I was able to do because I feel much better than I have felt for some time. I also included my modest count for Switzerland, which you may not want to include. I left Switzerland over 62 years ago and did not start serious birding until 1980."

"I am very lucky in being able to still do birding. In 2012 I was in Newfoundland-Labrador and birded along the Labrador Coast, I also birded a little in Switzerland, my country of origin, and in Quebec. This year my wife and I expect to go to Alaska and along the Aleutians to Siberian Islands. I really am very fortunate; I will be 89 in four weeks."

"Once again, let me thank you for a great job you are doing and how much time and effort you put into Listers' Corner. I greatly appreciate its continuing availability. I have been with it since the days of Gerry Bennett who was a member of our club and a friend of mine. In 1981 I did a canoe trip in the Yukon

(Blackstone Creek and Peel River to Fort MacPherson) and came across a flock of 6 Siberian Tits. When Gerry asked me what I had been doing in the summer I casually told him. He was excited and told me that I had a record which Norm Chesterfield did not have. My reply was that Norm, however, had a few thousand records I did not have. Anyway Gerry wrote a whole page on my sighting in Birdfinding in Canada." Theo signs off with an appropriate quote: "You don't stop playing because you get old; you get old because you stop playing. Anonymous" **Editor:** "Thanks, I too was one of the first members in 1981."

Steve Knight: "Through Mike Mulligan's Fur and Feathers 500, I just became aware of your excellent and fun looking Canadian Listers' Corner. What a great service you are providing and very, very interesting reports!"

"Since these are life lists, the thresholds were not necessarily crossed in 2012. Bit of a long story, but I switched from Windows to Mac many years ago, after which point I no longer had bird listing software available to me. However, with the advent of eBird, in recent months I became motivated to consolidate my former lists from Windows (which were all pre-2004) and my paper lists since then, entered them all into eBird and lo and behold I had achieved >300 in Alberta and >350 in Canada once I completed the data entry. Now that I am a committed eBirder I expect to be able to continue to maintain and increase these totals, and I am excited about some of my western provincial lists and things like your ATPAT and many of the other VERY interesting categories you note."

"I am amazed by the gentleman, sadly now deceased, over 8000 life and 227 families, I had no idea anyone in the world was even close to that high! I am also highly interested in the various totals that folks have achieved in the various provinces and combo lists. My own immediate goal is 400+ for Canada Life, so that is my next motivation for 2013/2014, but I see that folks pay attention to the 450 and even 500(!) for Canada. I am not retired yet, but I can look forward to working on all of this. My motivation has always been one of communing with nature as well as conservation and listing is a reflection of that for me. Anyhow, in closing I really appreciate your efforts in all of this!" **Editor:** "I love to see such enthusiasm. Welcome to the CLC."

Rudolf Koes: "I am off to The Netherlands on Tuesday."

Burke Korol: "Great job on this latest issue. We had our second son in March, so my free time is pretty limited these days. I'm headed to the Dominican Republic in December so I should add a few then." **Editor:** "Congratulations on the new little birder. And thanks; it is good to have the approbation of a former compiler, who knows the amount of work involved."

Harv Lane: "Glad to be back doing the Listers' Corner thing. Don't know how I got off the Listers' Corner list ... although we moved back to Manitoba and that may have been the start of things. Chris Escott passed your email on to me and I was happy to get back on "your" list. (Currently in Mesa until the middle of April)." **Editor:** "Thanks Chris. Glad to have you back in the CLC Harv. And I much enjoyed our birding outing in Gilbert, AZ last winter. Nice to have finally met you."

John Luce: "Work didn't get in the way of birding this year! I finally made it to the Atlantic Provinces in early fall and had a wonderful trip. Highlights included an outstanding pelagic in the Bay of Fundy with the fine folks from my homeland province (Thanks Jim Wilson). I also made it to both Newfoundland and Labrador (got the last ferry to Port-aux Basques before Sandy shut everything down) for the first time ever. I had planned a marathon trip in spring but got coerced into a two week golfing vacation. They didn't have to twist my arm, as it was in PEI. So I'm happily trudging along with my ATPAT list and hope one day (it's the journey that counts) to enter the hallowed halls of those (for whom I have much admiration and respect) who have reached or are near 3000. Keep up the good work and best wishes for some down time after all that has transpired in your life, you deserve it."

Jo Ann MacKenzie: "I am WAY behind with my record-keeping, so my totals for 2012 will look not much changed. I had a wonderful 3-week trip in Brazil in October, but data entry isn't finished. I hope to get caught up with all that soon, but it will take some time." **Editor:** "I know just how you fee!!"

Paul Mackenzie: "My World list 5453 is seen birds. I have an additional 77 heard only species for a total of 5530. Not sure which total others use, but if doubt just use seen." **Editor:** "CLC uses ABA rules, which allow heard only birds to be counted. The caveat with heard only birds is to beware taped calls. Not to impugn tour leaders generally, but I heard a distressing story once in Costa Rica. I was looking up across a clearing to the edge of the forest at Monteverde and spotted a quetzal. After watching it through the scope for some time, decided it was a stuffed bird sitting on a limb near a cabin. Turned out to be the naturalists' cabin and they told us laughingly of unscrupulous tour leaders, who, if they hadn't seen quetzals in the park, stopped along the road where we had been and showed that one by scope to their clients, who dutifully ticked it off there lifelists. It seems to me doing that with tapes would be even easier. Then there is the situation of the two birders on opposite sides of the bird site playing tapes and both counting the bird. So, extra caution must be exercised for heard only birds. Which I'm sure you've done, and I mention only for the sake of completeness and new listers. And I've always wanted to tell that cautionary listing tale."

Joan & Malcolm McDonald: "2012 turned out to be a year in which we did several twitches for some great rarities. We started off soon after we got back from our trip to Arizona over the New Year with a trip to the west coast in early February to chase two Emperor Geese which were being seen in Washington. Actually there were at least three, but the closest ones were at the town of Sequim (pronounced Squim) just across the water from Victoria. So we flew to Victoria, rented a car and caught the afternoon sailing to Port Angeles, and drove to Sequim in the dark and heavy rain. Fortunately we had a dry morning, and good information, for we were able to locate the birds fairly quickly and reasonably good views if not from up close. Some good shorebird areas along the shores on that coast."

"We had a summer close to home and did not make any foreign trips this year. In September we took our new camper van to Vancouver Island and experienced some of the best weather we've ever seen on the island. Unfortunately, it meant that there were fewer birds around than usual so we just enjoyed the pleasant trip. In early November things got interesting when a Hepatic Tanager was discovered at a feeder in Wadena, Saskatchewan. Turning down the offer of joining a group on an overnight drive, we decided to take it more easily by flying to Regina and driving the last 200 kms next morning. When we got there, we found our friends from Calgary had arrived first, but the bird put on a great show for us by sitting in a tree in the full sun allowing great views."

"No sooner had we got back home than we heard of a Wagtail being seen in Courtenay, Vancouver Island. In a few days they were able to confirm this as a Citrine Wagtail, a first for Canada. So we quickly packed an overnight bag (and some rain gear) and WestJet flew us to Comox, about 10 minutes from where the bird was being seen. We got there in the morning; a TV crew was just finishing interviewing some of the birders, and better still, the bird was in view in several scopes that were set up. It was kind of a difficult bird to see as it was in among long grass and on private land so we were constrained on a rough track. Having seen it we then headed to Victoria where Brown Pelicans were being seen in number up to 20 at a time. This was a bird we had been trying to see for over ten years. It often showed up in ones or twos for a period in the fall, and when we had visited at Christmas time over several years they generally had gone. So we were extremely pleased the following morning to scan the shore and noticed some large brown lumps on the Ogden Point breakwater in Victoria. We quickly headed closer and were rewarded with 14 of the birds, even better; we were able to watch them over bacon & eggs at the harbour cafe. We then were able to head back to Courtenay in better weather and had much closer views of the Wagtail before catching our flight back home."

"2013 has started off in the same way with a Red-flanked Bluetail and Brambling in Vancouver. Our Listers' Corners updates were delayed a week due to a quick dash down to Oregon looking for a Little Bunting which had showed up in early February. This was one we did not see unfortunately."



This Hepatic Tanager was discovered at a feeder in Wadena, Saskatchewan. This photo was provided by Malcolm and Joan McDonald, taken, presumably by one of them, on November 12, 2012.

Peter Mitchell: "I spent last summer in St. Anthony, Nfld., where I had the opportunity to add to my Nfld. list. The biggest thrill for me was seeing a Brown Booby, once on the Quebec side, when taking the ferry to Blanc Sablon, QC, and the other off Fisherman's Point in St. Anthony. What else was notable was the abundance of Blackpoll Warblers along with Common and Hoary Redpolls around St. Anthony. I am looking forward to another summer in St. Anthony and a planned trip in December to Tanzania."

Jerry Pilny: "I have been overseas (AU & NZ) and have likely not added much to my American numbers - maybe next year."

Frank Pinilla: "Jeff Skevington, James Holdsworth, Richard Skevington & I are doing a Big Day in Durham & Carden again this year, sometime in late May. Will be my first Big Day in 5 years, should be a blast!"

Laurie Rockwell: "Oct. 2012: I did not even realize that you had not sent out the lists...too busy birding, what with year 5 of the BC Breeding Bird Atlas, my own surveys and hiking and volunteering at the Vaseux Lake Monitoring Station. I hope that you enjoy your new home, but too bad that a job loss forced the move. I appreciate your personal 'letter' with the lists as it brings you closer to us readers. I cannot imagine how much work goes into the listings and I am sure it would be easier if folk kept their stats up to date."

"The weather has been so warm and dry this summer/fall, even on the first day of October, that there has been no serious migration. In fact, the BIC at the banding station figures that many migrants did not stop and flew over the netting area since no serious weather forced them down. I have done all my hiking for the year and am now looking forward to just birding along Okanagan Lake, with a lot less effort, but will need lot colder weather to force the migrants down here."

Dan Sawatzky: "The winter birding in 2011/2012 was amazing with a late freeze up and a very mild winter. Ryan D and I put on quite a few miles adding birds to our winter lists. In 2012 I did a low key and what turned out to be a half-assed Big Year. Things were going quite well until a field job took me to AB from May 15 to July 7. It is truly unfortunate to have tied with Burke's 1991 total of 268. I blame the Wild Turkeys of Cypress Hills who, after 3 visits, remained uncounted. Working in AB cost me at least 25 species and I think 300 is probably attainable with a little luck. Of course the big story in the province this year was the Hepatic Tanager at Wadena. Crazy bird."

Andrew Slater: "Last year I completed the process of compiling my list onto eBird, and so get the benefit (or otherwise) of their species definitions. In addition my wife and I took a cruise through the Panama Canal, which was an exceedingly interesting and enjoyable trip, and had some impact on my World list. My wife says it was her best holiday ever! Finally two separate Clark's Grebes showed up inside the City of Calgary, continuing the tradition of species apparently expanding northward."

David Stirling: "In the spring of 2012 I was on a cruise around South America from Chile around the Horn to Brazil. It was a good pelagic birding cruise -- lots of shearwaters, petrels and albatross. Then in the Atlantic rain forest of Brazil I hit my milestone 4,000, a White-necked Hawk. In the fall I visited several small islands in the eastern Caribbean and got a few nice endemics. Seeing all these wonderful and crazy bird lists in Listers' Corner has prompted me to submit two of my own from bygone days:

```
Both ends and the middle of the Earth - 1996 295 species (Antarctic, above the Arctic Circle and Equator -- Ecuador)

Both sides of Wallaces Line, Indonesia - 1999 52 species (12 hours, mostly at sea)"
```

and


Mike & Sharon Toochin: "Thanks so much for continuing to do this publication. It is definitely the best out there and the most interesting to read. We both really appreciate time and effort you devote to this."

Dan Tyson: "Keep up the awesome work. It is a daunting task keeping track of my own lists; it is amazing what you do to keep track of everyone else's. Enjoy Arizona; it is a special natural history wonderland." **Editor:** "Thanks for the positive feedback, Mike, Sharon & Dan."

Ray Woods: "Finally, after many years, I've got around to entering some data to your Listers' Corner. Three friends and I did a Canada Big Year in 2012 which has been the catalyst for my finally joining! Actually, you and I once met, Larry. I was birding with my son (Rob Woods) in Nova Scotia and we bumped into you one day. You joined us for a coastline walk north of Halifax if memory serves me correctly." **Editor:** "When and where? It rings a vague bell, but nothing comes to mind. Sorry that I cannot recall this. (I don't think this was the case this time, but I do have a brother Wayne who is a birder, and often confusion arises from this fact. More CLCers know Wayne than me.)"

John Zoch: "... you're still doing an incredible job with the listing. I'm sure Gerry Bennett, and other early subscribers, are still looking on with appreciation of all your efforts. I know I am. I've bought new software and am in the process of entering data all over again. This time will include backups to multiple locations at home and in the cloud." **Editor:** "Thanks for the kind words."

In Memoriam



PRINGLE, Gordon James


September 7, 1944 - February 3, 2013

While I have never met most of the CLC members, Gordon was an exception. I met Gordon in 1984, when I first came to Ottawa, and he quickly became my best friend. Gordon's muscular dystrophy had progressed by then to where he

needed a driver and since I had no car, we embarked on a mutually beneficial

birding relationship. Gordon introduced me to birding and birders in Ottawa. We had many memorable adventures, even trying a Big Day once or twice. Despite obvious limitations on where he was able to go, Gordon was able to get 291 species in the Ottawa Checklist Area and count 413 species on his ABA Wheelchair Lifelist. Remarkable when you think how many species require a hike off the beaten path.

Gordon was remarkable in many other ways. He worked for many years with the mineralogy section of the Geological Survey of Canada and even had a mineral named after him, Pringlite. His last project there involved the creation of software to identify minerals from thin sections.



He worked very hard to bring the Ottawa birding community together. For many years he chaired bird committees and provided solid leadership and positive guidance. And he always had projects. One of the largest was the collection, organization, preservation and dissemination on the Ottawa Field-Naturalists' Club's website of all the rare bird reports, photos, committee minutes and relevant information available, back to the first records. This project could be used as a model by other rare bird committees, but they will need someone like Gordon to drive it.

He and his equally exceptional wife, Judy, were always helping other people. They gave their time freely to church, charities, community and especially friends and family. They raised two wonderful daughters, both

married with children of their own now. So Gordon and Judy's home, in more recent years, was often blessed with the presence of grandchildren.

Gordon was one of the most sound and well-rounded people I have ever met. He could talk at length on any subject, and we often did over a rum or two. The world has lost a great man.



Northern Parula (one of Gordon's favourite birds) (courtesy Brian Elder and the Fur and Feather Team)

If you wish to read the Ottawa Citizen Obituary, follow the link below: http://www.legacy.com/obituaries/ottawacitizen/obituary.aspx?pid=162913554#fbLoggedOut.